Working Together for Student Success

Indiana K-12 State Tuition Support Annual Report

Prepared by the Indiana Department of Education Office of School Finance
August 2018

FY2014 to FY2018

INDIANA K-12 STATE TUITION SUPPORT

School funding follows a statutory formula created and revised by the Indiana General Assembly as part of the biennium budget process, located at Indiana Code 20-43. The purpose of this report is to provide an overview of the State Tuition Support formula from FY2014-2018. It is important to keep in mind that when the Indiana General Assembly appropriates funds for State Tuition Support, the appropriation supports three different programs: 1) State Tuition Support; 2) Choice Scholarship program; and 3) the Mitch Daniels Early Graduation Scholarship program. The school funding formula only applies to State Tuition Support while the other two programs operate under different parameters. References throughout this report to school funding, State Tuition Support and school formula apply to the same.

Recent History

The school funding formula was originally designed on a calendar year basis and transitioned to a fiscal year basis during the 2012-13 school year and then operated solely a fiscal year basis beginning with the 2013-2014 school year. The state fiscal year runs from July 1 to June 30. Prior to calendar year 2009, State Tuition Support for every school corporation was divided into a state portion and a local portion, with the local portion being funded by property taxes and the state portion being funded by the state general fund. School corporations that had a higher assessed value raised the majority of tuition support funds through property tax dollars with less financial support from the state while school corporations with a lower assessed value received greater financial support funding from the state and less funds raised through local property taxes. However, school corporations can still raise general fund operating funds through a referendum process. In fiscal years 2009 and 2010, federal ARRA Stimulus funding supplemented State Tuition Support.

Special education preschool was included in the school formula beginning in calendar year 2009. Prior to 2009, special education preschool was funded by a mixture of a state appropriation and local property taxes. The full day kindergarten grant was included as part of the school funding formula rather than as a separate appropriation beginning in fiscal year 2014 and later rolled into the Basic Grant.

Turnaround school payments were based on the applicable public school corporations State Tuition Support grant amounts beginning in fiscal year 2013. School choice scholarships and Mitch Daniels Early Graduation Scholarships were not part of the State Tuition Support formula but were paid from the tuition support appropriation beginning in fiscal year 2012. Calculations for tuition for adult charter schools were removed from the State Tuition Support formula in fiscal year 2014 and given a separate appropriation.

State Tuition Support State Tuition Support funding was required to fit within the calendar year caps when the school formula was on a calendar year basis, as well as within the fiscal year appropriation. State law requires the Department of Education (Department) to distribute State Tuition Support funds in a schedule that provides at least twelve payments with one payment made at least every 40 days. (I.C. 20-43-2-1) The payment schedule was set by the State Budget Agency and the Governor's office. Beginning in fiscal year 2014, legislation allowed up to \$25 million to be transferred to tuition support from the state tuition reserve account if tuition support exceeded the appropriation and the amount of choice scholarship distributions exceeded the amount estimated for choice scholarship distributions during the legislative session. (I.C. 20-43-2-7.5)

The State Tuition Support formula has been based for many years on a foundation amount for every student. There have been several types of transition, or smoothing, methods used in the school formula. In fiscal year 2017 and fiscal year 2018, all school corporations received the foundation amount for each student as part of the Basic Tuition Support Grant. Virtual charter schools received 90% of the foundation amount.

INDIANA K-12 STATE TUITION SUPPORT FUNDING

Since 2003, a variety of grants have been part of the school formula: an Honors Diploma Grant, a Career and Technical Grant, a Special Education Grant, a Complexity Index Grant, an At-Risk Index Grant, a Growing Enrollment Grant, a Remediation Grant, a Primetime Grant, a Restoration Grant, a Small Schools Grant, and a Kindergarten Grant.

Continuing through fiscal year 2018, there were six types of schools funded through the tuition support formula: traditional public schools, charter schools, virtual charter schools, turnaround schools, innovation network schools, and innovation network charter schools, the students attending turnaround schools, innovation network schools, and innovation network charter schools were included in the funding formula as part of the calculations of the original traditional public school corporation. Funding for the turnaround school students was then withheld and transferred to the turnaround schools by the Department of Education. Funding for the innovation network schools and the innovation network charter schools was distributed by the traditional public school corporation to which they belonged per their agreement. For purposes of this report, the funding for turnaround schools, innovation network schools, and innovation network charter schools was not reported separately but included in the funding of the original public school corporation unless the calculations for the school were performed separately as part of the school funding formula.

Average Daily Membership (ADM)

The school funding formula used **Average Daily Membership (ADM)** for the student counts. The Average Daily Membership was a count of students enrolled and expected to be in attendance for Kindergarten through Grade 12 in Indiana public school corporations and all charter schools on a particular day. For public school corporations that did not offer a full-day kindergarten students were counted as one-half (1/2) for membership. For public school corporations that offered a full-day kindergarten program, kindergarten students counted as one (1) for membership. The change in the manner in which full-day kindergarten students were counted in the ADM began with the fiscal year 2016 school funding formula and continued through the fiscal year 2018 formula. Enrollment differed from ADM for fiscal years 2014 to 2018 in that enrollment counted all students as 1 while ADM dual enrollment was on a full time equivalent basis. The Department pulls Pupil Enrollment from the Real Time data collection while ADM is collected through the Membership data collection.

A single student count, taken in the fall, was used for the school formula prior to fiscal year 2014. Beginning in fiscal year 2013, two student counts were taken: one in the fall and one in the spring. Although the February 2013 count was not used for funding purposes, it was a required count. Additionally, beginning with fiscal year 2018 only the September count was used for funding Basic and Complexity Grants. Both count dates annually required approval of the State Board of Education.

The ADM was the sum of the following:

• Resident Enrollment

• Resident enrollment for a school corporation included those students with legal settlement in, and who enrolled and attended school in the school corporation. For a charter school, resident enrollment included Indiana students who enrolled and attended an individual charter school, regardless of legal settlement. Foreign exchange students, who resided in, and attended the school corporation were also considered for resident enrollment.

• Transfers Out

- Transfers out for a school corporation were resident students who, for various reasons, were transferred out to another school corporation or out of State. This term did not apply to charter schools. Reasons include:
 - An agreement between the corporation of legal settlement and the servicing corporation;
 - A "better accommodation" student transfer agreement under I.C. 20-26-11-5 between the corporation of legal settlement and the student's parent(s);
 - A "better accommodation" order by the State Board of Education;

The student was served by a public or private school under a contract for residential or alternative services through the State Superintendent of Public Instruction.

Cash transfers

• Cash transfers for a school corporation included students with legal settlement in another school corporation who enrolled and attended school another school corporation based on an agreement between the parent(s) and the school corporation the student attended. Cash transfers may or may not have included students whose parent(s) paid tuition to the school corporation the student attended. This term did not apply to charter schools.

• State Obligations

- State obligations for a school corporation included any student placed into the school corporation as a result of State action and included:
 - State placement into an institution located within the corporation that is operated by the Division of Disability, Aging, and Rehabilitative Services, or the Division of Mental Health.
 - State placement by either of the above agencies into an institution, public or private facility, a home, group home, or alternative family setting within the school corporation.
 - Student who enrolled and attended the school corporation and who were children of State employees living on State property.
- State obligations for a charter school included students who enrolled and attended the charter school and who were children of State employees living on State property.

• Placements In

• For a school corporation, this included a student who enrolled and attended the school corporation as a result of placement by Indiana county welfare, Indiana courts, Indiana licensed child-placing agencies, or by a parent or guardian in a State licensed private or public health care facility, child care facility, or foster home located in the school corporation. This placement into the school corporation was for non-educational reasons. This term did not apply to charter schools.

• Dual Enrollment

• For a school corporation or charter school, this included any student who enrolled in a public school and a nonpublic or home school, who had legal settlement in the school corporation and who received instructional services from the school corporation. These students were counted on a full-time equivalency basis, based on the number of periods served in the day by the public school and must have received 180 days of instruction.

For funding purposes, the ADM count was taken two times a year. The first count date was the second Friday after Labor Day, as established by the State Board of Education and reflected in the Board's rule, which can be found in 511 IAC 1-3-1. This was referred to as the "fall" count and provided Basic Tuition Support and Complexity Grant funding for July through December. A second ADM count was taken on a date established by the State Board of Education for some time in February. This was referred to as the "spring" count and provided Basic Tuition Support and Complexity Grant funding for January through July. Indiana code 20-43-1-23 defined a charter school as a school corporation.

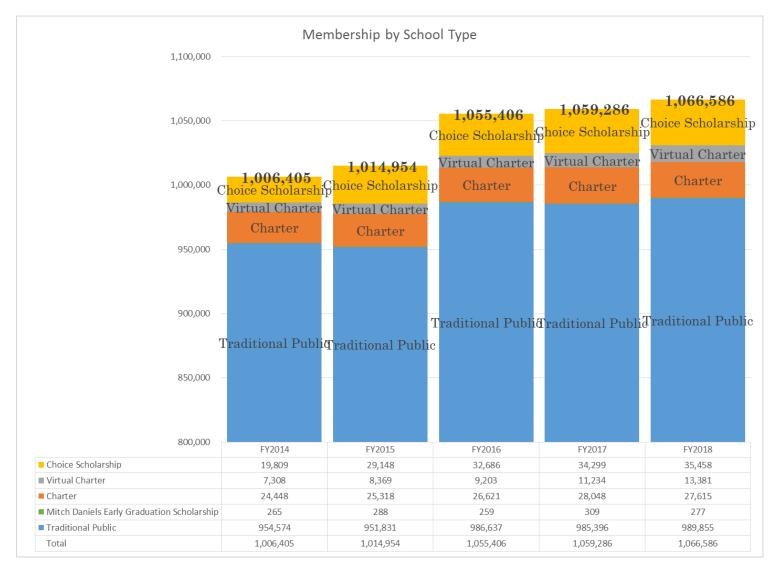
Beginning with the FY2018 formula and continuing on with the fiscal year 2019 formula, the September count of students is the only count used to determine Basic and Complexity Grant funding for the fiscal year. School corporations and charter schools are still required to submit a February count of ADM for information only.

State Tuition Support amounts varied by school corporation based on student counts. The State Tuition Support formula was set by law but the grant amounts distributed to a school corporations varied based on that school's data and the grant parameters. Current data was often collected the same year of the tuition support distribution. Estimated data was used when necessary until actual data was available. As actual data became available, the Department adjusted the five grants so that the amount the school corporation received was the same amount that would have been received if the actual data had been available immediately. This reconciliation process occurred periodically throughout the school year as new current year student data was collected. Prior to fiscal year 2018, the Department recalculated and reconciled basic and complexity grant funding in November and April, special education funding in February, and Career and Technical Education and Honors grant funding in December. Beginning in fiscal year 2018, the Department reconciled Basic and Complexity Grant funding in November only. The statewide distribution of funds were required to fit within the tuition support appropriation.

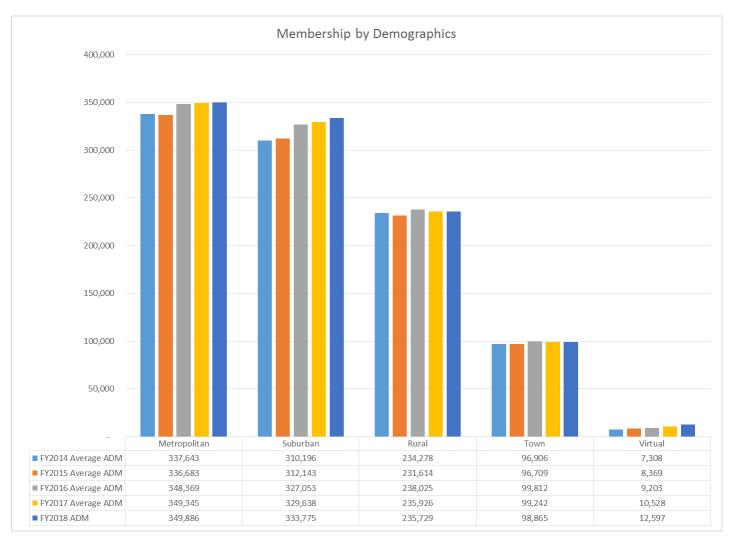
Table 1 below show statewide membership counts for fiscal year 2014-fiscal year 2018.

Table 1: Average Daily Membership (ADM) and Scholarship Totals							
	FY2014	FY2015	FY2016	FY2017	FY2018		
School Corporation Fall ADM	989,696.28	988,647.02	1,024,916.24	1,027,134.65	1,030,851.32		
School Corporation Spring ADM	982,965.11	982,388.84	1,020,006.00	1,022,221.38	1,022,310.88		
Choice Scholarships	19,809.00	29,148.00	32,686.00	34,299.00	35,458.00		
Mitch Daniels Early Graduation Scholarship	265.00	288.00	259.00	309.00	277.00		

The following chart shows the average of the fall and spring ADM and the scholarship counts.



The following chart shows the average of the fall and spring ADM by Metropolitan, Suburban, Rural, Town, and Virtual Charter, as traditionally defined by the Department.



Appendix A provides a breakdown of the statewide totals for membership by school corporation from fiscal years 2014 through 2018.

State Tuition Support Grants

In fiscal years 2014 and 2015, the State Tuition Support formula was comprised of six grants. Beginning with fiscal year 2016, the full day kindergarten grant was removed when the student count for kindergarteners was moved from ½ to 1 ADM, which resulted in five grants. All State Tuition Support grants were deposited in the school corporations' general fund.

The fiscal year appropriations for State Tuition Support are shown in Table 2 below:

Table 2: State Tuition Support Appropriations						
FY2014	FY2015	FY2016	FY2017	FY2018		
\$6,622,800,000	\$6,691,600,000	\$6,820,300,000	\$6,980,500,000	\$7,041,000,000		

Appendix B provides a breakdown of the State Tuition Support totals by school corporation from FY2014 through FY2018.

1. Basic Grant. The Basic Grant for fiscal year 2014 to fiscal year 2017 was comprised of a base amount per student, which consisted of the foundation amount plus a transition to foundation amount. The base amount per student was multiplied by the number of students to calculate the Basic Grant, based on the fall and spring ADM counts. In fiscal year 2018, only the September count was used to calculate the Basic Grant. Virtual charter schools received 90% of the foundation amount per student without a transition to foundation as part of the calculation. Charter schools were funded identically to traditional public schools with the exception of new charter schools. New charter schools were funded at the foundation amount per student beginning fiscal year 2016. The fiscal year 2017 Basic Grant was the same for all school corporations and was set at the foundation amount with the exception of virtual charter schools who received 90% of the foundation amount. Table 3 below shows the foundation amount for fiscal years 2014 to 2018.

Table 3: Foundation Amounts					
FY2014	FY2015	FY2016	FY2017	FY2018	
\$4,569	\$4,587	\$4,967	\$5,088	\$5,273	

Table 4 shows the amounts distributed for the Basic Grant for fiscal years 2014 to 2018.

Table 4: Basic Grant Totals				
FY2014	FY2015	FY2016	FY2017	FY2018
\$4,560,189,077	\$4,555,903,176	\$5,074,826,228	\$5,207,854,356	\$5,428,623,210

Through FY2017, the Department reconciled the Basic Grant in November for the fall count and in April for the spring count. Beginning with FY2018, the reconciliation process occurs in November only. Specific data collection requirements for membership counts were provided in the DOE-ME Membership Report layout.

- 2. <u>Complexity Grant.</u> The Complexity Grant utilizes demographic factors to provide additional funding based on the school corporation's percentage of students who met certain criteria as described for fiscal years 2014 2017. In fiscal year 2014, additional funding was based on the school corporation percentages of students who qualified for a free or reduced lunch in fiscal year 2013, with an additional augmentation for those school corporations with a percentage of at least 33%. In fiscal year 2015, complexity funding was based on the percentage of students eligible for free textbooks in fiscal year 2014, with an additional augmentation for those school corporations with a percentage of at least 25%. The complexity index for fiscal years 2016 and 2017 used the sum of the following data:
 - a. The percentage of students who qualified for Supplemental Nutrition Assistance Program (SNAP), Temporary Assistance for Needy Families (TANF), or who received foster care services in fiscal year 2015; plus
 - b. A transitional percentage based on the fiscal year 2015 year complexity index; plus
 - c. An augmentation for traditional public school corporations whose complexity percentage decreased by more than one tenth from the previous year and whose fiscal year 2015 percentage of English Language Learners was at least 25%.

The calculation results were multiplied by \$3,489 to determine the fiscal year 2016 complexity grant and by \$3,539 to determine the fiscal year 2017 complexity grant. Table 5 shows the amounts distributed for the Complexity Grant for fiscal years 2014 to 2017.

Beginning in fiscal year 2018, 2(a) referenced above used the percentage of students who qualified for Supplemental Nutrition Assistance Program (SNAP), Temporary Assistance for Needy Families (TANF), or who received foster care services in fiscal year 2017 as part of the calculation and the multiplier continued at \$3,539 and will remain so through fiscal year 2019.

Table 5: Complexity Grant Totals					
FY2014	FY2015	FY2016	FY2017	FY2018	
\$1,144,499,350	\$1,151,408,366	\$891,554,291	\$887,063,363	\$768,522,710	

As previously stated, the complexity grant reconciliation occurred at the same time as the reconciliation of the basic grant.

3. Honors Diploma Grant. The Honors Diploma Grant was based on the number of students in the previous school year who received an Academic Honors diploma or a Core 40 diploma with Technical Honors. In fiscal years 2014 and 2015, the Honors Grant provided \$1,000 per honors diploma. For fiscal years 2016 and 2017, the grant provided \$1,400 for each student who, in the previous school year, received an Academic Honors diploma or a Core 40 diploma with Technical Honors and who also qualified for Supplemental Nutrition Assistance Program (SNAP), Temporary Assistance for Needy Families (TANF), or who received foster care services. The fiscal year 2017 Honors Grant also provided \$1,000 for students who received an honors diploma and did not qualify for SNAP, TANF, or receive foster care services. Indiana Code 20-43-10-2 limited use of Honors Diploma Award monies for: (1) staff training, program development, equipment and supply expenditures or other expenses related to the school's honors diploma program; or (2) programs for high ability students.

In fiscal year 2018, the grants referenced above increased to \$1,500 for each student who, in in the previous school year, received an academic honors diploma or a Core 40 diploma with Technical Honors and who also qualified for Supplemental Nutrition Assistance Program (SNAP), Temporary Assistance for Needy Families (TANF), or who

received foster care services. Funding for fiscal year 2018 also includes an Honors Grant of \$1,100 for students who received an honors diploma and did not receive SNAP, TANF, or Foster Care Services.

Table 6 shows the amounts distributed for the Honors Grant for fiscal years 2014 to 2018.

Table 6: Honors Grant Totals				
FY2014	FY2015	FY2016	FY2017	FY2018
\$22,033,000	\$23,227,000	\$24,234,800	\$24,711,200	\$28,673,200

The Department reconciles the Honors grant in December based on students who graduated with a Core 40 with Technical Honors or Academic Honors diploma in the prior school year. Specific data collection requirements were found in the DOE-GR Graduate Report layout.

- 4. Special Education Grant. The Special Education Grant was based on the number of special education students being served on December 1. The special education data collection was used to gather information on students receiving special education services on December 1 for the first required collection window and in April for the second required collection window for the school year. Although the second count was required, the Department did not use the count for funding purposes but provides a count summary to the State Budget Committee by law. Schools reported the information on students with an Individualized Education Program (IEP) or Individual Service Plan (ISP) for a non-public school student. In fiscal years 2014 and 2015, the Special Education Grant provided:
 - \$8,350 for students in programs for severe disabilities
 - \$2,265 for students in programs for mild and moderate disabilities
 - \$533 for students in programs for communication disorders or in homebound programs
 - \$2,750 for students in special education preschool programs

The Department reconciles the Special Education Grant in February based on the number of students and type of exceptionality reported in December. The reconciliation schedule, set by law, adjusted the February payment for any underpayment of special education funds. For an overpayment of special education funds, the Department adjusted the

February through May special education grant payments. Specific data collection requirements were found in the DOE-SE Special Education and DOE-HB Homebound layouts.

In fiscal years 2016 and 2017, the Special Education Grant provided:

- \$8,800 for students in programs for severe disabilities
- \$2,300 for students in programs for mild and moderate disabilities
- \$500 for students in programs for communication disorders or in homebound programs
- \$2,750 for students in special education preschool programs

In fiscal year 2018, funding for a student with severe disabilities increased to \$8,976 and in fiscal year 2019, the amount increases to \$9,156 per student.

Table 7 shows the amounts distributed for the Special Education Grant for fiscal years 2014 to 2018.

Table 7: Special Education Grant Totals					
FY2014	FY2015	FY2016	FY2017	FY2018	
\$516,903,719	\$523,795,979	\$544,217,100	\$550,956,483	\$566,487,796	

5. <u>Career and Technical Education Grant.</u> The Career and Technical Education Grant provided additional funding for career and technical courses. Grant amounts were based on the number of students, number of credit hours, and the rating given to the courses. The ratings consisted of high/moderate/low need and high/moderate/low wage. For fiscal years 2014 and 2015, the grant amount was also based on number of students in other vocational programs and the number of students participating in a career and technical program in which students from multiple schools were served at a common location. In fiscal years 2016, and 2017, the "other vocational programs" category of funding was divided into three categories: the number of students enrolled in an introductory career and technical course, the number of students enrolled in a foundational career and technical course, and the number of students enrolled in: an apprenticeship, a cooperative education program, or a work-based learning course.

In fiscal years 2014 and 2015, the Career and Technical Education Grant provided:

• \$450 for students enrolled in programs determined to be more than moderate labor market need and more than moderate wage

- \$375 for students enrolled in programs determined to be more than moderate labor market need and moderate wage or for students enrolled in programs determined to be moderate labor market need and more than moderate wage
- \$300 for students enrolled in programs determined to be more than more than moderate labor market need and
 less than moderate wage or for students enrolled in programs determined to be moderate labor market need and
 moderate wage or for students enrolled in programs determined to be less than moderate labor market need and
 more than moderate wage
- \$225 for students enrolled in programs determined to be moderate labor market need and less than moderate
 wage or for students enrolled in programs determined to be less than moderate labor market need and moderate
 wage
- \$150 for students participating in a program in which students from multiple schools were served at a common location
- \$250 for students enrolled in all other career and technical programs

In fiscal year 2016, and continuing for fiscal years 2017 and 2018, the Career and Technical Education Grant provided:

- \$500 for students enrolled in programs determined to be more than moderate labor market need and more than moderate wage
- \$450 for students enrolled in programs determined to be more than moderate labor market need and moderate wage or for students enrolled in programs determined to be moderate labor market need and more than moderate wage
- \$300 for students enrolled in programs determined to be more than moderate labor market need and less than
 moderate wage or for students enrolled in programs determined to be moderate labor market need and moderate
 wage or for students enrolled in programs determined to be less than moderate labor market need and more than
 moderate wage
- \$225 for students enrolled in programs determined to be moderate labor market need and less than moderate
 wage or for students enrolled in programs determined to be less than moderate labor market need and moderate
 wage
- \$150 for students enrolled in programs determined to be less than moderate labor market need and less than moderate wage

- \$150 for students participating in a program in which students from multiple schools were served at a common location
- \$300 for students enrolled in an introductory career and technical course
- \$150 for students enrolled in a foundational career and technical course
- \$300 for students participating in an apprenticeship, cooperative education program or work based learning

The Department reconciled the Career and Technical Education Grant in November for any over or underpayment of funds. Information concerning the collection of career and technical education data was based on guidance provided by staff in the Department of Workforce Development and the Department's Division of College and Career Readiness.

Table 8 shows the amounts distributed for the Career and Technical Education Grant for fiscal years 2014 to 2018.

Table 8: Career and Technical Education Grant Totals					
FY2014	FY2015	FY2016	FY2017	FY2018	
\$98,579,175	\$97,091,350	\$105,821,750	\$109,641,000	\$113,863,650	

6. Full Day Kindergarten (FDK) Grant. In fiscal year 2009, the appropriation for FDK increased to \$58,500,000. In fiscal year 2012, the appropriation was increased to \$81,900,000 and up to \$1,234.48 per student (in addition to other grants received for the student as part of State Tuition Support) and a jump to \$2,400 per student in FY2013. Table 9 below shows the historical amounts per student for the FDK Grant.

Table 9: Full Day Kindergarten Grant Totals					
FY2014	FY2015	FY2016	FY2017	FY2018	
\$196,482,600	\$193,933,035	Part of Tuition Support	Part of Tuition Support	Part of Tuition Support	

The Full Day Kindergarten Grant (fiscal years 2014 and 2015 only) was based on the number of full day kindergarten students. In fiscal years 2014 and 2015, all kindergarten students, whether full day or half day, counted as one half of a student for the Basic Grant and Complexity Grant. In fiscal year 2014, the grant amount per student was \$2,448, while in fiscal year 2015, the grant amount was \$2,472. In fiscal year 2016, the grant was removed and full day kindergarten students were counted as one student. Students not participating in a full day kindergarten program were counted as

one-half (1/2) for both the Basic and Complexity Grants. Since the Basic and Complexity Grants were based on the number of students, the change in the method of counting full day kindergarten students caused an increase in those grant amounts beginning with fiscal year 2016.

Table 10 shows the amounts distributed for the Full Day Kindergarten Grant for fiscal years 2014 to 2018.

Table 10: Full Day Kindergarten Amounts						
FY2014 FY2015 FY2016			FY2017	FY2018		
\$2,448	\$2,472	Part of Tuition Support	Part of Tuition Support	Part of Tuition Support		

<u>State Tuition Support.</u> State Tuition Support was the sum of all of the grants: the Basic Grant, the Complexity Grant, the Honors Diploma Grant, the Career and Technical Education Grant, and the Special Education Grant. State Tuition Support was not a predetermined amount, but varied by a school corporation's formula results based on actual data counts.

An accredited nonpublic alternative school that entered into a contract with a school corporation to provide alternative education services for students who had:

- a. dropped out of high school;
- b. been expelled; or
- c. been sent to the nonpublic alternative school due to the students' lack of success in the public school environment

receives the higher of the State Tuition Support per student received by the school corporation where the student legally resides or the school corporation in which the student was enrolled.

Lastly, a discussion regarding State Tuition Support funding would not be complete without mentioning "other adjustments." Other adjustments are monthly adjustments made to the gross State Tuition Support payment to a school corporation or charter school that increases or decreases the payment. An "other adjustment" is specific to a school corporation or charter school based on the type of adjustment. It is important to note that not every school corporation has an adjusted payment. General adjustment types include:

d. Repayment of common school or veteran loans;

- e. Medicaid recovery;
- f. Adjustments to correct incorrect data; or
- g. Other statutorily or contractually required adjustments.

Tuition Support Adjustments

Under Indiana law, the maximum amount of Tuition Support that can be paid during a state fiscal year to recipients is the amount appropriated by the State Legislature for that given fiscal year. See Indiana Code 20- 43-2-2. Included in the appropriation for Tuition Support is formula funding for public and charter schools, the Mitch Daniels Early Graduation Scholarship program, and Choice Scholarships. The Department is required to distribute funding to recipients so long as the total amount distributed does not exceed the maximum amount appropriated by the State Legislature.

If the total Tuition Support amount that is appropriated exceeds the amounts generated by the formulas in statute to recipients in a particular fiscal year, the Department is required to revert the excess funds to the state general fund. See Indiana Code 20-43-2-1. If, however, the total amount of Tuition Support to be distributed in a particular fiscal year generated by the formulas exceeds the amount appropriated by the legislature for Tuition Support, the law requires the Department to proportionately reduce the total amount to be distributed to recipients during the remaining months of the state fiscal year so that the total reductions equal the amount of the excess. See Indiana Code 20-43-2-3.

The proportionately reduced amount is determined by a formula found in Indiana Code 20-43-2-4 as illustrated below.

Amount of Tuition Support that exceeds the annual appropriation x Projected Tuition Support for a recipient Projected Tuition Support for all recipients

In fiscal year 2018, the calculation of Tuition Support distributions exceeded the amount appropriated for distribution. As a result, during the 2018 session of the Indiana General Assembly, I.C. 20-43-2-2 was amended to address the funding deficiency for Tuition Support. The State Budget Director determined to transfer money from the State Tuition Reserve Account to the State Tuition Support fund to cover the deficiency in appropriation. The law allows a transfer of up to the lesser of the amount needed to restore Tuition Support or \$25m in fiscal year 2018 and up to \$75m in fiscal year 2019. In fiscal year 2018, approximately \$18.3m was transferred to fully fund

distribution needs and all school corporations, charter schools and eligible Choice schools received full funding for Tuition Support, Choice Scholarships and the Mitch Daniels Early Graduation Scholarship Program.

The total funding as well as the funding per student for the Basic Grant and the Complexity Grant is shown in Tables 11 through 20 below:

Table 11: FY2014 Basic Grant and Complexity Grant by School Type						
	No. of					
	Corps FY2014 Basic Grant FY2014 Complexity Grant					
Traditional Public	289	\$4,412,176,091	\$1,094,219,304			
Charter	67	\$117,960,731	\$44,226,142			
Virtual Charter	4	\$30,052,255	\$6,053,904			
Total	360	\$4,560,189,077	\$1,144,499,350			

Table 12: FY20	Table 12: FY2014 Basic Grant and Complexity Grant per ADM by School Type				
		FY2014 Basic	FY2014	FY2014	
	No. of	Grant per Avg	Complexity Grant	Basic Plus	
	Corps	ADM	per Avg ADM	Complexity	
Traditional Public	289	\$4,622	\$1,146	\$5,768	
Charter	73	\$4,825	\$1,809	\$6,634	
Virtual Charter	3	\$4,112	\$828	\$4,940	
Total	365	\$4,623	\$1,160	\$5,784	

Table 13: FY2015 Basic Grant and Complexity Grant by School Type					
	No. of	FY2015 Basic	FY2015 Complexity		
	\mathbf{Corps}	Grant	Grant		
Traditional Public	289	\$4,400,793,483	\$1,097,237,777		
Charter	71	\$120,558,917	\$46,389,098		
Virtual Charter	4	\$34,550,776	\$7,781,491		
Total	364	\$4,555,903,176	\$1,151,408,366		

Table 14: FY2015 Basic Grant and Complexity Grant per Average ADM by School Type					
		FY2015 Basic	FY2015	FY2015	
	No. of	Grant per Avg	Complexity Grant	Basic Plus	
	Corps	ADM	per Avg ADM	Complexity	
Traditional Public	289	\$4,624	\$1,153	\$5,776	
Charter	73	\$4,762	\$1,832	\$6,594	
Virtual Charter	3	\$4,128	\$930	\$5,058	
Total	365	\$4,623	\$1,168	\$5,791	

Table 15: FY20	016 Basic	Grant and Complexity	Grant by School Type
	No. of	FY2016 Basic	FY2016 Complexity
	\mathbf{Corps}	Grant	Grant
Traditional Public	289	\$4,901,192,668	\$845,754,470
Charter	73	\$132,493,389	\$37,817,384
Virtual Charter	3	\$41,140,171	\$7,982,437
Total	365	\$5,074,826,228	\$891,554,291

Table 16: FY2016 Basic Grant and Complexity Grant per Average ADM by School Type					
		FY2016 Basic	FY2016	FY2016	
	No. of	Grant per Avg	Complexity Grant	Basic Plus	
	\mathbf{Corps}	ADM	per Avg ADM	Complexity	
Traditional Public	289	\$4,968	\$857	\$5,825	
Charter	73	\$4,977	\$1,421	\$6,398	
Virtual Charter	3	\$4,470	\$867	\$5,338	
Total	365	\$4,963	\$872	\$5,835	

Table 17: FY2017 Basic Grant and Complexity Grant by School Type					
	No. of	FY2017 Basic	FY2017 Complexity		
	Corps	Grant	Grant		
Traditional Public	289	\$5,013,693,061	\$834,547,403		
Charter	78	\$142,718,561	\$41,620,829		
Virtual Charter	4	\$51,442,734	\$10,895,131		
Total	371	\$5,207,854,356	\$887,063,363		

Table 18: FY2017 H	Table 18: FY2017 Basic Grant and Complexity Grant per Average ADM by School Type					
		FY2017 Basic	FY2017	FY2017 Basic		
	No. of	Grant per Avg	Complexity Grant	Plus		
	Corps	ADM	per Avg ADM	Complexity		
Traditional Public	289	\$5,088	\$847	\$5,935		
Charter	78	\$5,088	\$1,484	\$6,572		
Virtual Charter	4	\$4,579	\$970	\$5,549		
Total	371	\$5,082	\$866	\$5,948		

Table 19: FY2018 Basic Grant and Complexity Grant by School Type					
	No. of	FY2018 Basic	FY2018 Complexity		
	Corps	Grant	Grant		
Traditional Public	289	\$5,219,507,102	\$719,353,474		
Charter	73	\$145,613,896	\$38,716,577		
Virtual Charter	6	\$63,502,212	\$10,452,659		
Total	368	\$5,428,623,210	\$768,522,710		

Table 20: FY20	018 Basic	Grant and Complexity	Grant per ADM by So	chool Type
			FY2018	FY2018 Basic
	No. of	FY2018 Basic	Complexity Grant	Plus
	\mathbf{Corps}	Grant per ADM	per ADM	Complexity
Traditional Public	289	\$5,273	\$727	\$6,000
Charter	73	\$5,273	\$1,402	\$6,675
Virtual Charter	6	\$4,746	\$781	\$5,527
Total	368	\$5,266	\$746	\$6,012

Statewide, the breakdown of State Tuition Support is shown by grant/scholarship amount and percentage in Tables 21 and 22

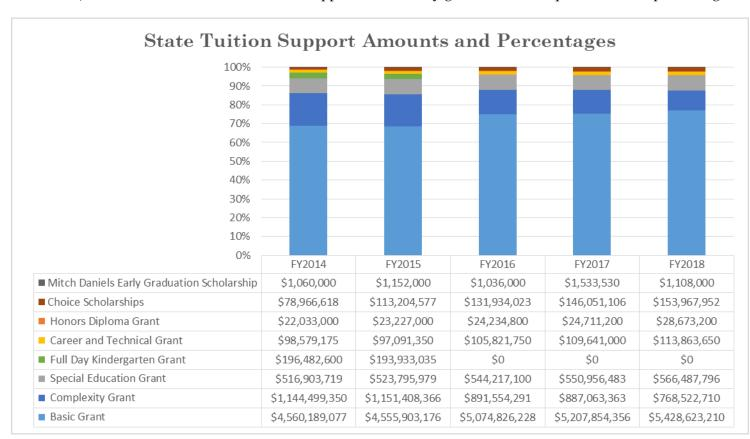


	Table 21: State Tuition Support Totals						
	FY2014	FY2015	FY2016	FY2017	FY2018		
Basic Grant	\$4,560,189,077	\$4,555,903,176	\$5,074,826,228	\$5,207,854,356	\$5,428,623,210		
Honors Diploma Grant	\$22,033,000	\$23,227,000	\$24,234,800	\$24,711,200	\$28,673,200		
Special Education Grant	\$516,903,719	\$523,795,979	\$544,217,100	\$550,956,483	\$566,487,796		
Career and Technical Grant	\$98,579,175	\$97,091,350	\$105,821,750	\$109,641,000	\$113,863,650		
Complexity Grant	\$1,144,499,350	\$1,151,408,366	\$891,554,291	\$887,063,363	\$768,522,710		
Full Day Kindergarten Grant	\$196,482,600	\$193,933,035	\$0	\$0	\$0		
Subtotal: State Tuition Support	\$6,538,686,921	\$6,545,358,906	\$6,640,654,169	\$6,780,226,402	\$6,906,170,566		
Choice Scholarships	\$78,966,618	\$113,204,577	\$131,934,023	\$146,051,106	\$153,967,952		
Mitch Daniels Early Graduation Scholarship	\$1,060,000	\$1,152,000	\$1,036,000	\$1,533,530	\$1,108,000		
Grand Total	\$6,618,713,540	\$6,659,715,483	\$6,773,624,192	\$6,927,811,038	\$7,061,246,518		

Table 22: State Tuition Support Percentages					
	FY2014	FY2015	FY2016	FY2017	FY2018
Basic Grant	68.90%	68.41%	74.92%	75.17%	76.88%
Honors Diploma Grant	0.33%	0.35%	0.36%	0.36%	0.41%
Special Education Grant	7.81%	7.87%	8.03%	7.95%	8.02%
Career and Technical Grant	1.49%	1.46%	1.56%	1.58%	1.61%
Complexity Grant	17.29%	17.29%	13.16%	12.80%	10.88%
Full Day Kindergarten Grant	2.97%	2.91%	0.00%	0.00%	0.00%
Choice Scholarships	1.19%	1.70%	1.95%	2.11%	2.18%
Mitch Daniels Early Graduation Scholarship	0.02%	0.02%	0.02%	0.02%	0.02%
	100.00%	100.00%	100.00%	100.00%	100.00%

In fiscal years 2014 and 2015, many school corporations were transitioning to the foundation basic grant amount per student. The distribution of Basic Grants and Complexity Grants for the school corporations in the various stages of transition are shown in Table 23 to Table 27:

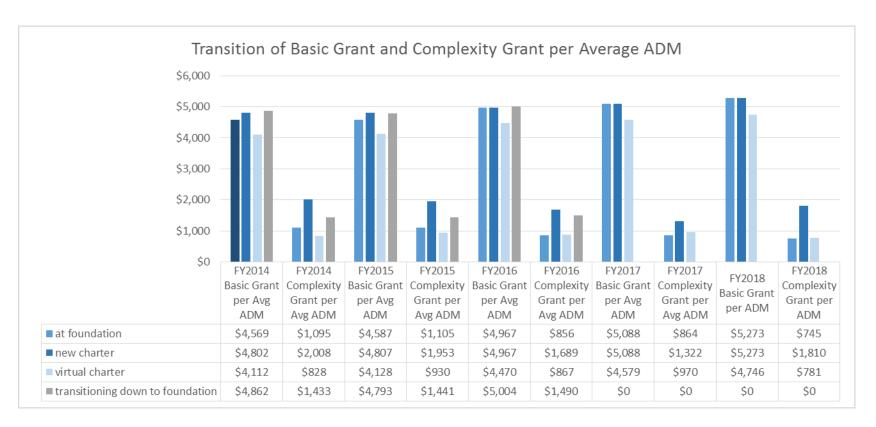
Table 23: FY2014 Basic Grant and Complexity Grant by Transition Type				
	FY2014 Basic Grant	FY2014 Complexity Grant		
at foundation	\$3,584,020,937	\$859,035,701		
new charter	\$5,289,404	\$2,212,218		
	\$940,826,481	\$2,212,213 $$277,197,527$		
transitioning down to foundation	. , , ,			
virtual charter	\$30,052,255	\$6,053,904		
Total	\$4,560,189,077	\$1,144,499,350		

Table 24: FY2015 Basic Gr	Table 24: FY2015 Basic Grant and Complexity Grant by Transition Type					
	FY2015 Basic Grant	FY2015 Complexity Grant				
at foundation	\$3,610,757,909	\$869,610,619				
new charter	\$3,176,002	\$1,290,462				
transitioning down to foundation	\$907,418,489	\$272,725,794				
virtual charter	\$34,550,776	\$7,781,491				
Total	\$4,555,903,176	\$1,151,408,366				

Table 25: FY2016 Basic Grant and Complexity Grant by Transition Type					
	FY2016 Basic Grant	FY2016 Complexity Grant			
at foundation	\$4,909,478,453	\$846,128,146			
new charter (at foundation)	\$10,842,964	\$3,688,094			
transitioning down to foundation	\$113,364,640	\$33,755,614			
virtual charter	\$41,140,171	\$7,982,437			
Total	\$5,074,826,228	\$891,554,291			

Table 26: FY2017 Basic Grant and Complexity Grant by Transition Type					
	FY2017 Basic Grant	FY2017 Complexity Grant			
at foundation	\$5,153,839,638	\$875,500,046			
new charter (at foundation)	\$2,571,984	\$668,186			
transitioning down to foundation	\$0	\$0			
virtual charter	\$51,442,734	\$10,895,131			
Total	\$5,207,854,356	\$887,063,363			

Table 27: FY2018 Basic Gra	ant and Complexity Gran	nt by Transition Type
	FY2018 Basic Grant	FY2018 Complexity Grant
at foundation	\$5,363,771,110	\$757,606,798
new charter (at foundation)	\$1,349,888	\$463,253
transitioning down to foundation	\$0	\$0
virtual charter	\$63,502,212	\$10,452,659
Total	\$5,428,623,210	\$768,522,710



In the following table, the complexity percentages of school corporations were divided into 3 categories. In order to obtain the three categories, the school corporations were divided into four equal parts. The first part/quartile, those with the top 25% highest complexity percentages, was labeled "High Complexity". The middle two parts/quartiles, i.e. the middle 50%, were combined and labeled "Mid Complexity". The school corporations with the lowest 25% of complexity percentages were labeled "Low Complexity" as shown in Tables 28 to 37:

Table 28: FY2014 Basic Grant and Complexity Grant by Complexity					
	No. of	FY2014 Basic	FY2014	FY2014	
	Corps	Grant	Complexity Grant	Avg ADM	
High Complexity	90	\$1,316,510,228	\$513,772,949	281,719	
Mid Complexity	180	\$1,996,854,694	\$480,867,907	432,796	
Low Complexity	90	\$1,246,824,155	\$149,858,494	271,815	
Total	360	\$4,560,189,077	\$1,144,499,350	986,331	

Table 29: FY2014 Basic Grant and Complexity Grant per Average ADM by Complexity						
	No. of	FY2014 Basic Grant	FY2014 Complexity	FY2014 Basic		
	Corps	per Avg ADM	Grant per Avg ADM	Plus Complexity		
High Complexity	90	\$4,673	\$1,824	\$6,497		
Mid Complexity	180	\$4,614	\$1,111	\$5,725		
Low Complexity	90	\$4,587	\$551	\$5,138		
Total	360	\$4,623	\$1,160	\$5,784		

Table 30: FY2015 Basic Grant and Complexity Grant by Complexity					
	No of	FY2015 Basic	FY2015	FY2015	
	Corps	Grant	Complexity Grant	Avg ADM	
High Complexity	91	\$1,208,989,016	\$479,557,412	259,239	
Mid Complexity	182	\$1,991,392,237	\$501,066,330	431,339	
Low Complexity	91	\$1,355,521,923	\$170,784,624	294,940	
Total	364	\$4,555,903,176	\$1,151,408,366	985,518	

Table 31: FY2015 Basic Grant and Complexity Grant per Average ADM by Complexity						
	NT C	EVA015 D · C	TWOO15 CL. 1. '	ENGOIF D		
		FY2015 Basic Grant	FY2015 Complexity	FY2015 Basic		
	Corps	per Avg ADM	Grant per Avg ADM	Plus Complexity		
High Complexity	91	\$4,664	\$1,850	\$6,513		
Mid Complexity	182	\$4,617	\$1,162	\$5,778		
Low Complexity	91	\$4,596	\$579	\$5,175		
Total	364	\$4,623	\$1,168	\$5,791		

Table 32: FY2016 Basic Grant and Complexity Grant by Complexity					
	No. of	FY2016 Basic	FY2016	FY2016	
	Corps	Grant	Complexity Grant	Avg ADM	
High Complexity	92	\$1,341,556,717	\$384,654,848	270,105	
Mid Complexity	182	\$2,206,918,482	\$381,648,897	445,058	
Low Complexity	91	\$1,526,351,029	\$125,250,546	307,298	
Total	365	\$5,074,826,228	\$891,554,291	1,022,461	

Table 33: FY2016 Basic Grant and Complexity Grant per Average ADM by Complexity						
	No. of	FY2016 Basic Grant	FY2016 Complexity	FY2016 Basic		
	Corps	per Avg ADM	Grant per Avg ADM	Plus Complexity		
High Complexity	92	\$4,967	\$1,424	\$6,391		
Mid Complexity	182	\$4,959	\$858	\$5,816		
Low Complexity	91	\$4,967	\$408	\$5,375		
Total	365	\$4,963	\$872	\$5,835		

Table 34: FY2017 Basic Grant and Complexity Grant by Complexity					
	No. of Corps	FY2017 Basic Grant	FY2017 Complexity Grant	FY2017 Avg ADM	
High Complexity	-	\$1,388,958,748	\$398,870,098	273,317	
Mid Complexity		\$2,253,795,621	\$373,437,444	443,755	
Low Complexity	92	\$1,565,099,987	\$114,755,821	307,606	
Total	371	\$5,207,854,356	\$887,063,363	1,024,678	

Table 35: FY2017 Basic Grant and Complexity Grant per Average ADM by Complexity					
	No. of	FY2017 Basic Grant	FY2017 Complexity	FY2017 Basic	
	Corps	per Avg ADM	Grant per Avg ADM	Plus Complexity	
High Complexity	_	\$5,082	\$1,459	\$6,541	
Mid Complexity	186	\$5,079	\$842	\$5,920	
Low Complexity	92	\$5,088	\$373	\$5,461	
Total	371	\$5,082	\$866	\$5,948	

Table 36: FY2018 Basic Grant and Complexity Grant by Complexity					
	No. of	FY2018 Basic	FY2018	FY2018	
	Corps	Grant	Complexity Grant	Fall ADM	
High Complexity	92	\$1,383,006,500	\$352,516,426	262,527	
Mid Complexity	184	\$2,412,851,137	\$328,318,264	458,678	
Low Complexity	92	\$1,632,765,573	\$87,688,020	309,646	
Total	368	\$5,428,623,210	\$768,522,710	1,030,851	

Table 37: FY20	18 Basic	Grant and Complexity G	rant per Average ADM b	y Complexity
	No. of	FY2018 Basic Grant	FY2018 Complexity	FY2018 Basic
	Corps	per Fall ADM	Grant per Fall ADM	Plus Complexity
High Complexity	92	\$5,268	\$1,343	\$6,611
Mid Complexity	184	\$5,260	\$716	\$5,976
Low Complexity	92	\$5,273	\$283	\$5,556
Total	368	\$5,266	\$746	\$6,012

Additional Information

Every biennium budget session, the State Tuition Support formula is updated and members of the Indiana General Assembly appropriate funds for the ensuing two fiscal years. The Office of School Finance will annually update this report to reflect actual spend based on the preceding fiscal year formula output as a result of legislative changes. Because it provides the primary operating revenue for school corporations, the State Tuition Support formula provides the school governing body the majority of its operating funds to implement programs and services it feels provide the greatest benefit to students.

Data used in this report was pulled from the STN Application Center and the State Aid Application Center. For additional information related to State Tuition Support and other school finance topics, please join the School Finance Community of the Learning Connection at https://learningconnection.doe.in.gov/ArticleViewer.aspx?art=8 For questions concerning this report, please contact Melissa Ambre at mambre@doe.in.gov or Amy Pattison at apattison@doe.in.gov.

		ENIONA E II	FW10014	EN/2014	ENGOIE E II	TW1001F	EN/001#	EWOOJA E II	EN10010	TW10010	EWOO15 E II	TWOOLE C	EW0015	EWOOTO E II
Corp	Corp Name	FY2014 Fall ADM	FY2014 Spring ADM	FY2014 Average ADM	FY2015 Fall ADM	FY2015 Spring ADM	FY2015 Average ADM	FY2016 Fall ADM	FY2016 Spring ADM	FY2016 Average ADM	FY2017 Fall ADM	FY2017 Spring	FY2017 verage ADM	FY2018 Fall ADM
9545	21st Century Charter Sch of Gary		580.00	592.25	688.00	648.50	668.25	739.00	750.00	744.50	896.00	895.00	895.50	940.00
9970	Ace Preparatory Academy	7 -	-	-	-	-	-	-	-	-	35.00	32.00	33.50	81.00
0015	Adams Central Community Schools		1,166.13	1,170.82	1,174.00	1,168.50	1,171.25	1,236.00	1,234.00	1,235.00	1,257.50	1,237.10	1,247.30	1,279.00
5265	Alexandria Com School Corp		1,434.00	1,455.00	1,536.00	1,407.00	1,471.50	1,526.00	1,465.00	1,495.50	1,569.82	1,484.82	1,527.32	1,509.80
5275 9790	Anderson Community School Corp Anderson Preparatory Academy		6,408.50 863.50	6,464.50 871.00	6,482.00 834.00	6,413.50 806.00	6,447.75 820.00	6,679.00 846.00	6,683.00 819.00	6,681.00 832.50	6,796.00 812.00	6,725.00 807.00	6,760.50 809.50	6,819.00 744.00
9715	Anderson Treparatory Academy Andrew Academy		194.00	198.00	205.50	201.00	203.25	-	-	-	612.00	-	-	744.00
9615	Andrew J Brown Academy		602.50	622.50	586.00	582.50	584.25	650.00	649.00	649.50	655.00	640.00	647.50	650.00
5470	Argos Community Schools	590.50	587.34	588.92	585.17	592.17	588.67	636.75	610.72	623.74	575.60	583.60	579.60	596.82
9685	Aspire Charter Academy		648.00	649.50	660.00	647.50	653.75	701.00	683.00	692.00	707.00	681.00	694.00	696.00
2435	Attica Consolidated Sch Corp		744.00	747.00	728.50	722.50	725.50	706.00	686.00	696.00	674.00	674.00	674.00	611.00
3315 9645	Avon Community School Corp Avondale Meadows Academy		8,584.00 434.50	8,565.00 441.25	8,746.50 447.00	8,698.50 433.50	8,722.50 440.25	9,235.50 469.00	9,221.50 463.00	9,228.50 466.00	9,392.00 457.00	9,372.00 444.00	9,382.00 450.50	9,527.50 457.00
1315	Barr-Reeve Com Schools Inc		727.00	725.25	742.50	761.50	752.00	807.00	811.00	809.00	827.00	834.00	830.50	852.00
0365	Bartholomew Con School Corp		10,740.02	10,711.70	10,756.55	10,656.79	10,706.67	11,250.64	11,164.54	11,207.59	11,250.70	11,201.54	11,226.12	11,308.86
6895	Batesville Community Sch Corp		2,057.64	2,072.27	2,076.86	2,060.00	2,068.43	2,174.13	2,137.13	2,155.63	2,137.00	2,112.00	2,124.50	2,199.00
2260	Baugo Community Schools	1,882.00	1,874.50	1,878.25	1,850.50	1,818.50	1,834.50	1,930.25	1,907.13	1,918.69	1,911.00	1,878.00	1,894.50	1,890.00
9830	Beacon Academy		35.00	31.00	28.00	34.00	31.00	28.00	-	14.00	-	-	-	-
5380	Beech Grove City Schools		2,789.50	2,783.00	2,896.14	2,899.14	2,897.64	3,086.26	3,068.26	3,077.26	3,170.58	3,176.15	3,173.37	3,215.00
0395 0515	Benton Community School Corp Blackford County Schools		1,803.26 1,716.50	1,810.88 1,726.25	1,806.50 1,687.50	1,786.50 1,692.00	1,796.50 1,689.75	1,856.00 1,730.00	1,824.01 1,727.00	1,840.01 1,728.50	1,862.00 1,696.00	1,829.00 1,702.00	1,845.50 1.699.00	1,831.00 1,665.00
2920	Bloomfield School District		884.28	881.10	877.73	858.23	867.98	856.00	853.50	854.75	829.00	827.12	828.06	846.13
9835	Bloomington Project School		254.50	255.00	259.50	260.50	260.00	277.00	276.00	276.50	278.00	278.00	278.00	279.00
3405	Blue River Valley Schools		596.50	588.75	599.00	594.00	596.50	630.00	615.00	622.50	624.00	624.00	624.00	650.00
5480	Bremen Public Schools	1,419.75	1,419.16	1,419.46	1,436.24	1,452.74	1,444.49	1,514.17	1,502.42	1,508.30	1,488.67	1,473.55	1,481.11	1,487.68
0670	Brown County School Corporation		1,949.65	1,958.66	1,925.50	1,902.50	1,914.00	1,971.79	1,928.14	1,949.97	1,867.53	1,878.53	1,873.03	1,878.88
3305	Brownsburg Community Sch Corp		7,496.50	7,496.75	7,717.00	7,702.00	7,709.50	8,198.00	8,163.00	8,180.50	8,408.00	8,388.00	8,398.00	8,670.00
3695 9620	Brownstown Cnt Com Sch Corp Burris Laboratory School		1,590.50 597.00	1,592.25 597.00	1,609.50 599.00	1,610.50 599.50	1,610.00 599.25	1,671.00 630.00	1,672.00 630.00	1,671.50 630.00	1,585.12 644.00	1,574.12 635.00	1,579.62 639.50	1,597.00 670.00
3455	C A Beard Memorial School Corp		1,208.50	1,215.50	1,146.50	1,156.00	1,151.25	1,165.00	1,170.00	1,167.50	1,138.00	1,111.00	1,124.50	1,092.00
9725	Canaan Community Academy		106.50	109.00	99.00	95.50	97.25	110.00	107.00	108.50	87.00	88.00	87.50	103.00
6340	Cannelton City Schools		214.50	216.00	223.50	216.00	219.75	236.00	236.00	236.00	244.00	242.00	243.00	243.00
9880	Career Academy at South Bend	d 376.00	375.00	375.50	523.00	479.00	501.00	252.00	246.00	249.00	266.00	266.23	266.12	301.00
9965	Career Academy Middle School		-	-	-	-	-	380.00	378.00	379.00	401.00	404.00	402.50	328.00
3060	Carmel Clay Schools		15,320.00	15,328.05	15,337.19	15,288.19	15,312.69	15,854.67	15,841.49	15,848.08	15,941.51	15,935.51	15,938.51	16,033.69
9755 9710	Carpe Diem - Meridian Campus Carpe Diem Northwest		187.00	178.00	234.00	251.00	242.50	198.00 60.00	172.00 108.00	185.00 84.00	132.00 161.00	123.00 148.00	127.50 154.50	222.00
9630	Carpe Diem Northwest Carpe Diem Shadeland		-	-	-	-	-	68.00	88.00	78.00	72.00	47.00	59.50	222.00
0750	Carroll Consolidated Sch Corp		1,097.00	1,091.50	1,122.00	1,112.50	1,117.25	1,133.00	1,124.00	1,128.50	1,121.00	1,114.00	1,117.50	1,086.00
2650	Caston School Corporation	733.50	744.00	738.75	721.00	712.00	716.50	721.00	706.00	713.50	693.00	693.00	693.00	672.00
4205	Center Grove Com Sch Corp	7,439.08	7,427.58	7,433.33	7,482.08	7,484.58	7,483.33	7,924.00	7,921.00	7,922.50	8,083.00	8,038.00	8,060.50	8,275.00
8360	Centerville-Abington Com Schs		1,665.00	1,667.00	1,683.00	1,641.50	1,662.25	1,715.00	1,693.00	1,704.00	1,687.00	1,681.00	1,684.00	1,731.00
6055	Central Noble Com School Corp		1,215.78	1,209.10	1,213.14	1,206.64	1,209.89	1,232.14	1,236.14	1,234.14	1,223.00	1,198.00	1,210.50	1,194.15
9445 9310	Charles A Tindley Accelerated Schl Charter School of the Dunes		208.00 482.50	214.00 503.75	286.00 600.50	264.00 556.50	275.00 578.50	260.00 502.00	249.00 463.00	254.50 482.50	274.00 465.00	272.00 472.00	273.00 468.50	299.00 561.00
9380	Christel House Academy South		599.50	612.00	611.00	580.00	595.50	641.00	630.00	635.50	719.00	697.00	708.00	660.00
9395	Christel House Academy West		-	-	100.00	100.00	100.00	198.00	190.00	194.00	266.00	260.00	263.00	323.00
4145	Clark-Pleasant Com School Corp	5,973.95	5,948.81	5,961.38	6,017.59	5,979.09	5,998.34	6,372.43	6,387.65	6,380.04	6,454.59	6,389.59	6,422.09	6,546.12
1000	Clarksville Com School Corp		1,273.00	1,275.75	1,298.00	1,310.50	1,304.25	1,385.30	1,333.84	1,359.57	1,394.39	1,363.00	1,378.70	1,370.96
1125	Clay Community Schools		4,083.79	4,104.90	4,083.40	4,050.37	4,066.89	4,216.75	4,200.26	4,208.51	4,159.08	4,115.52	4,137.30	4,115.96
1150 1160	Clinton Central School Corp Clinton Prairie School Corp		1,007.00 1,012.50	1,000.50 1,014.25	962.00 1,042.00	951.50 1,041.00	956.75 1,041.50	972.00 1,120.00	968.00 1,107.00	970.00	929.00	937.00 1,170.00	933.00 1,179.00	906.50 1,208.00
6750	Cloverdale Community Schools		1,012.50	1,014.25	1,042.00	1,041.00	1,041.50	1,120.00	1,153.00	1,113.50 1,160.50	1,188.00 1,176.00	1,170.00	1,179.00	1,208.00
9320	Community Montessori Inc		497.00	499.50	519.00	517.50	518.25	545.00	541.50	543.25	541.00	543.00	542.00	542.00
1170	Community Schools of Frankfort		3,002.50	3,007.75	3,041.00	2,995.00	3,018.00	3,129.00	3,156.00	3,142.50	3,144.00	3,078.10	3,111.05	3,110.13
2270	Concord Community Schools	4,984.50	4,961.00	4,972.75	5,124.88	5,094.38	5,109.63	5,306.35	5,345.35	5,325.85	5,371.94	5,324.94	5,348.44	5,264.41
2440	Covington Community Sch Corp		884.50	885.50	893.50	885.50	889.50	905.00	902.00	903.50	889.00	883.00	886.00	890.00
1900	Cowan Community School Corp		743.50	739.50	763.00	754.50	758.75	769.00	762.00	765.50	796.00	794.00	795.00	819.00
1300	Crawford Co Com School Corp		1,482.00	1,490.50	1,519.14	1,515.14	1,517.14	1,522.86	1,503.07	1,512.97	1,469.86	1,481.00	1,475.43	1,464.00
5855 3710	Crawfordsville Com Schools Crothersville Community Schools		2,214.50 510.00	2,215.00 510.00	2,218.53 482.50	2,201.53 468.00	2,210.03 475.25	2,365.03 488.00	2,350.03 470.00	2,357.53 479.00	2,423.03 466.00	2,388.03 464.00	2,405.53 465.00	2,430.03 444.00
4660	Crown Point Community Sch Corp		7,671.04	7,687.79	482.50 7,734.76	7,733.27	475.25 7,734.02	8,285.00	8,249.00	8,267.00	8,363.81	8,308.81	465.00 8,336.31	8,452.35
5455	Culver Community Schools Corp		851.52	852.77	822.61	815.11	818.86	832.10	827.10	829.60	778.10	766.22	772.16	747.10
1940	Daleville Community Schools		805.50	808.75	875.00	875.00	875.00	941.00	933.00	937.00	934.00	943.00	938.50	948.00

Part			TWO SEA OF III	TWIGOIL	TW1204 /		TW1004.	TW1204.	TWO SECTION	******	******			TW1204.	TWO SECTION
Process Proc	Corn	Corn Name	FY2014 Fall	FY2014			FY2015	FY2015		FY2016 Spring ADM	FY2016				
Balant Continues and See Data 1,00000 1,															
				2,055.00	2,057.25	2,067.00	2,025.00		2,026.00	2,032.00	2,029.00		1,967.00	1,968.50	1,983.00
Pelawarg Community School Corp. 2,805.0 2,865.0			. ,	-,					-,		-,	-,		-,	-,
Display Common															
Prof. Processor Plancing Stand S										,					
Pro-															
Decision School Computing Property School															
Part					-	-	-	-							
Part	6470	Duneland School Corporation	5,718.40	5,725.10	5,721.75	5,684.15	5,643.00	5,663.58	5,861.00	5,823.00	5,842.00	5,858.00	5,809.00	5,833.50	5,840.00
Mary												.			
				,		,									
Part Base															
Page															
Part															
Eastbook Community School Comp L0504.7															
Best												,			
Part	2815				1,515.25							1,586.00		1,577.50	1,614.43
Part				1,194.18	1,207.43	1,184.84	1,174.14		1,250.05	1,212.55	1,231.30	,		1,168.00	1,143.00
Eastern Pulsaki Community School Commu															
Elishard Community School Corp 1,200.75 1,218.77															
Elkhart Community Schools 12,1978 12,09775 12,298.75 12,298.75 12,298.97 12,278.75 12,288.15 12,578.78 12,															
Elsewood Community School Corp. 1,482.00 1,485.00 1,485.00 1,389.00 3,810.00 3,810.00 3,810.00 3,810.00 3,910.00															
Britane Community School Corp 937.00 397.50 397.50 397.50 373.00 379.70 379.50 379.00 379.70 379.50 379.00 336.50 340.00 340.50 340.00 340.50 340.00 340.5															
Page															
Post Paraly Post Paraly Post Paraly Post Paraly Post Paraly Pa										-	-				-
Fall Creek Academy 488.50 432.00 450.25 188.00 194.00	7995			21,249.18	21,370.43	21,416.09	21,145.09	21,280.59	22,235.66	22,057.49	22,146.58	22,214.68	21,930.18	22,072.43	22,190.25
Paymer P	2155				1,987.37		1,961.36	1,977.36	2,115.64	2,110.75	2,113.20	2,141.41	2,140.56	2,140.99	2,155.90
Planne House Elementary School 167.50 163.50 171.00 171.									-	-	-	-	-	-	-
Part No. Flat Rock Hawreck School Corp S8.00 S8.10 S8.00 S8.20 S							3,364.64			3,402.36		3,410.18	3,348.18		
Paralkin Community School Corp							-			-		-	- 001.00		
Franklin Community School Corp 4,862,85 4,863,35 4,863,10 4,992,86 4,863,56 4,863,10 4,992,86 4,863,56 4,863,10 4,992,86 4,863,56 4,863,10 4,992,86 4,863,56 4,863,10 4,992,86 4,863,56 4,863,10 4,992,86 4,863,56 4,863,10 4,992,87 4,994,87															
Pranklin County Com Sch Corp 2,634.50 2,579.00 2,604.75 2,585.00 2,529.00 2,554.00 2,522.90 2,477.66 2,500.11 2,451.78 2,384.22 2,418.05 2,327.50 2,427.56											,				
Franklin Township Com Sch Corp 8,248,65 8,239,65 8,241,65 8,394,50 8,395,50 8,993,00 8,993,00 9,008,00 9,011,00 9,074,40 9,297,50															
Frankton-Lapel Community Schos 2,783,00 2,765,00 2,774,00 2,819,50 2,825,50 2,825,50 2,825,50 2,825,50 3,032,00 3,041,00 3,036,50 3,042,55 3,011,55 3,027,05 3,032,50 3,025,50				,											
Prontier School Corporation 698.00 705.00 701.50 719.00 719.00 722.75 712.00 715.00 713.50 671.00 668.00 669.50 674.00	5245	Frankton-Lapel Community Schs	2,783.00	2,765.00	2,774.00	2,819.50	2,825.50	2,822.50	3,032.00	3,041.00	3,036.50	3,042.55	3,011.55	3,027.05	3,032.50
178.00 Garret-Keyser-Butler Com 1,715.50 1,707.50 1,711.50 1,711.50 1,708.50 1,709.															
Gary Community School Corp 8,023.50 7,979.00 8,001.25 7,106.50 6,996.00 7,051.25 6,566.00 6,493.00 6,529.50 5,866.00 5,951.00 5,903.50 5,275.00															
9855 Gary Lighthouse Charter School 1,592,50 1,497,50 1,500,00 1,438,50 1,422,50 1,430,50 1,488,00 1,501,00 1,501,00 1,507,00 1,497,00 1,502,00 1,539,00 9885 Gary Middle College 184,00 134,00 159,00 134,00 135,00 135,00 136,00 120,00 144,00 157,00 144,00 157,00 143,00 159,00 373,00 9665 Geist Montessori Academy 302,50 311,00 306,75 339,50 331,00 335,25 352,00 300,00 356,00 379,00 369,00 374,00 373,00 2315 Goshen Community Schools 6,190,28 6,165,87 6,178,08 6,287,66 6,248,16 6,267,91 6,570,12 6,547,53 6,558,83 6,514,82 6,471,82 6,493,32 6,572,00 1010 Greater Clark County Schools 10,012 9,873,72 9,937,47 10,012,80 9,868,35 9,940,58 10,223,95 10,193,05 10,208,50 10,272,30 10,221,20 10,246,75 10,115,15 2120 Greenfeald-Community Sch Corp 1,897,21 1,859,30 1,878,26 1,857,63 1,836,81 1,847,22 1,932,00 1,917,00 1,924,50 1,864,26 1,841,26 1,852,76 1,861,13 1325 Greenfield-Central Com Schools 4,849,76 2 4,811,12 4,889,37 4,328,62 4,320,06 4,324,34 4,499,06 4,496,06 4,497,56 4,491,22 4,479,24 4,485,24 4,266,63 134 Greensburg Community Schools 2,214,66 2,194,66 2,204,66 2,177,54 2,152,54 2,165,04 2,229,03 2,200,12 2,214,58 2,222,20 2,197,03 2,209,62 2,150,00 4,000 Griffith Public Schools 2,289,50 2,268,50 2,279,00 2,276,50 2,258,00 2,267,25 2,359,00 2,378,00 2,378,00 3,784,00 3,856,00 3,904,00 3,880,00 4,004,00 4,004,00 Griffith Public Schools 4,004,00 4,004,00 4,004,00 4,004,00 4,004,00				,						,	,				
985 Gary Middle College 184.00 134.00 159.00 134.00 159.00 134.00 159.00 134.00 135.00 134.50 167.00 121.00 144.00 157.00 143.00 150.00 51.00 9665 Geist Montessori Academy 302.50 311.00 306.75 339.50 331.00 335.25 352.00 360.00 356.00 379.00 369.00 374.00 373.00 2315 Goshen Community Schools 6,190.28 6,165.87 6,178.08 6,287.66 6,281.6 6,267.91 6,570.12 6,547.53 6,558.83 6,514.82 6,471.82 6,493.32 6,572.00 1010 Greater Clark County Schools 10,001.22 9,873.72 9,937.47 10,012.80 9,868.35 9,940.58 10,223.95 10,193.05 10,208.50 10,272.30 10,221.20 10,246.75 10,115.15 10,115.															
9665 Geist Montessori Academy 302.50 311.00 306.75 339.50 331.00 335.25 352.00 360.00 356.00 379.00 369.00 374.00 373.00 2315 Goshen Community Schools 6,190.28 6,168.87 6,178.08 6,288.66 6,248.16 6,267.91 6,570.10 6,547.53 6,558.83 6,518.20 10,221.20 10,221.20 10,221.20 10,221.20 10,221.20 10,221.20 10,221.20 10,221.20 10,221.20 10,221.20 10,221.20 10,221.20 10,221.20 10,221.20 10,221.20 10,241.65 10,121.00 3,185.00 3,185.00 3,086.05 3,066.00 3,066.00 3,069.25 3,200.00 3,197.00 3,195.00 3,185.00 3,183.00 3,183.00 3,183.00 3,183.00 3,183.00 3,185.00 3,185.00 3,185.00 3,183.00 3,185.00 3,185.00 3,185.00 3,185.00 3,185.00 3,185.00 3,185.00 3,185.00 3,185.00 3,185.00 3,185.00 3,185.00 3,185.00 3,185.00															
Community Schools Goshen Community Schools Goshen Community Schools Goshen County Schools Go															
2120 Greater Jasper Con Schs 3,081.50 3,090.00 3,085.75 3,072.50 3,066.00 3,069.25 3,200.00 3,197.00 3,198.50 3,167.00 3,139.00 3,153.00 3,128.00 6755 Greencastle Community Sch Corp 1,897.21 1,859.30 1,878.26 1,857.63 1,836.81 1,847.22 1,932.00 1,917.00 1,924.50 1,864.26 1,841.26 1,852.76 1,861.13 1,847.22 1,949.06 4,945.06 4,															
$ \begin{array}{c} 6755 \\ 6$	1010	Greater Clark County Schools	10,001.22	9,873.72	9,937.47	10,012.80	9,868.35	9,940.58	10,223.95	10,193.05	10,208.50	10,272.30	10,221.20	10,246.75	10,115.15
3125 Greenfield-Central Com Schools 4,397.62 4,381.12 4,389.37 4,328.62 4,320.06 4,324.34 4,499.06 4,496.06 4,497.56 4,491.22 4,479.24 4,485.23 4,526.63 1730 Greensburg Community Schools 2,214.66 2,194.66 2,204.66 2,177.54 2,152.54 2,165.04 2,229.03 2,200.12 2,214.58 2,222.00 2,197.03 2,209.62 2,150.00 4245 Greenwood Community Sch Corp 3,602.50 3,542.00 3,572.25 3,628.50 3,617.00 3,622.75 3,797.00 3,772.00 3,784.50 3,865.00 2,990.00 3,886.00 4,004.00 Griffith Public Schools 2,289.50 2,268.50 2,279.00 2,276.50 2,258.00 2,267.55 2,359.00 2,378.00 2,388.00 2,368.50 2,455.00 2,993.00 2,424.00 2,416.00 40.00 4															
1730 Greensburg Community Schools 2,214.66 2,194.66 2,204.66 2,177.54 2,152.54 2,165.04 2,229.03 2,200.12 2,214.58 2,222.0 2,197.03 2,209.62 2,150.00 4245 Greenwood Community Sch Corp 3,602.50 3,542.00 3,572.25 3,628.50 3,617.00 3,622.75 3,797.00 3,772.00 3,784.50 3,866.00 3,904.00 3,880.00 4,004.00 4700 Griffith Public Schools 2,289.50 2,268.50 2,279.00 2,276.50 2,258.00 2,266.50 2,279.00 2,276.50 2,258.00 2,267.25 2,359.00 2,378.00 2,388.50 2,455.00 2,939.00 2,424.00 2,416.00 400.00 400.00 410.50 408.25 409.50 387.50 388.50 379.00 371.00 375.00 329.00 329.00 327.50 282.00 400.00 410.50 408.25 409.50 40															
4245 Greenwood Community Sch Corp 3,602.50 3,542.00 3,572.25 3,628.50 3,617.00 3,622.75 3,797.00 3,772.00 3,784.50 3,856.00 3,904.00 3,880.00 4,004.00 Griffith Public Schools 2,289.50 2,268.50 2,279.00 2,276.50 2,258.00 2,267.25 2,559.00 2,378.00 2,388.50 2,455.00 2,393.00 2,424.00 2,416.00 Hamilton Community Schools 406.00 410.50 408.25 409.50 387.50 387.50 398.50 379.00 371.00 375.00 329.0															
4700 Griffith Public Schools 2,289.50 2,268.50 2,279.00 2,276.50 2,258.00 2,258.00 2,267.25 2,359.00 2,378.00 2,368.50 2,455.00 2,393.00 2,424.00 2,416.00 476.00 4										,	,				
7610 Hamilton Community Schools 406.00 410.50 408.25 409.50 387.50 398.50 379.00 371.00 375.00 329.00 326.00 327.50 282.00 3025 Hamilton Heights School Corp 2,175.43 2,148.51 2,161.97 2,145.20 2,141.34 2,148.27 2,256.09 2,256.09 2,255.50 2,279.18 2,250.64 2,259.62 9705 Hamilton Southeastern Schools 19,384.00 19,382.25 19,848.00 19,851.25 20,830.00 20,776.29 20,803.15 21,114.46 21,129.53 21,347.99 9705 Hamilton Medademy of Science & Tech 558.00 546.00 552.00 531.00 544.00 537.50 553.00 539.00 546.00 553.00 538.00 546.00 553.00 538.00 546.00 553.00 544.00 539.00 2,048.00 2,151.00 2,157.15 2,154.08 2,203.00 2,172.00 2,279.00 2,279.00 9650 Heritage Inst of Arts and Tech - - - -							-,					-,	-,	-,	
3025 Hamilton Heights School Corp 2,175.43 2,148.51 2,161.97 2,145.20 2,141.34 2,143.27 2,254.90 2,256.09 2,255.50 2,279.18 2,256.64 2,264.91 2,259.62 3005 Hamilton Southeastern Schools 19,354.00 19,302.50 19,328.25 19,848.00 19,854.50 19,851.25 20,830.00 20,776.29 20,803.15 21,114.46 21,144.60 21,129.53 21,347.99 9705 Hammond Academy of Science & Tech 558.00 546.00 552.00 531.00 544.00 537.50 553.00 539.00 546.00 553.00 548.00 538.00 538.00 546.00 558.00 546.50 588.00 546.00 537.50 539.00 546.00 553.00 538.00 546.00 538.00 548.00 538.00 548.00 548.00 548.00 548.00 548.00 548.00 548.00 548.00 548.00 548.00 548.00 548.00 548.00 548.00 548.00 548.00 548.00 548.00 548.00															
3005 Hamilton Southeastern Schools 19,354.00 19,302.50 19,328.25 19,848.00 19,854.50 19,851.25 20,830.00 20,776.29 20,803.15 21,114.46 21,144.60 21,129.53 21,347.99 9705 Hammond Academy of Science & Tech 558.00 546.00 552.00 531.00 544.00 537.50 553.00 539.00 546.00 553.00 538.00 548.00 548.00 548.00 548.00 549.00 2,004.50 2,004.50 2,048.00 2,157.15 2,157.15 2,157.10 2,172.00 2,172.00 2,279.00 2,279.00 2,279.00 2,279.00 2,004.50<															
9705 Hammond Academy of Science & Tech 558.00 546.00 552.00 531.00 544.00 537.50 553.00 539.00 546.00 553.00 538.00 545.50 538.00 545.50 538.00 545.0															
9990 Heritage Inst of Arts and Tech -															
9650 Herron Charter 701.00 701.00 701.00 744.00 755.00 749.50 764.00 768.00 766.00 831.00 835.00 833.00 - 9865 Hoosier Acad Virtual Charter $3,974.50$ 4,003.50 $3,989.00$ 3,013.50 3,642.00 3,327.75 3,691.00 3,779.00 3,735.00 3,367.00 2,955.00 3,161.00 1,677.00				2,059.00	2,064.50	2,061.50	2,034.50	2,048.00	2,151.00	2,157.15	2,154.08	2,203.00			
9865 Hoosier Acad Virtual Charter 3,974.50 4,003.50 3,989.00 3,013.50 3,642.00 3,327.75 3,691.00 3,779.00 3,735.00 3,367.00 2,955.00 3,161.00 1,677.00		9		-	-	-	-	-	-	-	-				227.00
															-
1000ster Academy - Indianapolis 444.50 419.50 452.00 274.50 246.00 260.25 244.00 254.00 249.00 247.00 210.00 228.50 196.00															
	9009	rioosier Academy - Indianapolis	444.50	419.50	432.00	274.50	246.00	260.25	244.00	254.00	249.00	247.00	210.00	228.00	196.00

		EWOOT 4 E. II	TN/2014	EN1001.4	ENGOLF E II	TWO OF F	EWaate	EWOOLG E. II	EN/2010	TW2010	EWAA15 E H	EWOO1E C	EW0015	EVANIA E II
Corp	Corp Name	FY2014 Fall ADM	FY2014 Spring ADM	Average ADM	FY2015 Fall ADM	FY2015 Spring ADM	FY2015 Average ADM	FY2016 Fall ADM	FY2016 Spring ADM	FY2016 Average ADM	FY2017 Fall ADM	FY2017 Spring	FY2017 Average ADM	FY2018 Fall ADM
9655	Hope Academy		40.00	36.00	29.00	33.00	31.00	26.00	22.00	24.00	25.00	39.00	32.00	27.00
3625	Huntington Co Com Sch Corp		5,234.50	5,265.00	5,169.23	5,138.86	5,154.05	5,300.88	5,247.88	5,274.38	5,175.36	5,135.36	5,155.36	5,098.59
9850	Imagine Life Sciences Acad - West		508.50	522.00	551.50	532.00	541.75	474.00	454.00	464.00	-	-	-	-
9625 9435	IN Acad for Sci Math Humanities		295.00	301.00	309.00	295.00	302.00	315.00	310.00	312.50	334.00	317.00	325.50	321.00
9435	Indiana Achievement Academy Indiana College Preparatory School		-	-	82.00	75.00	78.50	304.00	296.00	300.00	262.00	198.00	230.00	246.00
9905	Indiana Connections Academy		2,996.50	2,999.00	3,317.00	3,336.50	3,326.75	3,733.00	4,009.00	3,871.00	4,028.00	4,106.00	4,067.00	4,499.00
9765	Indiana Cyber Charter Sch Ind	189.50	232.00	210.75	1,137.00	1,171.50	1,154.25	· -	· -	· -	· -	· -	· -	-
9375	Indiana Math and Science Acad South		176.00	188.50	258.00	233.50	245.75	284.00	253.00	268.50	198.00	202.00	200.00	-
9785	Indiana Math and Science Academy		523.50	540.50	525.50	483.00	504.25	524.50	540.00	532.25	596.00	574.50	585.25	589.00
9895 9890	Indiana Math Science Academy North Indiana Virtual School		521.00 117.00	544.75 109.50	733.00 464.00	658.50 657.00	695.75 560.50	677.00 1,285.00	666.00 1,909.00	671.50 1,597.00	559.00 2.910.00	546.00 3,690.00	552.50 3,300.00	674.50 3,381.00
9780	Indianapolis Acad of Excel -Chlng Fnd Aca		-	103.50	53.50	58.00	55.75	92.00	80.00	86.00	94.00	95.00	94.50	131.00
9770	Indianapolis Lighthouse East		_	-	-	-	-	215.00	212.00	213.50	277.00	272.00	274.50	376.00
9670	Indianapolis Metropolitan High School	312.00	274.00	293.00	262.00	262.00	262.00	260.00	262.00	261.00	269.00	271.00	270.00	284.00
5385	Indianapolis Public Schools		30,469.00	30,625.50	29,969.50	29,651.00	29,810.25	30,979.00	31,071.00	31,025.00	29,947.00	30,067.00	30,007.00	31,212.00
9575	Indpls Lighthouse Charter School		686.00	688.00	1,072.00	1,007.50	1,039.75	921.00	917.00	919.00	908.00	899.00	903.50	921.00
9120 9735	Insight School of Indiana Inspire Academy		103.00	105.75	151.50	146.00	148.75	181.00	174.00	177.50	651.00 176.00	761.00 172.50	706.00 174.25	784.00 198.00
9860	International School of Columbus		105.00	85.00	101.00	140.00	140.75	101.00	174.00	177.50	170.00	172.50	174.25	130.00
9330	Irvington Community School		976.00	974.50	989.00	969.00	979.00	1,045.00	1,020.00	1,032.50	1,029.00	1,011.00	1,020.00	1,011.00
6900	Jac-Cen-Del Community Sch Corp	848.50	834.00	841.25	828.50	833.50	831.00	858.00	857.00	857.50	857.00	849.00	853.00	841.00
3945	Jay School Corp		3,353.00	3,344.75	3,334.00	3,305.00	3,319.50	3,452.00	3,425.00	3,438.50	3,379.34	3,357.84	3,368.59	3,266.05
4015	Jennings County Schools		4,346.02	4,406.22	4,317.64	4,193.64	4,255.64	4,392.34	4,324.48	4,358.41	4,355.18	4,256.18	4,305.68	4,183.88
7150	John Glenn School Corporation		1,785.00	1,784.25	1,787.00	1,790.00	1,788.50	1,887.00	1,885.00	1,886.00	1,901.00	1,892.00	1,896.50	1,928.00
9495 3785	Joshua Academy Kankakee Valley School Corp		223.00 3,379.00	227.25 3,382.00	221.50 3,359.50	217.00 3,336.00	219.25 3,347.75	226.00 3,438.00	225.00 3,408.00	225.50 $3,423.00$	167.00 3,405.00	166.00 3,376.00	166.50 3,390.50	187.00 3,368.00
9400	KIPP Indpls College Preparatory		272.00	285.00	347.00	318.00	332.50	5,450.00	5,400.00	5,425.00	306.00	304.00	305.00	303.00
9410	KIPP Indy Unite Elementary			-	50.50	49.50	50.00	-	-	-	302.00	297.00	299.50	402.00
7525	Knox Community School Corp	1,850.50	1,815.50	1,833.00	1,800.50	1,778.50	1,789.50	1,888.00	1,886.00	1,887.00	1,904.00	1,854.00	1,879.00	1,843.37
3500	Kokomo School Corporation		5,986.69	6,006.76	5,885.62	5,800.98	5,843.30	5,941.80	5,937.66	5,939.73	5,851.29	5,777.86	5,814.58	5,737.91
7855	Lafayette School Corporation		6,687.49	6,703.98	6,873.50	6,803.50	6,838.50	7,320.00	7,238.00	7,279.00	7,229.75	7,268.53	7,249.14	7,445.17
4615 4650	Lake Central School Corp Lake Ridge Schools		9,244.00 1,845.00	9,290.75 1,859.50	9,226.08 1,921.00	9,183.50 1,861.00	9,204.79 1,891.00	9,456.58 1,955.00	9,388.50 1,919.00	9,422.54 1,937.00	9,414.00 1,884.00	9,389.50 1,883.00	9,401.75 1,883.50	9,404.00 1,870.00
4680	Lake Station Community Schools		1,415.00	1,426.00	1,413.50	1,396.50	1,405.00	1,429.00	1,390.00	1,409.50	1,307.00	1,287.00	1,297.00	1,231.00
4535	Lakeland School Corporation		2,064.00	2,071.50	2,044.00	2,066.50	2,055.25	2,128.00	2,080.00	2,104.00	2,015.00	1,990.00	2,002.50	1,925.50
3160	Lanesville Community School Corp		662.00	663.25	683.00	678.00	680.50	725.98	727.12	726.55	750.02	745.00	747.51	770.28
4945	LaPorte Community School Corp		6,041.00	6,044.75	6,103.50	6,045.50	6,074.50	6,224.00	6,167.00	6,195.50	6,180.00	6,143.00	6,161.50	6,067.00
1620	Lawrenceburg Com School Corp		1,832.50	1,855.50	1,899.50	1,882.50	1,891.00	2,002.00	1,989.00	1,995.50	1,989.00	1,995.00	1,992.00	2,049.00
0665 1895	Lebanon Community School Corp Liberty-Perry Com School Corp	,	3,412.50 1,089.50	3,402.75 1,070.50	3,449.06 1,121.00	3,389.52 1,111.00	3,419.29 1,116.00	3,525.92 1,173.00	3,508.46 1,173.00	3,517.19 1,173.00	3,457.23 1,208.00	3,448.00 1,195.00	3,452.62 1,201.50	3,485.00 1,228.00
2950	Linton-Stockton School Corp		1,307.00	1,308.25	1,351.65	1,335.15	1,343.40	1,440.14	1,400.00	1,420.07	1,423.50	1,401.00	1,412.25	1,414.00
0875	Logansport Community Sch Corp		3,935.00	3,947.75	3,976.87	3,909.96	3,943.42	4,145.15	4,080.65	4,112.90	4,142.26	4,099.15	4,120.71	4,155.00
5525	Loogootee Community Sch Corp		895.50	902.00	887.50	871.00	879.25	847.00	846.50	846.75	811.00	803.00	807.00	818.00
8445	M S D Bluffton-Harrison		1,397.42	1,401.58	1,454.46	1,450.19	1,452.33	1,569.46	1,558.46	1,563.96	1,571.69	1,545.46	1,558.58	1,597.87
6460	M S D Boone Township	,	1,156.00	1,146.00	1,150.50	1,151.00	1,150.75	1,197.00	1,207.00	1,202.00	1,162.00	1,145.00	1,153.50	1,127.00
5300 5330	M S D Decatur Township M S D Lawrence Township		5,959.50 13,965.37	5,925.00 14,005.62	5,960.50 14,320.16	5,943.00 14,290.25	5,951.75 14,305.21	6,135.00 15,250.81	6,138.00 15,274.81	6,136.50 15,262.81	6,351.00 15,485.11	6,421.00 15,554.25	6,386.00 15,519.68	6,713.00 15,764.50
5925	M S D Lawrence Township M S D Martinsville Schools		4,810.19	4,829.69	4,786.00	4,753.00	4,769.50	4,873.00	4,765.00	4,819.00	4,602.00	4,557.00	4,579.50	4,488.00
6590	M S D Mount Vernon	,	2,100.72	2,091.25	2,072.97	2,053.00	2,062.99	2,056.25	2,042.25	2,049.25	2,066.04	2,026.60	2,046.32	2,033.41
6600	M S D North Posey Co Schools		1,363.00	1,362.75	1,340.50	1,350.50	1,345.50	1,417.13	1,415.13	1,416.13	1,409.13	1,388.13	1,398.63	1,406.13
4860	M S D of New Durham Township		879.50	878.75	906.00	890.50	898.25	972.00	960.50	966.25	893.00	878.00	885.50	902.00
5340	M S D Perry Township		13,857.79	13,863.39	14,076.42	14,080.42	14,078.42	15,255.60	15,177.60	15,216.60	15,799.93	15,832.48	15,816.21	16,299.50
5350	M S D Pike Township		10,512.50	10,525.75	10,705.50	10,722.50	10,714.00	11,187.00	11,147.00	11,167.00	11,225.00	11,219.00	11,222.00	11,192.00
2960 0125	M S D Shakamak Schools M S D Southwest Allen County Schools		782.00 6,686.50	789.00 6,714.50	793.50 6,798.50	801.50 6,718.00	797.50 6,758.25	842.00 7,056.00	812.00 7,012.00	827.00 7,034.00	823.00 7,166.00	815.00 7,152.50	819.00 7,159.25	774.00 7,341.00
7615	M S D Southwest Allen County Schools M S D Steuben County		2,834.50	2,858.25	2,813.00	2,762.00	2,787.50	2,780.02	2,774.00	2,777.01	2,775.00	2,769.00	2,772.00	2,737.00
8050	M S D Wabash County Schools		2,093.00	2,085.25	2,131.50	2,109.00	2,120.25	2,137.00	2,177.00	2,157.00	2,038.00	2,078.00	2,058.00	2,112.50
8115	M S D Warren County	1,104.00	1,105.50	1,104.75	1,109.50	1,112.50	1,111.00	1,162.00	1,154.00	1,158.00	1,246.00	1,238.00	1,242.00	1,328.00
5360	M S D Warren Township		11,297.50	11,356.25	11,415.00	11,328.00	11,371.50	12,034.00	12,007.00	12,020.50	11,963.00	12,032.00	11,997.50	12,008.00
5370	M S D Washington Township		10,522.00	10,543.69	10,799.16	10,710.66	10,754.91	11,212.61	11,110.14	11,161.38	11,416.53	11,349.65	11,383.09	11,240.51
5375 5615	M S D Wayne Township Maconaquah School Corp		14,819.42 2,150.00	14,855.74 2,150.25	15,000.17 2,169.50	14,937.17 $2,167.67$	14,968.67 2,168.59	16,034.85 2,271.00	15,855.49 2,268.00	15,945.17 2,269.50	16,126.08 2,261.00	16,120.40 2,252.00	16,123.24 2,256.50	16,316.27 2,198.00
3995	Madison Consolidated Schools		2,150.00	2,150.25	2,782.00	2,757.78	2,769.89	2,787.02	2,776.22	2,781.62	2,771.45	2,746.38	2,758.92	2,664.08
-		,	,	,	,		,	,	,	y	,	,	,	,

		ENIONA E II	EN/2014	EN/0014	ENGOLF E II	TWO OLD	EWaate	EWOOLG E. II	EW2010	TW2010	EWOO15 E II	EWOO1E C	EW0015	EWaata E II
Corp	Corp Name	FY2014 Fall ADM	FY2014 Spring ADM	FY2014 Average ADM	FY2015 Fall ADM	FY2015 Spring ADM	FY2015 Average ADM	FY2016 Fall ADM	FY2016 Spring ADM	FY2016 Average ADM	FY2017 Fall ADM	FY2017 Spring	FY2017 erage ADM	FY2018 Fall ADM
2825	Madison-Grant United Sch Corp		1,275.50	1,281.50	1,222.50	1,218.00	1,220.25	1,252.00	1,233.00	1,242.50	1,191.00	1,180.00	1,185.50	1,157.00
8045	Manchester Community Schools	1,558.50	1,542.50	1,550.50	1,541.50	1,542.50	1,542.00	1,570.00	1,558.00	1,564.00	1,579.00	1,594.50	1,586.75	1,585.00
9915	Marion Academy							176.00	192.00	184.00	185.00	223.00	204.00	242.00
2865 9955	Marion Community Schools		3,523.00	3,560.25	3,529.51	3,432.50	3,481.01	3,563.00 116.00	3,579.00	3,571.00	3,593.00 174.00	3,614.00 180.00	3,603.50 177.00	3,510.00 181.00
9955 3640	Mays Community Academy Medora Community School Corp		258.00	254.75	239.50	234.50	237.00	214.00	113.00 229.00	114.50 221.50	192.00	200.00	196.00	175.00
4600	Merrillville Community School		6,472.09	6,506.46	6,388.88	6,455.81	6,422.35	6,697.66	6,677.86	6,687.76	6,499.22	6,559.85	6,529.54	6,389.81
4925	Michigan City Area Schools	5,684.00	5,613.50	5,648.75	5,468.50	5,437.00	5,452.75	5,599.00	5,558.00	5,578.50	5,560.00	5,515.00	5,537.50	5,444.00
2275	Middlebury Community Schools		4,187.04	4,206.15	4,296.35	4,249.81	4,273.08	4,554.52	4,529.04	4,541.78	4,580.66	4,528.05	4,554.36	4,573.70
6910	Milan Community Schools		1,127.00	1,137.00	1,153.50	1,141.50	1,147.50	1,126.00	1,123.50	1,124.75	1,150.00	1,150.00	1,150.00	1,158.00
3335 2855	Mill Creek Community Sch Corp Mississinewa Community School Corp		1,481.00 2,379.00	1,490.25 2,366.75	1,489.00 2,399.50	1,474.50 2,369.50	1,481.75 2,384.50	1,527.00 2,413.00	1,502.00 2,435.00	1,514.50 2,424.00	1,508.00 2,420.00	1,488.00 2,402.00	1,498.00 2,411.00	1,521.00 2,385.00
5085	Mitchell Community Schools		1,579.50	1,604.25	1,573.00	1,576.50	1,574.75	1,654.00	1,619.00	1,636.50	1,586.00	1,560.00	1,573.00	1,585.00
6820	Monroe Central School Corp		951.13	949.88	965.90	966.40	966.15	1,026.00	1,013.00	1,019.50	1,042.00	1,035.00	1,038.50	1,059.00
5740	Monroe County Com Sch Corp		10,213.00	10,249.25	10,328.00	10,275.00	10,301.50	10,801.00	10,727.00	10,764.00	10,847.00	10,721.50	10,784.25	10,769.00
5900	Monroe-Gregg School District		1,433.50	1,437.50	1,419.50	1,420.00	1,419.75	1,504.00	1,499.00	1,501.50	1,514.00	1,531.00	1,522.50	1,490.00
9590	Monument Lighthouse Charter School		567.50	589.75	-	-	-	-	-	-	-	-	-	-
5930 3135	Mooresville Con School Corp		4,305.00 3,399.00	4,341.25 3,420.75	4,265.50	4,239.00	4,252.25	4,487.00 3,678.00	4,434.00 3,749.00	4,460.50 3,713.50	4,442.00 3,832.00	4,426.00 3,824.00	4,434.00 3,828.00	4,367.00 3,982.00
1970	Mt Vernon Community Sch Corp Muncie Community Schools		6,100.50	6,177.50	3,436.00 5,821.00	3,459.00 5,748.00	3,447.50 5,784.50	5,865.00	5,760.00	5,812.50	5,620.00	5,553.00	5,586.50	5,114.00
9730	Neighbors New Vista High School		177.00	174.00	175.00	187.00	181.00	186.00	190.00	188.00	230.00	260.00	245.00	195.00
8305	Nettle Creek School Corp		1,087.00	1,091.25	1,061.00	1,067.00	1,064.00	1,115.76	1,098.88	1,107.32	1,106.56	1,088.14	1,097.35	1,077.56
2400	New Albany-Floyd Co Con Sch		10,872.04	10,849.48	10,904.94	10,886.17	10,895.56	11,339.02	11,326.18	11,332.60	11,363.33	11,303.45	11,333.39	11,453.57
3445	New Castle Community Sch Corp		3,307.50	3,326.50	3,313.50	3,292.50	3,303.00	3,321.00	3,293.00	3,307.00	3,244.00	3,215.00	3,229.50	3,109.00
9340	New Community School		200.00	194.75	225.00	220.50	222.75	212.00	202.00	207.00	147.00	9.010.00	73.50	9.009.64
4805 9930	New Prairie United School Corp Nexus Academy of Indianapolis		2,837.50 78.00	2,824.75 76.00	2,911.00 114.00	2,873.00 103.00	2,892.00 108.50	2,986.00 133.00	2,956.00 125.00	2,971.00 129.00	3,053.00 128.00	3,019.00 94.00	3,036.00 111.00	3,003.64 18.00
4255	Nineveh-Hensley-Jackson United		1,741.00	1,753.50	1,747.00	1,721.00	1,734.00	1,785.00	1,797.00	1,791.00	1,805.00	1,793.00	1,799.00	1,833.00
3070	Noblesville Schools		9,293.50	9,324.00	9,495.50	9,448.00	9,471.75	10,059.00	10,046.00	10,052.50	10,289.00	10,203.00	10,246.00	10,420.97
0025	North Adams Community Schools	1,696.00	1,687.50	1,691.75	1,678.50	1,691.00	1,684.75	1,785.00	1,778.00	1,781.50	1,759.50	1,740.50	1,750.00	1,721.00
6375	North Central Parke Con Sch Corp		1,223.00	1,216.00	1,212.50	1,180.00	1,196.25	1,246.00	1,231.00	1,238.50	1,232.00	1,205.00	1,218.50	1,196.00
1375	North Daviess Com Schools		1,118.00	1,120.00	1,112.00	1,106.00	1,109.00	1,171.00	1,164.00	1,167.50	1,166.00	1,177.00	1,171.50	1,210.00
2735 3180	North Gibson School Corp North Harrison Com School Corp		1,956.00 2,097.62	1,973.25 2,101.12	1,978.89 2,115.98	1,973.89 2,111.48	1,976.39 2,113.73	2,055.89 2,191.47	2,022.26 2,183.47	2,039.08 2,187.47	2,024.26 2,218.00	2,005.52 $2,200.47$	2,014.89 2,209.24	2,012.26 2,198.94
7515	North Judson-San Pierre Sch Corp		1,149.86	1,153.48	1,117.50	1,120.50	1,119.00	1,056.00	1,036.00	1,046.00	1,023.00	1,050.50	1,036.75	1,028.26
4315	North Knox School Corp		1,264.50	1,276.75	1,301.00	1,284.50	1,292.75	1,309.00	1,298.50	1,303.75	1,334.50	1,321.00	1,327.75	1,346.00
5075	North Lawrence Com Schools		4,843.28	4,880.35	4,828.52	4,758.86	4,793.69	4,946.17	4,928.18	4,937.18	4,869.90	4,863.66	4,866.78	4,841.29
5620	North Miami Community Schools		933.00	929.00	915.50	888.50	902.00	910.00	907.00	908.50	914.00	909.00	911.50	889.00
5835	North Montgomery Com Sch Corp		1,853.55	1,852.30	1,859.00	1,853.60	1,856.30	1,881.05	1,870.00	1,875.53	1,861.00	1,905.00	1,883.00	1,868.11
5945 6715	North Newton School Corp		1,388.50	1,399.25	1,369.50	1,357.14	1,363.32 1,452.00	1,349.00	1,341.00	1,345.00	1,404.00	1,385.00	1,394.50	1,376.00
6715 7385	North Putnam Community Schools North Spencer County Sch Corp		1,495.00 1,830.50	1,489.75 1,834.00	1,455.50 1,828.50	1,448.50 1,826.50	1,452.00	1,436.00 1,897.66	1,425.00 1,895.65	1,430.50 1,896.66	1,427.00 1,923.00	1,440.00 1,905.00	1,433.50 1,914.00	1,375.00 1,914.51
8010	North Vermillion Com Sch Corp		695.50	699.00	678.50	696.50	687.50	746.00	752.00	749.00	754.00	742.00	748.00	763.00
3295	North West Hendricks Schools		1,849.50	1,850.25	1,808.50	1,794.50	1,801.50	1,886.00	1,886.00	1,886.00	1,874.00	1,871.00	1,872.50	1,899.00
8515	North White School Corp		804.00	805.00	808.00	796.50	802.25	854.00	838.00	846.00	862.00	857.00	859.50	882.00
2040	Northeast Dubois Co Sch Corp		900.50	910.50	864.00	868.00	866.00	879.00	866.00	872.50	849.00	845.00	847.00	833.00
7645	Northeast School Corp		1,207.00	1,222.00	876.50	901.50	889.00	923.00	913.00	918.00	864.00	858.00	861.00	853.00
8375 8435	Northeastern Wayne Schools Northern Wells Com Schools		1,179.50 2,257.38	1,191.50 2,276.30	1,192.50 2,291.86	1,194.00 2,247.61	1,193.25 2,269.74	1,262.00 2,398.30	1,273.00 2,376.85	1,267.50 2,387.58	1,289.00 2,418.66	1,295.00 2,409.77	1,292.00 2,414.22	1,265.00 2,463.42
0225	Northwest Allen County Schools		6,568.49	6,589.99	6,720.02	6,698.52	6,709.27	7,124.96	7,090.96	7,107.96	7,341.98	7,295.98	7,318.98	7,540.96
7350	Northwestern Con School Corp		1,357.00	1,353.25	1,321.00	1,328.50	1,324.75	1,413.00	1,409.00	1,411.00	1,424.00	1,440.00	1,432.00	1,460.00
3470	Northwestern School Corp		1,669.50	1,672.75	1,704.00	1,700.50	1,702.25	1,765.00	1,748.00	1,756.50	1,813.00	1,819.00	1,816.00	1,829.03
5625	Oak Hill United School Corp		1,557.89	1,560.45	1,592.27	1,593.27	1,592.77	1,681.24	1,670.27	1,675.76	1,703.43	1,673.86	1,688.65	1,716.16
9640	Options Charter Sch - Noblesville		168.00	166.50	180.00	192.00	186.00	203.00	210.00	206.50	200.00	224.00	212.00	281.00
9325	Options Charter School - Carmel		162.00	164.50	180.00	180.00	180.00	188.00	184.00	186.00	175.00	197.00	186.00	179.00
7495 6145	Oregon-Davis School Corp Orleans Community Schools		583.50 834.50	586.75 826.25	589.50 809.00	576.00 799.50	582.75 804.25	609.00 827.00	596.00 808.00	602.50 817.50	595.00 810.00	575.00 800.00	585.00 805.00	555.00 824.00
9720	Padua Academy		212.00	216.00	229.00	223.00	226.00	-	-	-	-	-	-	-
6155	Paoli Community School Corp		1,523.00	1,539.50	1,525.00	1,504.50	1,514.75	1,489.00	1,419.00	1,454.00	1,443.00	1,427.00	1,435.00	1,416.27
9680	Paramount School of Excellence Inc		465.00	481.00	575.50	556.00	565.75	649.50	614.00	631.75	696.00	654.00	675.00	762.00
7175	Penn-Harris-Madison Sch Corp		10,128.63	10,158.95	10,224.57	10,214.53	10,219.55	10,667.77	10,685.19	10,676.48	10,716.06	10,707.59	10,711.83	11,148.37
6325 5635	Perry Central Com Schools Corp		1,102.50 2,022.12	1,104.75	1,109.50	1,116.00	1,112.75	1,183.00	1,178.00	1,180.50	1,207.00	1,204.00 2,022.24	1,205.50	1,185.00
9925	Peru Community Schools Phalen Ldrshp Acad - IN Inc		2,022.12 107.00	2,036.37 109.50	2,044.68 244.50	2,021.00 227.00	2,032.84 235.75	2,085.18 326.00	2,063.00 302.00	2,074.09 314.00	2,033.18 314.00	2,022.24 273.00	2,027.71 293.50	2,031.78 272.50
	Baronp Hour III III	112.00	1000	100.00	211.00		2000	320.00	552.50	011.00	011.00	2.0.00	_00.00	

Corp	Corp Name	FY2014 Fall ADM	FY2014 Spring ADM	FY2014 Average ADM	FY2015 Fall ADM	FY2015 Spring ADM	FY2015 Average ADM	FY2016 Fall ADM	FY2016 Spring ADM	FY2016 Average ADM	FY2017 Fall ADM	FY2017 Spring	FY2017 verage ADM	FY2018 Fall ADM
6445	Pike County School Corp		1,821.50	1,832.75	1,808.00	1,805.50	1,806.75	1,868.00	1,830.00	1,849.00	1,829.00	1,826.00	1,827.50	1,752.00
0775	Pioneer Regional School Corp		912.50	911.00	894.50	875.00	884.75	919.95	918.11	919.03	918.00	923.00	920.50	959.52
3330	Plainfield Community Sch Corp		4,899.50	4,922.50	5,027.00	5,005.50	5,016.25	5,254.00	5,199.00	5,226.50	5,343.00	5,325.00	5,334.00	5,421.00
5485 6550	Plymouth Community School Corp Portage Township Schools		3,536.39 7,680.00	3,544.65 7,672.00	3,589.28 7,568.50	3,566.34 7,602.50	3,577.81 7,585.50	3,663.00 7,779.00	3,629.07 7,697.00	3,646.04 7,738.00	3,598.61 7,721.00	3,591.74 7,612.00	3,595.18 7,666.50	3,511.64 7,656.00
6520	Porter Township School Corp		1,418.00	1,424.50	1,371.50	1,371.50	1,371.50	1,389.00	1,388.00	1,388.50	1,341.00	1,357.00	1,349.00	1,388.00
4515	Prairie Heights Com Sch Corp	1,339.00	1,316.50	1,327.75	1,266.50	1,253.50	1,260.00	1,289.00	1,280.00	1,284.50	1,279.00	1,274.00	1,276.50	1,299.00
6825	Randolph Central School Corp		1,468.50	1,475.75	1,467.00	1,444.00	1,455.50	1,517.00	1,501.00	1,509.00	1,499.00	1,488.00	1,493.50	1,474.00
6835	Randolph Eastern School Corp		843.50	848.50	873.50	865.50	869.50	876.50	852.50	864.50	850.00	860.00	855.00	870.00
6805 9690	Randolph Southern School Corp Renaissance Academy Charter		488.50 196.00	487.25 201.25	466.00 221.00	474.50 213.00	470.25 217.00	507.00 250.00	510.00 245.00	508.50 247.50	523.00 246.00	512.00 244.00	517.50 245.00	542.00 258.00
3815	Rensselaer Central School Corp		1,559.08	1,563.34	1,561.47	1,534.01	1,547.74	1,571.75	1,569.36	1,570.56	1,587.53	1,569.82	1,578.68	1,552.16
5705	Richland-Bean Blossom C S C		2,585.50	2,589.00	2,678.00	2,652.50	2,665.25	2,780.00	2,768.00	2,774.00	2,730.00	2,721.00	2,725.50	2,735.50
8385	Richmond Community Schools		4,787.14	4,800.39	4,775.89	4,729.39	4,752.64	4,869.27	4,775.27	4,822.27	4,731.00	4,640.00	4,685.50	4,691.00
6080	Rising Sun-Ohio Co Com		798.50	807.25	783.50	766.00	774.75	753.00	758.00	755.50	770.00	784.00	777.00	796.00
4590 2645	River Forest Community Sch Corp Rochester Community Sch Corp		1,393.00 1,741.40	1,398.75 1,759.95	1,408.00 1,797.19	1,381.00 1,765.63	1,394.50 1,781.41	1,498.00 1,796.00	1,500.00 1,807.05	1,499.00 1,801.53	1,532.00 1,821.32	1,564.00 1,823.32	1,548.00 1,822.32	1,632.00 1,759.24
2645 9875	Rock Creek Community Academy		451.50	449.25	489.50	486.50	488.00	493.00	484.00	488.50	507.00	485.00	496.00	462.00
1180	Rossville Con School District	950.63	952.50	951.57	983.50	979.00	981.25	1,014.00	1,009.00	1,011.50	996.00	996.00	996.00	982.00
9465	Rural Community Schools Inc	128.00	126.00	127.00	136.50	142.00	139.25	153.00	147.00	150.00	166.00	173.00	169.50	176.00
6995	Rush County Schools		2,370.82	2,373.07	2,308.84	2,272.76	2,290.80	2,202.26	2,175.00	2,188.63	2,089.00	2,083.00	2,086.00	2,069.00
8205	Salem Community Schools		1,863.50	1,862.50	1,852.50	1,837.00	1,844.75	1,967.94	1,952.94	1,960.44	1,909.94	1,921.94	1,915.94	1,892.47
4670 4710	School City of East Chicago School City of Hammond		4,310.50 12,345.00	4,358.75 12,388.64	4,336.00 12,546.00	4,213.00 12,553.50	4,274.50 12,549.75	4,476.00 13,135.00	4,421.00 13,006.00	4,448.50 13,070.50	4,421.00 13,142.00	4,421.00 13,098.00	4,421.00 13,120.00	4,204.00 13,064.00
4730	School City of Halimond School City of Hobart		3,900.50	3,890.25	3,893.50	3,885.50	3,889.50	4,057.07	4,063.07	4,060.07	4,002.42	3,966.42	3,984.42	4,005.43
7200	School City of Mishawaka		4,812.50	4,825.00	4,742.00	4,676.53	4,709.27	4,985.00	4,968.00	4,976.50	5,124.00	5,096.00	5,110.00	5,183.00
4720	School Town of Highland		3,105.00	3,120.75	3,096.50	3,083.00	3,089.75	3,165.00	3,141.00	3,153.00	3,189.00	3,158.00	3,173.50	3,242.00
4740	School Town of Munster		3,944.50	3,948.25	3,882.02	3,886.02	3,884.02	3,895.28	3,904.28	3,899.78	3,948.01	3,962.00	3,955.01	3,999.02
5400 7230	School Town of Speedway Scott County School District 1	1,614.50 1,181.00	1,610.00 1,197.00	1,612.25 1,189.00	1,668.50 1,207.00	1,659.50	1,664.00 1,204.25	1,718.00 1,213.00	1,686.00 1,181.00	1,702.00 1,197.00	1,803.00 1,175.00	1,796.00 1,150.00	1,799.50 1,162.50	1,855.00 1,195.00
7255	Scott County School District 1 Scott County School District 2		2,543.00	2,562.50	2,520.00	1,201.50 2,515.00	2,517.50	2,607.00	2,637.00	2,622.00	2,677.00	2,677.00	2,677.00	2,652.00
9485	SE Neighborhood Sch of Excellence		375.50	380.75	441.00	436.00	438.50	490.00	497.00	493.50	550.00	541.00	545.50	596.00
9985	Seven Oaks Classical School		-	-	-	-	-	-	-	-	161.00	166.00	163.50	223.00
3675	Seymour Community Schools		4,026.00	4,048.25	4,310.50	4,280.00	4,295.25	4,591.00	4,559.00	4,575.00	4,668.00	4,623.00	4,645.50	4,665.00
7285 7365	Shelby Eastern Schools		1,217.00	1,226.00	1,215.50	1,202.00	1,208.75	1,225.00	1,207.00	1,216.00	1,173.00	1,177.00	1,175.00	1,131.50
3435	Shelbyville Central Schools Shenandoah School Corporation		3,732.00 1,357.00	3,745.75 1,347.75	3,733.50 1,332.50	3,732.50 1,335.50	3,733.00 1,334.00	3,856.16 1,394.00	3,856.50 1,399.00	3,856.33 1,396.50	3,917.50 1,393.00	3,897.00 1,407.00	3,907.25 1,400.00	3,828.00 1,407.00
3055	Sheridan Community Schools		1,014.00	1,012.75	1,016.50	1,016.00	1,016.25	1,038.00	1,036.00	1,037.00	1,032.00	1,031.00	1,031.50	1,083.00
5520	Shoals Community School Corp	561.50	565.00	563.25	553.50	540.00	546.75	577.00	579.00	578.00	579.00	574.00	576.50	572.00
9315	Signature School Inc		323.00	326.50	330.00	325.00	327.50	347.00	343.00	345.00	363.00	351.00	357.00	366.00
9760	Smith Academy for Excellence		83.00	85.50	65.00	79.00	72.00	90.00	88.00	89.00	73.00	73.00	73.00	75.00
8625 0035	Smith-Green Community Schools South Adams Schools		1,137.00 1,212.76	1,143.75 1,250.51	1,151.84 1,258.76	1,154.84 1,171.40	1,153.34 1,215.08	1,195.50 1,254.90	1,182.38 1,209.41	1,188.94 1,232.16	1,196.00 1,285.52	1,186.00 1,234.39	1,191.00 1,259.96	1,182.00 1,223.79
7205	South Bend Community Sch Corp		17,913.58	17,954.33	17,717.33	17,669.25	17,693.29	17,649.02	17,450.56	17,549.79	17,222.57	17,095.57	17,159.07	16,801.73
4940	South Central Com School Corp		901.00	911.00	899.50	906.50	903.00	914.00	918.00	916.00	937.00	937.00	937.00	919.00
1600	South Dearborn Com School Corp		2,645.50	2,637.00	2,551.00	2,520.00	2,535.50	2,582.00	2,556.00	2,569.00	2,505.00	2,482.00	2,493.50	2,449.00
2765	South Gibson School Corp		1,921.44	1,919.93	1,890.80	1,888.29	1,889.55	1,953.27	1,929.27	1,941.27	1,967.09	1,966.27	1,966.68	2,009.54
3190 3415	South Harrison Com Schools South Henry School Corp		2,942.35 776.50	2,939.39 773.00	2,957.94 759.50	2,936.44 756.00	2,947.19 757.75	3,042.00 788.00	2,995.48 801.00	3,018.74 794.50	3,002.35 830.00	3,008.43 832.00	3,005.39 831.00	3,020.76 814.00
4325	South Knox School Corp		1,157.00	1,155.25	1,181.50	1,181.00	1,181.25	1,216.00	1,216.00	1,216.00	1,244.00	1,251.00	1,247.50	1,252.00
5255	South Madison Com Sch Corp		4,327.50	4,349.75	4,400.00	4,341.50	4,370.75	4,593.00	4,520.00	4,556.50	4,486.00	4,491.00	4,488.50	4,466.00
5845	South Montgomery Com Sch Corp		1,651.50	1,668.50	1,617.00	1,589.00	1,603.00	1,676.00	1,667.00	1,671.50	1,684.00	1,669.00	1,676.50	1,639.00
5995	South Newton School Corp		845.50	845.00	851.50	840.00	845.75	890.00	906.00	898.00	853.00	857.00	855.00	881.27
6705	South Putnam Community Schools		1,117.00	1,105.25	1,112.00	1,111.50	1,111.75	1,136.00	1,143.00	1,139.50	1,138.43	1,143.30	1,140.87	1,123.00
6865 7445	South Ripley Com Sch Corp South Spencer County Sch Corp		1,110.00 1,247.54	1,109.75 1,252.10	1,135.28 1,246.57	1,132.28 1,228.14	1,133.78 1,237.36	1,181.54 1,228.52	1,170.54 1,212.57	1,176.04 1,220.55	1,133.00 1,202.38	1,149.00 1,192.45	1,141.00 1,197.42	1,182.00 1,213.95
8020	South Vermillion Com Sch Corp		1,704.50	1,721.75	1,679.50	1,649.50	1,664.50	1,704.00	1,689.00	1,696.50	1,711.00	1,682.00	1,696.50	1,707.00
2100	Southeast Dubois Co Sch Corp		1,257.64	1,259.64	1,229.42	1,221.78	1,225.60	1,272.39	1,276.26	1,274.33	1,245.65	1,253.65	1,249.65	1,278.00
2455	Southeast Fountain School Corp		1,099.50	1,106.50	1,093.00	1,081.50	1,087.25	1,091.00	1,090.00	1,090.50	1,071.00	1,057.00	1,064.00	1,034.00
0815	Southeastern School Corp		1,332.00	1,347.25	1,347.00	1,345.00	1,346.00	1,384.00	1,392.00	1,388.00	1,343.00	1,320.00	1,331.50	1,311.25
3115 8425	Southern Hancock Co Com Sch Corp Southern Wells Com Schools		3,108.50 832.00	3,112.75 827.50	3,185.50 823.50	3,201.00 816.50	3,193.25 820.00	3,352.50 842.00	3,350.00 834.00	3,351.25 838.00	3,439.50 842.00	3,433.50 829.00	3,436.50 835.50	3,586.00 878.11
2110	Southern Wens Com Schools Southwest Dubois Co Sch Corp		1,675.50	1,677.75	1,693.00	1,676.50	1,684.75	1,759.00	1,722.00	1,740.50	1,731.00	1,727.00	1,729.00	1,727.00
6260	Southwest Parke Com Sch Corp		949.50	950.75	936.00	924.50	930.25	1,000.00	984.00	992.00	1,024.00	1,009.00	1,016.50	1,000.00

		TWO SEA OF III	TWIGOIL	TW1204 /		TW1004.	TTV004.5	TWO SEE THE	******	******		TT1004 T G		TWO SECTION
Corp	Corp Name	FY2014 Fall ADM	FY2014 Spring ADM	Average ADM	FY2015 Fall ADM	FY2015 Spring ADM	FY2015 Average ADM	FY2016 Fall ADM	FY2016 Spring ADM	FY2016 Average ADM	FY2017 Fall ADM	FY2017 Spring	FY2017 verage ADM	FY2018 Fall ADM
7715	Southwest School Corp		1,656.00	1,659.25	1,720.00	1,704.50	1,712.25	1,752.00	1,724.00	1,738.00	1,718.00	1,683.00	1,700.50	1,698.00
7360	Southwestern Con Sch Shelby Co	599.00	601.50	600.25	606.00	613.00	609.50	612.00	612.00	612.00	583.00	581.00	582.00	584.00
4000	Southwestern-Jefferson Co Con		1,261.50	1,261.50	1,274.00	1,282.00	1,278.00	1,376.00	1,363.00	1,369.50	1,322.00	1,318.00	1,320.00	1,333.00
6195	Spencer-Owen Community Schools		2,499.71	2,512.46	2,472.71	2,412.21	2,442.46	2,499.42	2,492.42	2,495.92	2,485.42	2,482.44	2,483.93	2,452.65
6160 9980	Springs Valley Com School Corp Steel City Academy/Global Leadership Acad		872.50	885.50	864.50	852.50	858.50	875.00	879.00	877.00	855.00 155.00	843.00 137.00	849.00 146.00	858.00 301.00
9960	Success Academy Primary School		-	-	-	-	-	443.00	425.00	434.00	480.00	476.00	478.00	647.00
1560	Sunman-Dearborn Com Sch Corp		3,852.50	3,861.25	3,757.00	3,756.00	3,756.50	3,866.00	3,836.00	3,851.00	3,813.00	3,773.00	3,793.00	3,793.00
7775	Switzerland County School Corp		1,398.50	1,404.25	1,436.50	1,415.50	1,426.00	1,519.00	1,488.00	1,503.50	1,486.00	1,476.50	1,481.25	1,459.00
3460	Taylor Community School Corp		1,167.63	1,167.87	1,140.50	1,128.50	1,134.50	1,189.00	1,201.00	1,195.00	1,253.00	1,211.00	1,232.00	1,268.00
6350	Tell City-Troy Twp School Corp		1,420.00	1,425.75	1,422.00	1,394.00	1,408.00	1,459.00	1,470.50	1,464.75	1,479.37	1,454.37	1,466.87	1,423.87
9460 9740	Thea Bowman Leadership Academy Thurgood Marshall Leadership Academy		1,385.50 108.50	1,386.50 107.50	1,263.50 100.50	1,246.00 95.00	1,254.75 97.75	1,266.00 120.00	1,262.00 130.00	1,264.00 125.00	1,181.00 158.00	1,139.00 154.50	1,160.00 156.25	1,099.00 156.00
9350	Timothy L Johnson Academy		277.50	280.25	216.00	211.50	213.75	293.00	284.00	288.50	313.00	302.00	307.50	314.00
9940	Tindley Collegiate Academy		285.00	295.50	350.00	333.00	341.50	318.00	306.00	312.00	270.00	263.00	266.50	214.00
9425	Tindley Genesis Academy		-	-	-	-	-	154.00	144.00	149.00	217.00	204.00	210.50	253.00
9745	Tindley Preparatory Academy	288.00	270.00	279.00	300.00	281.00	290.50	223.00	197.00	210.00	190.00	183.00	186.50	144.00
9945	Tindley Renaissance Academy		250.50	249.25	457.50	455.00	456.25	404.00	400.00	402.00	548.00	515.00	531.50	498.00
9430	Tindley Summit Academy		-	-	143.50	140.00	141.75	297.00	285.00	291.00	315.00	270.00	292.50	279.00
7865 4445	Tippecanoe School Corp Tippecanoe Valley School Corp		11,950.26 1,883.50	11,994.09 1,897.06	12,144.40 1,897.52	12,045.48 1,885.60	12,094.94 1,891.56	12,994.84 1,898.52	12,879.70 1,870.30	12,937.27 1,884.41	13,323.35 1,847.08	13,165.94 1.812.38	13,244.65 1.829.73	13,524.36 1,846.23
7945	Tipton Community School Corp		1,674.00	1,671.75	1,712.00	1,721.00	1,716.50	1,716.50	1,693.50	1,705.00	1,642.00	1,625.00	1,633.50	1,552.00
7935	Tri-Central Community Schools		800.50	802.50	804.00	793.00	798.50	809.73	808.73	809.23	775.00	767.00	771.00	751.13
8535	Tri-County School Corp		721.68	722.43	692.62	699.62	696.12	742.85	745.42	744.14	725.43	712.43	718.93	720.00
4645	Tri-Creek School Corp	3,375.00	3,362.00	3,368.50	3,303.00	3,278.00	3,290.50	3,320.01	3,313.01	3,316.51	3,309.01	3,281.01	3,295.01	3,288.78
5495	Triton School Corporation		928.00	931.25	906.50	913.50	910.00	918.00	910.00	914.00	899.00	911.00	905.00	909.13
4915	Tri-Township Cons School Corp		361.00	356.50	377.00	380.00	378.50	398.00	389.00	393.50	383.02	379.02	381.02	367.00
8565 7950	Twin Lakes School Corp Union Co-Clg Corner Joint Sch Dist		2,349.00 1,412.50	2,359.25 1,418.75	2,310.00 1,397.50	2,256.00 1,401.50	2,283.00 1,399.50	2,397.00 1,422.00	2,377.00 1,439.00	2,387.00 1,430.50	2,341.00 1,411.00	2,351.00 1,397.00	2,346.00 1,404.00	2,391.00 1,355.00
6795	Union School Corporation		368.56	363.78	323.50	312.00	317.75	237.00	254.00	245.50	254.00	285.00	269.50	804.00
6530	Union Township School Corp		1,505.00	1,498.25	1,486.50	1,480.50	1,483.50	1,504.00	1,499.00	1,501.50	1,467.00	1,465.00	1,466.00	1,452.00
7215	Union-North United School Corp		1,092.50	1,094.75	1,070.00	1,056.50	1,063.25	1,102.00	1,103.00	1,102.50	1,116.00	1,145.00	1,130.50	1,181.00
9480	University Heights Preparatory Acd	227.00	234.00	230.50	193.00	184.00	188.50	-	-	-	-	-	-	-
6560	Valparaiso Community Schools		6,144.67	6,172.33	6,046.52	6,009.15	6,027.84	6,166.57	6,149.90	6,158.24	6,253.40	6,238.23	6,245.82	6,278.25
9360	Veritas Academy		110.00	114.75	122.00	117.50	119.75	129.00	134.00	131.50	90.00	75.00	82.50	-
8030 4335	Vigo County School Corp Vincennes Community Sch Corp		14,481.93 2,541.00	14,592.16	14,486.02 2,595.00	14,596.02 2,539.00	14,541.02 2,567.00	14,907.00 2,642.00	14,693.48 2,606.00	14,800.24 2,624.00	14,710.00 2,675.00	14,397.00 2,673.00	14,553.50 2,674.00	14,474.00 2,693.00
9935	Vincennes Community Sch Corp Vision Academy		2,541.00	2,541.50	2,595.00	2,539.00	2,567.00	366.00	347.00	356.50	446.00	418.00	432.00	2,695.00 446.00
8060	Wabash City Schools		1,407.50	1,387.75	1,384.50	1,355.50	1,370.00	1,398.50	1,394.00	1,396.25	1,497.00	1,479.00	1,488.00	1,520.00
2285	Wa-Nee Community Schools	2,978.57	2,960.50	2,969.54	2,983.23	2,959.23	2,971.23	3,036.44	2,986.44	3,011.44	3,037.80	3,046.80	3,042.30	3,059.44
8130	Warrick County School Corp	9,606.50	9,567.50	9,587.00	9,687.50	9,660.00	9,673.75	10,130.98	10,114.00	10,122.49	10,228.00	10,130.00	10,179.00	10,197.51
4415	Warsaw Community Schools		6,861.63	6,847.31	6,818.74	6,785.80	6,802.27	7,034.03	7,011.20	7,022.62	6,993.64	6,926.50	6,960.07	6,971.20
1405	Washington Com Schools		2,437.30	2,442.69	2,482.46	2,462.96	2,472.71	2,562.93	2,544.79	2,553.86	2,591.37	2,579.73	2,585.55	2,602.06
4345 1885	Wawasee Community School Corp Wes-Del Community Schools		2,959.01 836.00	2,966.27 834.00	3,039.20 831.00	3,019.88 829.00	3,029.54 830.00	3,145.04 862.00	3,103.34 851.00	3,124.19 856.50	3,039.52 830.00	3,045.52 831.00	3,042.52 830.50	3,027.10 885.00
6630	West Central School Corp		799.98	803.23	841.50	825.00	833.25	815.48	822.48	818.98	825.00	804.00	814.50	775.00
0940	West Clark Community Schools		4,403.22	4,406.97	4,501.82	4,492.32	4,497.07	4,708.70	4,682.20	4,695.45	4,686.56	4,664.12	4,675.34	4,683.00
7875	West Lafayette Com School Corp	2,051.00	2,043.50	2,047.25	2,061.50	2,076.00	2,068.75	2,175.50	2,187.00	2,181.25	2,262.00	2,261.50	2,261.75	2,317.50
6065	West Noble School Corporation		2,386.39	2,399.73	2,388.67	2,341.28	2,364.98	2,427.84	2,389.40	2,408.62	2,385.00	2,369.00	2,377.00	2,377.47
8220	West Washington School Corp		801.50	813.50	780.65	788.00	784.33	797.00	787.00	792.00	790.00	796.00	793.00	795.00
0615 3490	Western Boone Co Com Sch Dist Western School Corp		1,652.50 2,527.50	1,655.25 $2,534.25$	1,609.50 2,514.50	1,603.50 2,516.50	1,606.50 2,515.50	1,662.00 2,652.00	1,672.00 2,629.00	1,667.00 2,640.50	1,664.00 2,649.00	1,639.00 2,631.00	1,651.50 2,640.00	1,665.00 2,629.00
8355	Western School Corp Western Wayne Schools		2,527.50 969.00	2,534.25 963.00	2,514.50 944.50	929.50	2,515.50 937.00	2,652.00 974.00	982.00	2,640.50 978.00	2,649.00 965.00	976.00	2,640.00 970.50	2,629.00 953.00
3030	Westfield-Washington Schools		6,425.68	6,424.93	6,567.06	6.570.06	6,568.56	7,164.10	7,154.07	7,159.09	7,510.05	7.548.05	7,529.05	7,834.05
4525	Westview School Corporation		2,210.00	2,216.75	2,185.50	2,166.50	2,176.00	2,255.00	2,243.00	2,249.00	2,237.00	2,222.00	2,229.50	2,207.00
2980	White River Valley Sch Dist		779.50	778.00	744.50	739.00	741.75	770.00	790.00	780.00	766.00	767.00	766.50	769.00
4760	Whiting School City		1,102.50	1,102.25	1,108.50	1,085.50	1,097.00	1,094.00	1,094.00	1,094.00	1,158.00	1,147.00	1,152.50	1,162.00
4455	Whitko Community School Corp		1,547.00	1,564.00	1,470.50	1,481.80	1,476.15	1,496.00	1,491.00	1,493.50	1,435.00	1,436.00	1,435.50	1,348.00
8665	Whitley Co Cons Schools		3,296.00	3,324.00	3,333.00	3,305.00	3,319.00	3,448.00	3,445.00	3,446.50	3,462.00	3,467.00	3,464.50	3,537.00
9845 1910	Xavier School of Excellence Yorktown Community Schools		293.50 2,297.00	302.50 2,305.75	272.00 2,377.50	265.00 2,381.50	268.50 2,379.50	248.00 2,483.00	229.00 2,460.00	238.50 $2,471.50$	215.00 2,548.00	194.00 2,525.00	204.50 2,536.50	191.00 2,597.00
0630	Zionsville Community Schools		5,856.49	2,305.75 5,845.96	5,963.06	2,381.50 5,956.29	5,959.68	6,426.85	6,407.07	6,416.96	6,610.94	2,525.00 6,625.55	6,618.25	6,796.02
9030	Otwell Miller Academy Charter School			-	5,505.00		5,555.00 -	0,420.00	-	0,410.30	0,010.34		- 0,010.25	58.00
	ons Career Academy HS Virtual Charter School		-	-	-	-	-	-	-	-	-	-	-	68.00

		FY2014 Fall	FY2014	FY2014	FY2015 Fall	FY2015	FY2015	FY2016 Fall	FY2016	FY2016	FY2017 Fall	FY2017 Spring	FY2017	FY2018 Fall
Corp	Corp Name	ADM	Spring ADM	Average ADM	ADM	Spring ADM	Average ADM	ADM	Spring ADM	Average ADM	ADM	ADM A	Average ADM	ADM
9045	Phalen Academy MS Charter School	-	-	-	-	-	-	-	-	-	-	-	-	120.00
9150	Circle City Preparatory Academy	-	-	-	-	-	-	-	-	-	-	-	-	78.00
9155	Indiana Virtual Pathways Academy	-	-	-	-	-	-	-	-	-	-	-	-	2,972.00
	Statowida	989 696 28	982 965 11	986 330 70	988 647 02	982 388 84	985 517 93	1 024 916 24	1 020 006 00	1 022 461 12	1 027 134 65	1 022 221 38	1 024 678 02	1 030 851 32

Appendix B: FY2014 State Tuition Support by School Corporation

		TITTO A A D			FY2014 Special	FY2014 Career	TTT 2 2 4 TT	FY2014 State
	G N	FY2014 Basic	FY2014	Kindergarten	Education		FY2014 Honors	Tuition
Corp	Corp Name		Complexity Grant	Grant		Education Grant	Grant	Support
9545	21st Century Charter Sch of Gary	\$2,911,364	\$1,469,354	\$138,312	\$62,444	\$17,550	\$3,000	\$4,602,024
0015	Adams Central Community Schools	\$5,349,454	\$726,995	\$246,024	\$545,220	\$157,450	\$40,000	\$7,065,143
5265	Alexandria Com School Corp	\$7,156,010	\$1,725,135	\$261,936	\$697,005	\$47,775	\$33,000	\$9,920,861
5275	Anderson Community School Corp	\$30,400,087	\$13,025,515	\$1,559,376	\$4,973,424	\$536,500	\$89,000	\$50,583,902
9790	Anderson Preparatory Academy	\$3,979,599	\$1,310,079	\$128,520	\$410,113	\$0	\$12,000	\$5,840,311
9715	Andrew Academy	\$985,383	\$451,969	\$100,368	\$27,580	\$0	\$0 co	\$1,565,300
9615	Andrew J Brown Academy	\$2,844,202	\$1,602,994	\$205,632	\$133,772	\$0	\$0	\$4,786,600
5470	Argos Community Schools	\$2,690,775	\$622,913	\$101,592	\$288,269	\$103,000	\$15,000	\$3,821,549
9685	Aspire Charter Academy	\$3,447,371	\$1,744,336	\$210,528	\$193,110	\$0	\$0	\$5,595,345
2435	Attica Consolidated Sch Corp	\$3,528,246	\$826,638	\$129,744	\$425,039	\$86,050	\$14,000	\$5,009,717
3315	Avon Community School Corp	\$39,133,485	\$4,727,366	\$1,526,328	\$3,704,188	\$897,725	\$243,000	\$50,232,092
1315	Barr-Reeve Com Schools Inc	\$3,313,668	\$313,141	\$194,616	\$201,834	\$93,600	\$18,000	\$4,134,859
$0365 \\ 6895$	Bartholomew Con School Corp	\$48,941,758	\$10,243,492	\$2,084,472	\$4,762,101	\$1,453,750	\$342,000	\$67,827,573
	Batesville Community Sch Corp	\$9,468,179	\$1,228,977	\$390,456	\$805,555	\$258,000	\$76,000	\$12,227,167
2260	Baugo Community Schools	\$8,581,724	\$1,767,828	\$315,792	\$682,050	\$194,600	\$41,000	\$11,582,994
9830	Beacon Academy	\$150,949	\$32,194	\$0	\$53,608	\$0	\$0	\$236,751
5380	Beech Grove City Schools Benton Community School Corp	\$12,715,527	\$4,138,905	\$578,952	\$1,611,767	\$990,375	\$28,000	\$20,063,526
0395		\$8,368,403	\$1,925,346	\$347,616	\$1,451,821	\$167,825	\$38,000	\$12,299,011
0515	Blackford County Schools	\$8,094,973	\$2,195,013	\$358,632	\$790,969	\$152,975	\$44,000	\$11,636,562
2920	Bloomfield School District	\$4,066,206	\$834,534	\$160,344	\$272,421	\$106,600	\$28,000	\$5,468,105
3405	Blue River Valley Schools	\$2,724,976	\$517,823	\$111,384	\$235,115	\$92,150	\$14,000	\$3,695,448
5480	Bremen Public Schools	\$6,485,490	\$1,360,661	\$269,280	\$582,935	\$251,550	\$39,000	\$8,988,916
$0670 \\ 3305$	Brown County School Corporation Brownsburg Community Sch Corp	\$8,949,117	\$2,324,087	\$331,704	\$1,674,106	\$159,800	\$48,000	\$13,486,814
	Brownstown Cnt Com Sch Corp	\$34,252,651	\$3,963,007	\$1,470,024	\$3,379,794	\$731,225	\$258,000	\$44,054,701
3695	-	\$7,274,990	\$1,558,303	\$277,848	\$732,111	\$277,950	\$47,000	\$10,168,202
9620	Burris Laboratory School	\$2,865,098	\$358,964	\$105,264	\$246,321	\$0	\$24,000	\$3,599,647
3455	C A Beard Memorial School Corp	\$5,703,661	\$1,295,662	\$232,560	\$756,856	\$161,600	\$30,000	\$8,180,339
9725	Canaan Community Academy	\$498,430	\$109,813	\$51,408	\$109,967	\$0	\$0 \$5,000	\$769,618
6340	Cannelton City Schools Career Academy at South Bend	\$1,115,361	\$379,959	\$34,272	\$157,656	\$1,050	\$5,000	\$1,693,298 \$2,767,446
9880	Career Academy at South Bend Carmel Clay Schools	\$1,715,660	\$555,188	\$0	\$334,523	\$162,075	\$0	\$2,767,446 \$83,738,168
3060	Carpe Diem - Meridian Campus	\$70,033,838	\$3,529,742	\$2,504,304	\$6,160,084	\$932,200	\$578,000	
9755		\$934,609	\$257,078	\$0	\$86,605	\$0	\$0	\$1,278,292
0750	Carroll Consolidated Sch Corp	\$5,046,463	\$911,141	\$176,256	\$310,827	\$158,725	\$38,000	\$6,641,412
$2650 \\ 4205$	Caston School Corporation	\$3,514,389	\$707,472	\$121,176	\$250,238	\$77,750	\$14,000	\$4,685,025
	Center Grove Com Sch Corp	\$33,962,885	\$3,223,092	\$1,340,280	\$3,809,366	\$846,800	\$215,000	\$43,397,423
8360	Centerville-Abington Com Sch	\$7,616,524	\$1,549,960	\$347,616	\$535,890	\$152,650	\$42,000	\$10,244,640
6055	Central Noble Com School Corp	\$5,573,201	\$1,243,535	\$219,096	\$663,338	\$158,000	\$30,000	\$7,887,170
9645	Challenge Foundation Academy	\$2,016,071	\$978,600	\$172,584	\$154,469	\$0	\$0	\$3,321,724
9445 9310	Charles A Tindley Accelerated Schl	\$995,205	\$311,516	\$0	\$54,539	\$0 \$0	\$14,000	\$1,375,260
9310	Charter School of the Dunes Christel House Academy South	\$2,601,516 \$2,826,112	\$842,859 \$1,572,602	\$124,848 \$129,744	\$323,104 \$216,516	\$0 \$0	\$0 \$0	\$3,892,327 \$4,744,974
9380 4145	Clark-Pleasant Com School Corp	\$2,826,112 \$27,237,545	\$1,572,602 \$6,193,814	\$129,744 \$1,266,840	\$216,516 \$2,837,264	\$0 \$789.275	\$118,000	\$4,744,974 \$38,442,738
1000	Clark-Pleasant Com School Corp Clarksville Com School Corp	\$27,237,545 \$5,995,694	\$6,193,814 \$1,993,487	\$1,266,840	\$2,837,264 \$812,564	\$789,275 \$78,300	\$118,000 \$14,000	\$9,120,485
1000	Ciarksvine Com School Corp	φυ,990,094	φ1,995,48 <i>1</i>	\$440,440	Ф014,064	\$10,300	\$14,000	φυ,140,400

]	FY2014 Full Day	FY2014 Special	FY2014 Career		FY2014 State
		FY2014 Basic	FY2014	Kindergarten	Education	and Technical	FY2014 Honors	Tuition
Corp	Corp Name	Grant	Complexity Grant	Grant	Grant	Education Grant	Grant	Support
1125	Clay Community Schools	\$18,755,288	\$4,870,751	\$821,304	\$2,187,360	\$409,125	\$65,000	\$27,108,828
1150	Clinton Central School Corp	\$4,571,285	\$935,288	\$220,320	\$373,495	\$127,050	\$17,000	\$6,244,438
1160	Clinton Prairie School Corp	\$4,848,257	\$954,166	\$206,856	\$423,086	\$99,325	\$15,000	\$6,546,690
6750	Cloverdale Community Schools	\$5,825,004	\$1,518,449	\$238,680	\$668,981	\$183,075	\$24,000	\$8,458,189
9320	Community Montessori Inc	\$2,282,216	\$357,851	\$105,264	\$359,972	\$0	\$12,000	\$3,117,303
1170	Community Schools of Frankfort	\$13,742,410	\$5,678,361	\$652,392	\$1,366,369	\$286,125	\$42,000	\$21,767,657
2270	Concord Community Schools	\$22,720,495	\$6,527,580	\$987,768	\$2,384,664	\$431,400	\$110,000	\$33,161,907
2440	Covington Community Sch Corp	\$4,045,849	\$784,491	\$178,704	\$352,420	\$90,475	\$16,000	\$5,467,939
1900	Cowan Community School Corp	\$3,378,776	\$542,971	\$119,952	\$289,114	\$59,125	\$18,000	\$4,407,938
1300	Crawford Co Com School Corp	\$7,108,865	\$2,036,902	\$337,824	\$871,312	\$185,375	\$23,000	\$10,563,278
5855	Crawfordsville Com Schools	\$10,120,335	\$3,070,499	\$517,752	\$1,364,676	\$141,450	\$40,000	\$15,254,712
3710	Crothersville Community Schools	\$2,618,244	\$549,922	\$110,160	\$293,866	\$37,150	\$11,000	\$3,620,342
4660	Crown Point Community Sch Corp	\$35,125,513	\$3,941,069	\$1,246,032	\$2,967,439	\$569,650	\$222,000	\$44,071,703
5455	Culver Community Schools Corp	\$4,333,556	\$1,143,957	\$145,656	\$378,187	\$48,750	\$10,000	\$6,060,106
1940	Daleville Community Schools	\$3,727,230	\$624,857	\$162,792	\$231,260	\$23,925	\$27,000	\$4,797,064
9920	Damar Charter Academy	\$716,191	\$426,134	\$6,120	\$982,140	\$0	\$0	\$2,130,585
3325	Danville Community School Corp	\$11,287,714	\$1,603,972	\$468,792	\$1,000,283	\$264,600	\$86,000	\$14,711,361
1655	Decatur County Com Schools	\$9,399,576	\$2,177,888	\$383,112	\$1,011,614	\$268,025	\$56,000	\$13,296,215
1835	DeKalb Co Ctl United Sch Dist	\$16,425,556	\$3,283,458	\$651,168	\$1,698,898	\$379,275	\$81,000	\$22,519,355
1805	DeKalb Co Eastern Com Sch Dist	\$6,610,412	\$1,447,463	\$225,216	\$716,181	\$155,725	\$26,000	\$9,180,997
1875	Delaware Community School Corp	\$11,404,224	\$2,335,582	\$472,464	\$1,178,097	\$176,325	\$55,000	\$15,621,692
0755	Delphi Community School Corp	\$6,512,629	\$1,682,209	\$309,672	\$448,900	\$366,400	\$60,000	\$9,379,810
9870	Discovery Charter School	\$2,094,887	\$216,402	\$161,568	\$101,884	\$0	\$0	\$2,574,741
9795	Dr Robert H Faulkner Academy	\$850,338	\$313,258	\$74,664	\$19,320	\$0	\$0 \$0	\$1,257,580
6470	Duneland School Corporation	\$26,142,676	\$3,615,517	\$941,256	\$3,161,996	\$438,825	\$150,000	\$34,450,270
0255	East Allen County Schools	\$39,568,934	\$9,623,158	\$1,492,056	\$3,479,778	\$652,975	\$267,000	\$55,083,901
9595	East Chicago Lighthouse Charter	\$1,912,895	\$1,056,648	\$101,592	\$68,973	\$0	\$0	\$3,140,108
9555	East Chicago Urban Enterprise Acad	\$1,952,370	\$1,029,281	\$108,936	\$88,027	\$0 \$0	\$0 \$0	\$3,178,614
2725	East Gibson School Corporation	\$4,344,458	\$794,691	\$160,344	\$579,475	\$81,625	\$7,000	\$5,967,593
6060	East Noble School Corp	\$16,432,409	\$3,983,231	\$675,648	\$2,177,370	\$533,350	\$89,000	\$23,891,008
6510	East Porter County School Corp	\$10,831,957	\$1,053,940	\$444,312	\$1,189,600	\$328,025	\$71,000	\$13,918,834
8215	East Washington School Corp	\$7,151,137	\$1,690,115	\$275,400	\$785,280	\$168,600	\$31,000	\$10,101,532
2815	Eastbrook Community Sch Corp	\$6,923,178	\$1,304,328	\$258,264	\$644,218	\$106,900	\$35,000	\$9,271,888
$\frac{2010}{2940}$	Eastern Greene Schools	\$5,949,527	\$1,336,154	\$205,632	\$559,296	\$93,550	\$32,000	\$8,176,159
3145	Eastern Hancock Co Com Sch Corp	\$5,135,556	\$741,570	\$173,808	\$700,676	\$176,175	\$30,000	\$6,957,785
3480	Eastern Howard School Corp	\$6,362,332	\$991,892	\$222,768	\$611,182	\$126,025	\$39,000	\$8,353,199
6620	Eastern Pulaski Com Sch Corp	\$6,010,425	\$1,116,117	\$263,160	\$545,491	\$163,925	\$28,000	\$8,127,118
4215	Edinburgh Community Sch Corp	\$4,304,605	\$1,266,014	\$182,376	\$586,601	\$69,575	\$28,000	\$6,437,171
$\frac{4215}{2305}$	Elkhart Community Schools	\$55,462,017	\$18,956,867	\$2,701,368	\$5,437,653	\$999.350	\$148,000	\$83,705,255
$\frac{2305}{5280}$	Elwood Community School Corp	\$6,806,320	\$2,204,107	\$303,552	\$754,195	\$225,275	\$24,000	\$10,317,449
5280 5910	Eminence Community School Corp	\$1,875,068	\$2,204,107 \$388.419	\$33,048	\$754,195 \$241,428	\$72,475	\$24,000 \$8,000	\$2,618,438
9365	Enlace Academy	\$378,858	\$225,793	\$146,880	\$241,428 \$27,226	\$12,415 \$0	\$0,000 \$0	\$2,616,456 \$778,757
9363 7995	Evansville Vanderburgh Sch Corp	\$97,641,495	\$225,795 \$28,071,983	\$4,515,336	\$11,095,003	\$1,827,175	\$366,000	\$143,516,992
1990	Evansyme vanderburgh Sch Corp	Ф В 1,041,495	Φ 2 0,011,983	\$4,919,55b	\$11,090,003	Ф1,041,110	გადი, 0 00	Ф145,916,992

			1	FY2014 Full Dav	FY2014 Special	FY2014 Career		FY2014 State
		FY2014 Basic	FY2014	Kindergarten	Education	and Technical	FY2014 Honors	Tuition
Corp	Corp Name	Grant	Complexity Grant	Grant	Grant	Education Grant	Grant	Support
2155	Fairfield Community Schools	\$9,080,294	\$1,137,770	\$462,672	\$865,864	\$166,900	\$57,000	\$11,770,500
9370	Fall Creek Academy	\$2,057,192	\$1,169,308	\$105,264	\$206,165	\$0	\$0	\$3,537,929
2395	Fayette County School Corp	\$15,859,982	\$5,043,467	\$669,528	\$1,709,872	\$722,100	\$90,000	\$24,094,949
9390	Flanner House Elementary School	\$835,967	\$357,366	\$108,936	\$56,449	\$0	\$0	\$1,358,718
0370	Flat Rock-Hawcreek School Corp	\$4,124,482	\$917,254	\$179,928	\$384,381	\$121,400	\$11,000	\$5,738,445
0235	Fort Wayne Community Schools	\$130,305,779	\$48,864,810	\$6,621,840	\$15,100,213	\$1,864,650	\$511,000	\$203,268,292
4225	Franklin Community School Corp	\$22,219,504	\$4,934,928	\$955,944	\$2,578,154	\$498,725	\$128,000	\$31,315,255
2475	Franklin County Com Sch Corp	\$11,910,241	\$2,816,776	\$456,552	\$1,131,301	\$239,750	\$66,000	\$16,620,620
5310	Franklin Township Com Sch Corp	\$37,667,521	\$7,104,066	\$1,570,392	\$5,083,774	\$642,600	\$168,000	\$52,236,353
5245	Frankton-Lapel Community Schs	\$12,674,407	\$2,182,527	\$553,248	\$1,207,900	\$178,600	\$67,000	\$16,863,682
7605	Fremont Community Schools	\$4,494,922	\$985,374	\$179,928	\$403,423	\$149,275	\$35,000	\$6,247,922
8525	Frontier School Corporation	\$3,205,154	\$454,488	\$144,432	\$420,071	\$100,875	\$15,000	\$4,340,020
1820	Garrett-Keyser-Butler Com	\$7,819,844	\$1,967,472	\$293,760	\$690,734	\$512,875	\$32,000	\$11,316,685
4690	Gary Community School Corp	\$41,675,151	\$17,430,723	\$1,895,976	\$5,016,044	\$1,373,975	\$23,000	\$67,414,869
9535	Gary Lighthouse Charter School	\$7,651,320	\$3,491,175	\$102,816	\$358,990	\$0	\$0	\$11,604,301
9885	Gary Middle College	\$1,025,360	\$240,397	\$0	\$18,120	\$0	\$0	\$1,283,877
9665	Geist Montessori Academy	\$1,404,305	\$82,130	\$118,728	\$232,198	\$0	\$0	\$1,837,361
2315	Goshen Community Schools	\$28,227,625	\$9,885,291	\$1,347,624	\$3,149,951	\$329,100	\$112,000	\$43,051,591
1010	Greater Clark County Schools	\$45,404,300	\$13,194,476	\$2,084,472	\$6,016,893	\$1,109,875	\$158,000	\$67,968,016
2120	Greater Jasper Con Schs	\$14,098,792	\$2,028,819	\$542,232	\$1,482,088	\$422,675	\$98,000	\$18,672,606
6755	Greencastle Community Sch Corp	\$8,581,747	\$1,972,938	\$449,208	\$1,136,609	\$204,925	\$49,000	\$12,394,427
3125	Greenfield-Central Com Schools	\$20,055,032	\$3,535,681	\$880,056	\$2,989,914	\$425,075	\$133,000	\$28,018,758
1730	Greensburg Community Schools	\$10,073,092	\$2,506,192	\$347,616	\$1,044,867	\$229,250	\$53,000	\$14,254,017
4245	Greenwood Community Sch Corp	\$16,321,610	\$3,814,377	\$645,048	\$2,126,720	\$364,225	\$83,000	\$23,354,980
4700	Griffith Public Schools	\$10,412,751	\$2,655,263	\$402,696	\$888,179	\$275,550	\$52,000	\$14,686,439
7610	Hamilton Community Schools	\$2,033,485	\$368,768	\$69,768	\$253,991	\$61,100	\$6,000	\$2,793,112
3025	Hamilton Heights School Corp	\$9,878,041	\$1,505,423	\$373,320	\$1,124,072	\$152,425	\$69,000	\$13,102,281
3005	Hamilton Southeastern Schools	\$88,310,774	\$6,420,265	\$3,647,520	\$8,379,273	\$937,675	\$622,000	\$108,317,507
9705	Hammond Academy of Science & Tech	\$2,753,542	\$370,999	\$0	\$101,573	\$30,000	\$0	\$3,256,114
4580	Hanover Community School Corp	\$9,432,701	\$1,310,194	\$370,872	\$687,284	\$326,825	\$50,000	\$12,177,876
9650	Herron Charter	\$3,557,168	\$578,114	\$0	\$497,128	\$0	\$51,000	\$4,683,410
9865	Hoosier Acad Virtual Charter	\$16,403,167	\$2,500,584	\$509,184	\$2,243,989	\$0	\$3,000	\$21,659,924
9805	Hoosier Academy - Indianapolis	\$2,031,770	\$219,292	\$56,304	\$287,133	\$0	\$2,000	\$2,596,499
9655	Hope Academy	\$164,484	\$6,678	\$0	\$49,788	\$0	\$0	\$220,950
3625	Huntington Co Com Sch Corp	\$24,055,785	\$5,484,709	\$1,059,984	\$2,557,901	\$648,875	\$102,000	\$33,909,254
9850	Imagine Life Sciences Acad - West	\$2,385,018	\$1,439,117	\$186,048	\$211,988	\$0	\$0	\$4,222,171
9625	IN Acad for Sci Math Humanities	\$1,484,477	\$145,778	\$0	\$13,413	\$0	\$135,000	\$1,778,668
9375	IN Math & Science Academy - South	\$926,510	\$432,911	\$78,336	\$89,982	\$0	\$0	\$1,527,739
9905	Indiana Connections Academy	\$12,332,188	\$3,396,847	\$176,256	\$1,678,895	\$0	\$6,000	\$17,590,186
9765	Indiana Cyber Charter Sch Inc	\$866,625	\$156,473	\$18,360	\$257,559	\$0	\$0	\$1,299,017
9785	Indiana Math and Science Academy	\$2,469,545	\$1,266,878	\$168,912	\$167,126	\$0	\$0	\$4,072,461
9895	Indiana Math Science Academy North	\$2,488,963	\$731,506	\$150,552	\$279,228	\$0	\$0	\$3,650,249
9890	Indiana Virtual School	\$450,275	\$0	\$0	\$26,470	\$0	\$0	\$476,745
		, , , , , , , , , , , , , , , , , , , ,	•	* -	. ,	, ,	, -	. ,

			_					TTT 224 4 G
		EW9014 D	FY2014		FY2014 Special	FY2014 Career	EW0014 II	FY2014 State
Corp	Corp Name	FY2014 Basic	Complexity Grant	Kindergarten Grant	Education	Education Grant	FY2014 Honors Grant	Tuition Support
9670	Indianapolis Metropolitan High Sch	\$1,354,252	\$614,559	\$0	\$333,459	\$171,400	\$14,000	\$2,487,670
5385	Indianapolis Public Schools	\$151,675,852	\$70,831,576	\$8,352,576	\$22,260,339	\$901,075	\$183,000	\$254,204,418
9575	Indpls Lighthouse Charter School	\$3,545,484	\$1,812,529	\$107,712	\$249,603	\$18,750	\$3,000	\$5,737,078
9735	Inspire Academy - A Sch of Inquiry	\$483,172	\$230,280	\$67,320	\$61,247	\$0	\$0	\$842,019
9860	International School of Columbus	\$266,030	\$47,536	\$0	\$18,165	\$0 \$0	\$0 \$0	\$331,731
9330	Irvington Community School	\$4,872,899	\$1,244,027	\$173,808	\$424,991	\$1,050	\$25,000	\$6,741,775
6900	Jac-Cen-Del Community Sch Corp	\$3,916,111	\$809,476	\$148,104	\$419,060	\$122,400	\$14,000	\$5,429,151
3945	Jay School Corp	\$15,282,163	\$4,127,723	\$664,632	\$2,932,801	\$1,099,675	\$62,000	\$24,168,994
4015	Jennings County Schools	\$20,132,019	\$5,904,731	\$872,712	\$2,661,102	\$566,025	\$86,000	\$30,222,589
7150	John Glenn School Corporation	\$8,152,239	\$1,738,056	\$314,568	\$636,029	\$147,425	\$45,000	\$11,033,317
9495	Joshua Academy	\$1,038,306	\$562,762	\$145,656	\$41,704	\$0	\$0	\$1,788,428
3785	Kankakee Valley School Corp	\$15,452,359	\$2,835,503	\$0	\$1,747,995	\$426,500	\$86,000	\$20,548,357
9400	KIPP Indpls College Preparatory	\$1,302,165	\$775,571	\$0	\$171,745	\$0	\$0	\$2,249,481
7525	Knox Community School Corp	\$8,374,977	\$2,673,284	\$352,512	\$626,571	\$231,025	\$32,000	\$12,290,369
3500	Kokomo School Corporation	\$27,444,863	\$9,841,707	\$1,272,960	\$3,927,443	\$972,700	\$114.000	\$43,573,673
7855	Lafayette School Corporation	\$30,630,462	\$11,149,515	\$1,674,432	\$5,130,239	\$573,100	\$89,000	\$49,246,748
4615	Lake Central School Corp	\$42,449,437	\$4,236,489	\$1,389,240	\$4,142,354	\$757,425	\$277,000	\$53,251,945
4650	Lake Ridge Schools	\$8,874,018	\$4,440,040	\$383,112	\$1,004,046	\$741,425	\$22,000	\$15,464,641
4680	Lake Station Community Schools	\$6,592,583	\$3,007,505	\$296,208	\$747,878	\$95,325	\$9,000	\$10,748,499
4535	Lakeland School Corporation	\$9,464,684	\$2,605,636	\$478,584	\$964,619	\$426,725	\$61,000	\$14,001,248
3160	Lanesville Community School Corp	\$3,030,389	\$286,067	\$121,176	\$228,802	\$143,275	\$31,000	\$3,840,709
4945	LaPorte Community School Corp	\$27,618,463	\$6,995,770	\$1,367,208	\$2,844,683	\$325,150	\$118,000	\$39,269,274
1620	Lawrenceburg Com School Corp	\$8,972,567	\$1,850,694	\$381,888	\$941,290	\$141,600	\$40,000	\$12,328,039
0665	Lebanon Community School Corp	\$15,547,165	\$3,387,743	\$799,272	\$2,493,922	\$449,500	\$76,000	\$22,753,602
1895	Liberty-Perry Com School Corp	\$4,975,920	\$1,144,033	\$193,392	\$508,864	\$98,550	\$20,000	\$6,940,759
2950	Linton-Stockton School Corp	\$5,977,395	\$1,506,306	\$268,056	\$452,170	\$87,875	\$14,000	\$8,305,802
0875	Logansport Community Sch Corp	\$18,037,270	\$5,461,673	\$851,904	\$1,669,046	\$724,925	\$77,000	\$26,821,818
5525	Loogootee Community Sch Corp	\$4,501,070	\$772,734	\$151,776	\$478,824	\$67,250	\$22,000	\$5,993,654
8445	M S D Bluffton-Harrison	\$6,604,670	\$1,497,849	\$308,448	\$700,646	\$161,775	\$45,000	\$9,318,388
6460	M S D Boone Township	\$5,283,931	\$806,875	\$242,352	\$574,104	\$102,325	\$33,000	\$7,042,587
5300	M S D Decatur Township	\$27,071,325	\$8,614,120	\$1,130,976	\$3,229,239	\$406,025	\$73,000	\$40,524,685
5330	M S D Lawrence Township	\$63,991,678	\$18,858,288	\$2,554,488	\$7,757,055	\$1,323,900	\$334,000	\$94,819,409
5925	M S D Martinsville Schools	\$22,066,854	\$5,552,018	\$971,856	\$2,568,245	\$617,475	\$65,000	\$31,841,448
6590	M S D Mount Vernon	\$10,491,655	\$1,755,249	\$401,472	\$1,328,672	\$234,850	\$53,000	\$14,264,898
6600	M S D North Posey Co Schools	\$6,625,037	\$899,088	\$270,504	\$746,477	\$210,775	\$58,000	\$8,809,881
4860	MSD of New Durham Township	\$4,055,589	\$768,071	\$153,000	\$334,840	\$85,750	\$18,000	\$5,415,250
5350	M S D Pike Township	\$48,092,152	\$15,721,366	\$2,236,248	\$5,035,370	\$758,525	\$130,000	\$71,973,661
2960	M S D Shakamak Schools	\$3,938,301	\$999,647	\$161,568	\$319,909	\$81,175	\$22,000	\$5,522,600
0125	M S D Southwest Allen County Schls	\$30,678,550	\$2,307,035	\$1,111,392	\$2,366,102	\$578,425	\$219,000	\$37,260,504
7615	M S D Steuben County	\$13,059,344	\$3,177,345	\$600,984	\$1,509,729	\$255,650	\$81,000	\$18,684,052
8050	M S D Wabash County Schools	\$9,527,508	\$1,861,669	\$367,200	\$1,137,248	\$289,975	\$43,000	\$13,226,600
8115	M S D Warren County	\$5,083,265	\$1,016,591	\$238,680	\$599,673	\$153,750	\$24,000	\$7,115,959
5360	M S D Warren Township	\$51,886,707	\$18,440,506	\$2,224,008	\$6,882,443	\$1,693,525	\$151,000	\$81,278,189

			_					TITLE AND A CO.
		EV2014 D			FY2014 Special	FY2014 Career	EW0014 II	FY2014 State
Corp	Corp Name	FY2014 Basic	FY2014 Complexity Grant	Kindergarten Grant	Education	Education Grant	FY2014 Honors Grant	Tuition Support
5370	M S D Washington Township	\$48,174,120	\$13,734,422	\$2,088,144	\$6,338,380	\$670,950	\$248,000	\$71,254,016
5375	M S D Washington Township	\$67,875,876	\$27,761,218	\$3,137,112	\$8,193,268	\$1,931,625	' '	\$109,213,099
5615	Maconaguah School Corp	\$10,910,584	\$2,690,931	\$422,280	\$949,217	\$216,525	\$35,000	\$15,224,537
3995	Madison Consolidated Schools	\$13,143,871	\$3,404,259	\$554,472	\$1,685,120	\$422,050	\$70,000	\$19,279,772
2825	Madison-Grant United Sch Corp	\$5,889,402	\$1,366,015	\$237,456	\$545,528	\$118,850	\$39,000	\$8,196,251
8045	Manchester Community Schools	\$7,313,414	\$1,718,636	\$345,168	\$692,584	\$242,025	\$20,000	\$10,331,827
2865	Marion Community Schools	\$18,141,539	\$6,802,784	\$784,584	\$1,953,580	\$538,500	\$75,000	\$28,295,987
3640	Medora Community School Corp	\$1,215,884	\$420,653	\$30,600	\$146,518	\$12,750	\$6,000	\$1,832,405
4600	Merrillville Community School	\$29,728,016	\$8,775,718	\$1,134,648	\$2,876,501	\$408,950	\$121,000	\$43,044,833
4925	Michigan City Area Schools	\$25,809,139	\$10,344,330	\$1,269,288	\$3,361,949	\$522,225	\$77,000	\$41,383,931
2275	Middlebury Community Schools	\$19,217,877	\$3,149,813	\$859,248	\$1,567,245	\$319,775		\$25,232,958
6910	Milan Community Schools	\$5,194,954	\$1,118,990	\$182,376	\$569,382	\$162,550	\$31,000	\$7,259,252
3335	Mill Creek Community Sch Corp	\$6,822,976	\$1,060,835	\$280,296	\$706,750	\$189,200	\$49,000	\$9,109,057
2855	Mississinewa Community School Corp	\$10,813,681	\$3,310,066	\$407,592	\$1,014,878	\$183,000	\$50,000	\$15,779,217
5085	Mitchell Community Schools	\$7,329,819	\$1,847,117	\$312,120	\$885,888	\$95,750	\$30,000	\$10,500,694
6820	Monroe Central School Corp	\$4,340,001	\$1,144,026	\$172,584	\$438,303	\$92,950	\$22,000	\$6,209,864
5740	Monroe County Com Sch Corp	\$46,828,824	\$8,677,425	\$1,962,072	\$5,522,212	\$914,975		\$64,298,508
5900	Monroe-Gregg School District	\$6,567,938	\$1,157,920	\$253,368	\$750,700	\$109,775	\$33,000	\$8,872,701
9590	Monument Lighthouse Charter School	\$3,060,496	\$1,547,758	\$96,696	\$156,690	\$0	\$0	\$4,861,640
5930	Mooresville Con School Corp	\$19,835,172	\$3,836,102	\$870,264	\$1,800,076	\$415,300	\$102,000	\$26,858,914
3135	Mt Vernon Community Sch Corp	\$15,629,407	\$1,986,498	\$588,744	\$1,712,763	\$298,150	\$85,000	\$20,300,562
1970	Muncie Community Schools	\$28,224,997	\$11,312,609	\$1,436,976	\$4,324,026	\$418,825	\$100,000	\$45,817,433
9730	Neighbors' New Vistas High School	\$935,624	\$0	\$0	\$84,075	\$0	\$0	\$1,019,699
8305	Nettle Creek School Corp	\$4,985,922	\$1,009,155	\$184,824	\$617,485	\$172,875	\$33,000	\$7,003,261
2400	New Albany-Floyd Co Con Sch	\$49,571,274	\$10,940,399	\$2,037,960	\$5,844,071	\$1,142,850	\$272,000	\$69,808,554
3445	New Castle Community Sch Corp	\$15,198,779	\$4,521,645	\$526,320	\$2,032,279	\$390,225	\$53,000	\$22,722,248
9340	New Community School	\$918,429	\$206,793	\$94,248	\$124,803	\$0	\$0	\$1,344,273
4805	New Prairie United School Corp	\$12,906,283	\$2,369,598	\$452,880	\$1,304,838	\$342,725	\$38,000	\$17,414,324
9930	Nexus Academy of Indianapolis	\$363,456	\$106,118	\$0	\$46,678	\$0	\$0	\$516,252
4255	Nineveh-Hensley-Jackson United	\$8,011,742	\$1,256,243	\$283,968	\$749,605	\$376,825	\$32,000	\$10,710,383
3070	Noblesville Schools	\$42,601,356	\$5,218,643	\$1,951,056	\$5,099,072	\$249,875	\$267,000	\$55,387,002
0025	North Adams Community Schools	\$7,729,606	\$1,911,526	\$313,344	\$846,373	\$293,600	\$68,000	\$11,162,449
6375	North Central Parke Comm Schl Corp	\$5,752,288	\$1,513,434	\$269,280	\$732,616	\$205,500	\$34,000	\$8,507,118
1375	North Daviess Com Schools	\$5,401,401	\$1,039,316	\$303,552	\$563,219	\$148,475	\$19,000	\$7,474,963
2735	North Gibson School Corp	\$9,015,779	\$2,214,283	\$468,792	\$1,608,834	\$132,050	\$50,000	\$13,489,738
3180	North Harrison Com School Corp	\$9,600,017	\$2,135,998	\$394,128	\$1,087,243	\$305,225	\$27,000	\$13,549,611
7515	North Judson-San Pierre Sch Corp	\$5,911,583	\$1,363,407	\$189,720	\$564,861	\$100,225	\$28,000	\$8,157,796
4315	North Knox School Corp	\$6,528,176	\$1,499,786	\$258,264	\$389,209	\$107,975	\$32,000	\$8,815,410
5075	North Lawrence Com Schools	\$22,298,296	\$5,521,037	\$991,440	\$3,003,810	\$547,925	\$102,000	\$32,464,508
5620	North Miami Community Schools	\$4,714,192	\$781,011	\$161,568	\$445,887	\$124,700	\$26,000	\$6,253,358
5835	North Montgomery Com Sch Corp	\$8,463,159	\$1,579,234	\$321,912	\$1,072,237	\$275,900	\$71,000	\$11,783,442
5945	North Newton School Corp	\$6,487,594	\$1,507,510	\$277,848	\$624,689	\$174,250	\$25,000	\$9,096,891
6715	North Putnam Community Schools	\$6,806,668	\$1,483,181	\$250,920	\$1,012,684	\$242,850	\$38,000	\$9,834,303

				FY2014 Full Day		FY2014 Career		FY2014 State
	G V	FY2014 Basic	FY2014	Kindergarten	Education		FY2014 Honors	Tuition
Corp	Corp Name		Complexity Grant	Grant		Education Grant		Support
7385	North Spencer County Sch Corp	\$8,732,151	\$1,184,030	\$369,648	\$911,009	\$221,650	\$63,000	\$11,481,488
8010	North Vermillion Com Sch Corp	\$3,468,962	\$751,167	\$132,192	\$316,450	\$81,750	\$33,000	\$4,783,521
3295	North West Hendricks Schools	\$8,453,793	\$912,174	\$253,368	\$790,000	\$245,875	\$48,000	\$10,703,210
8515	North White School Corp	\$3,864,378	\$1,345,429	\$141,984	\$398,995	\$89,025	\$11,000	\$5,850,811
2040	Northeast Dubois Co Sch Corp	\$4,242,265	\$544,142	\$144,432	\$742,971	\$149,200	\$38,000	\$5,861,010
7645	Northeast School Corp	\$5,999,115	\$1,453,899	\$220,320	\$536,355	\$74,100	\$31,000	\$8,314,789
8375	Northeastern Wayne Schools	\$5,443,964	\$1,017,481	\$237,456	\$546,317	\$89,575		\$7,356,793
8435	Northern Wells Com Schools	\$10,400,415	\$1,614,147	\$434,520	\$1,208,672	\$249,200	\$65,000	\$13,971,954
0225	Northwest Allen County Schools	\$30,109,641	\$2,577,409	\$1,122,408	\$2,611,545	\$582,525	\$178,000	\$37,181,528
7350	Northwestern Con School Corp	\$6,183,000	\$1,093,777	\$233,784	\$630,012	\$183,775	\$48,000	\$8,372,348
3470	Northwestern School Corp	\$7,882,767	\$1,046,305	\$283,968	\$631,303	\$106,875		\$10,001,218
5625	Oak Hill United School Corp	\$7,227,388	\$1,319,699	\$297,432	\$674,049	\$138,475	\$33,000	\$9,690,043
9640	Options Charter Sch - Noblesville	\$760,739	\$174,665	\$0	\$294,377	\$0	\$1,000	\$1,230,781
9325	Options Charter School - Carmel	\$751,601	\$140,926	\$0	\$247,166	\$0	\$1,000	\$1,140,693
7495	Oregon-Davis School Corp	\$2,827,531	\$723,833	\$130,968	\$252,372	\$149,125	\$16,000	\$4,099,829
6145	Orleans Community Schools	\$3,839,526	\$951,708	\$160,344	\$417,062	\$108,750	\$12,000	\$5,489,390
9720	Padua Academy	\$1,026,436	\$645,436	\$68,544	\$43,791	\$0	\$0	\$1,784,207
6155	Paoli Community School Corp	\$7,440,311	\$1,952,625	\$266,832	\$837,569	\$203,150	\$33,000	\$10,733,487
9680	Paramount School Of Excellence Inc	\$2,197,690	\$1,230,706	\$187,272	\$168,370	\$0	\$0	\$3,784,038
7175	Penn-Harris-Madison Sch Corp	\$46,416,242	\$6,563,291	\$1,772,352	\$4,839,083	\$1,256,800	\$351,000	\$61,198,768
6325	Perry Central Com Schools Corp	\$5,402,515	\$949,456	\$194,616	\$538,688	\$182,725	\$38,000	\$7,306,000
5340	Perry Township Schools	\$63,341,829	\$19,306,573	\$3,113,856	\$7,524,769	\$738,975	\$252,000	\$94,278,002
5635	Peru Community Schools	\$9,304,174	\$2,825,687	\$403,920	\$1,054,978	\$302,000	\$42,000	\$13,932,759
9925	Phalen Ldrshp Acad - IN Inc	\$542,310	\$258,558	\$166,464	\$38,241	\$0	\$0	\$1,005,573
6445	Pike County School Corp	\$8,373,835	\$1,731,710	\$353,736	\$1,208,432	\$291,975	\$59,000	\$12,018,688
0775	Pioneer Regional School Corp	\$4,162,359	\$824,984	\$164,016	\$249,021	\$82,325	\$21,000	\$5,503,705
3330	Plainfield Community Sch Corp	\$22,490,903	\$3,301,669	\$952,272	\$2,430,258	\$420,425	\$141,000	\$29,736,527
5485	Plymouth Community School Corp	\$16,195,483	\$4,513,680	\$751,536	\$1,514,540	\$387,025	\$62,000	\$23,424,264
6550	Portage Township Schools	\$35,053,368	\$9,786,863	\$1,436,976	\$4,175,961	\$705,600	\$160,000	\$51,318,768
6520	Porter Township School Corp	\$6,508,541	\$734,815	\$210,528	\$738,015	\$97,875	\$41,000	\$8,330,774
4515	Prairie Heights Com Sch Corp	\$6,610,894	\$1,375,881	\$211,752	\$792,392	\$207,250	\$40,000	\$9,238,169
6825	Randolph Central School Corp	\$6,771,006	\$1,850,192	\$304,776	\$750,810	\$95,875	\$31,000	\$9,803,659
6835	Randolph Eastern School Corp	\$4,167,951	\$1,232,438	\$183,600	\$323,395	\$104,700	\$11,000	\$6,023,084
6805	Randolph Southern School Corp	\$2,357,159	\$551,440	\$73,440	\$212,262	\$46,825	\$8,000	\$3,249,126
9690	Renaissance Academy Charter School	\$982,434	\$141,329	\$82,008	\$70,484	\$0	\$0	\$1,276,255
3815	Rensselaer Central School Corp	\$7,142,877	\$1,625,712	\$260,712	\$984,091	\$205,450	\$42,000	\$10,260,842
5705	Richland-Bean Blossom C S C	\$11,829,141	\$2,137,530	\$560,592	\$1,753,825	\$114,225	\$67,000	\$16,462,313
8385	Richmond Community Schools	\$21,932,982	\$8,988,155	\$1,127,304	\$3,471,404	\$561,375	\$89,000	\$36,170,220
6080	Rising Sun-Ohio Co Com	\$3,843,454	\$687,874	\$150,552	\$310,347	\$70,225	\$9,000	\$5,071,452
4590	River Forest Community Sch Corp	\$6,706,097	\$2,750,642	\$309,672	\$673,580	\$43,200	\$12,000	\$10,495,191
2645	Rochester Community Sch Corp	\$8,041,211	\$2,075,439	\$397,800	\$879,210	\$253,575	\$64,000	\$11,711,235
9875	Rock Creek Community Academy	\$2,112,149	\$219,220	\$86,904	\$264,836	\$24,600	\$7,000	\$2,714,709
1180	Rossville Con School District	\$4,347,700	\$551,727	\$195,840	\$286,669	\$76,875	\$18,000	\$5,476,811

		TITTO OF A D		~	FY2014 Special	FY2014 Career	TTT 2 2 4 TT	FY2014 State
C	C N	FY2014 Basic	FY2014	Kindergarten	Education		FY2014 Honors	Tuition
Corp	Corp Name		Complexity Grant	Grant		Education Grant	Grant	Support
9465	Rural Community Schools Inc	\$580,263	\$182,666	\$48,960	\$162,243	\$0	\$0	\$974,132
6995	Rush County Schools	\$10,842,557	\$2,591,369	\$419,832	\$1,083,849	\$352,675	\$39,000	\$15,329,282
8205	Salem Community Schools	\$8,509,763	\$2,187,860	\$379,440	\$1,138,585	\$192,875	\$39,000	\$12,447,523
4670	School City of East Chicago	\$21,152,578	\$12,271,712	\$997,560	\$2,985,273	\$331,850	\$36,000	\$37,774,973
4710	School City of Hammond	\$56,603,674	\$27,509,335	\$2,619,360	\$6,009,929	\$1,082,150	\$115,000	\$93,939,448
4730	School City of Hobart	\$17,774,552	\$3,889,083	\$694,008	\$1,622,061	\$513,775	\$66,000	\$24,559,479
7200	School City of Mishawaka	\$22,045,425	\$7,111,857	\$974,304	\$3,198,687	\$610,025	\$80,000	\$34,020,298
4720	School Town of Highland	\$14,258,707	\$2,513,795	\$556,920	\$1,134,875	\$340,150	\$91,000	\$18,895,447
4740	School Town of Munster School Town of Speedway	\$18,039,554	\$1,656,015	\$591,192	\$1,663,700	\$290,150	\$199,000	\$22,439,611
$\frac{5400}{7230}$	School Town of Speedway Scott County School District 1	\$7,768,836	\$2,091,314	\$373,320	\$1,089,137	\$97,100	\$34,000	\$11,453,707
	Scott County School District 1 Scott County School District 2	\$5,810,928	\$1,961,149	\$261,936	\$751,259	\$85,025	\$19,000	\$8,889,297
7255		\$11,708,063	\$2,957,458	\$511,632	\$1,381,672	\$264,425	\$57,000	\$16,880,250
$9485 \\ 3675$	SE Neighborhood Sch of Excellence	\$1,739,647	\$1,054,575	\$184,824	\$141,013	\$0	\$0	\$3,120,059
	Seymour Community Schools	\$18,496,454	\$5,066,183	\$990,216	\$2,096,481	\$352,700	\$84,000	\$27,086,034
7285	Shelby Eastern Schools	\$6,072,929	\$982,517	\$230,112	\$550,754	\$115,750	\$40,000	\$7,992,062
7365	Shelbyville Central Schools	\$17,114,332	\$4,720,132	\$742,968	\$2,195,332	\$456,600	\$73,000	\$25,302,364
3435	Shenandoah School Corporation	\$6,157,870	\$1,210,643	\$238,680	\$578,070	\$200,225	\$33,000	\$8,418,488
3055	Sheridan Community Schools Shoals Community School Corp	\$4,649,323	\$919,435	\$177,480	\$580,254	\$87,425	\$33,000	\$6,446,917
5520	· · · · · · · · · · · · · · · · · · ·	\$2,876,011	\$758,405	\$108,936	\$357,631 \$8,350	\$24,700	\$12,000	\$4,137,683
9315	Signature School Inc	\$1,601,789	\$428,887	\$0 \$0		\$0 \$0	\$58,000	\$2,097,026
9760	Smith Academy for Excellence	\$390,650	\$188,137	•	\$21,451	·	\$0	\$600,238
8625	Smith-Green Community Schools	\$5,430,948	\$740,498	\$228,888	\$527,292	\$205,700	\$26,000	\$7,159,326
$0035 \\ 7205$	South Adams Schools South Bend Community Sch Corp	\$5,867,756 \$82,033,334	\$1,307,833 \$32,583,698	\$228,888 \$4,148,136	\$538,242 \$12,898,363	\$192,800 \$1,680,775	\$38,000 \$258,000	\$8,173,519 \$133,602,306
4940	South Gend Community Sch Corp South Central Com School Corp	' ' '	\$560,666	' ' '	' ' '	' ' '	' '	
	•	\$4,162,360	' '	\$173,808	\$363,103	\$120,500 \$336,450	\$23,000	\$5,403,437
1600	South Dearborn Com School Corp	\$12,048,453	\$2,696,438	\$499,392	\$1,346,034		\$57,000	\$16,983,767
2765	South Gibson School Corp	\$8,772,138	\$1,149,152	\$348,840	\$1,030,901	\$169,975	\$51,000	\$11,522,006
$3190 \\ 3415$	South Harrison Com Schools	\$13,430,050	\$3,221,860	\$571,608	\$1,478,573	\$359,625	\$63,000	\$19,124,716
	South Henry School Corp	\$3,531,837	\$830,334	\$176,256	\$362,734	\$158,300	\$23,000	\$5,082,461
4325	South Knox School Corp South Madison Com Sch Corp	\$5,278,338	\$658,735	\$246,024	\$331,483	\$89,175	\$36,000 \$90,000	\$6,639,755
5255	South Madison Com Sch Corp South Montgomery Com Sch Corp	\$19,874,008 \$7,623,377	\$2,949,304	\$789,480 \$260,712	\$2,525,028 \$930,380	\$362,900	\$90,000 \$34,000	\$26,590,720
$5845 \\ 5995$	South Newton School Corp	' ' '	\$1,501,800 \$1,112,299	\$183,600	' '	\$194,025 \$119,250	\$10,000	\$10,544,294 \$5,997,696
	South Newton School Corp South Putnam Community Schools	\$4,075,866	' ' '	' '	\$496,681	' '	' '	' ' '
6705		\$5,083,200	\$1,119,563	\$223,992	\$478,601	\$161,425	\$39,000	\$7,105,781
$6865 \\ 7445$	South Ripley Com Sch Corp	\$5,263,722	\$1,308,173	\$243,576	\$470,583	\$241,875	\$27,000	\$7,554,929
8020	South Spencer County Sch Corp	\$5,720,845	\$1,295,773	\$227,664	\$682,270	\$265,775	\$39,000	\$8,231,327
2100	South Vermillion Com Sch Corp	\$7,866,676	\$1,971,387	\$297,432	\$955,662	\$258,025	\$38,000	\$11,387,182
	Southeast Dubois Co Sch Corp	\$5,819,121	\$669,335	\$244,800	\$536,963	\$185,675	\$58,000	\$7,513,894
2455	Southeast Fountain School Corp	\$5,055,599	\$1,181,996	\$230,112	\$447,197	\$176,750	\$27,000	\$7,118,654
$0815 \\ 3115$	Southeastern School Corp Southern Hancock Co Com Sch Corp	\$6,455,753 \$14,222,155	\$1,085,843 \$1,279,994	\$238,680 \$534,888	\$439,098 \$1,507,533	\$88,525 \$271,800	\$32,000 \$113,000	\$8,339,899 \$17,929,370
8425	Southern Wells Com Schools	\$3,808,022	\$1,279,994 \$595,105	\$161,568	\$1,507,533	\$271,800 \$103.175	\$113,000 \$16,000	\$17,929,370 \$4,920,234
8425 2110	Southern Wells Com Schools Southwest Dubois Co Sch Corp	\$7,665,640	\$595,105 \$1,718,637	\$161,568	\$236,364 \$840,597	1 /	\$16,000 \$50,000	' ' '
4110	Southwest Dubois Co Sch Corp	φ1,000,040	φ1,110,031	φ301,U8U	Ф040,097	\$138,375	Φ 90,000	\$10,774,329

		TTTOO A A TO A			FY2014 Special	FY2014 Career	TTT 2 2 4 TT	FY2014 State
a	G N	FY2014 Basic	FY2014	Kindergarten	Education		FY2014 Honors	Tuition
Corp	Corp Name		Complexity Grant	Grant		Education Grant	Grant	Support
6260	Southwest Parke Com Sch Corp	\$4,689,717	\$1,321,001	\$182,376	\$537,780	\$241,075	\$19,000	\$6,990,949
7715	Southwest School Corp	\$8,196,297	\$1,825,540	\$339,048	\$741,130	\$290,650	\$37,000	\$11,429,665
7360	Southwestern Con Sch Shelby Co	\$2,841,067	\$535,621	\$104,040	\$255,988	\$47,700	\$14,000	\$3,798,416
4000	Southwestern-Jefferson Co Con	\$6,379,228	\$1,538,362	\$320,688	\$813,813	\$150,175	\$34,000	\$9,236,266
6195	Spencer-Owen Community Schools	\$11,617,867	\$2,988,094	\$441,864	\$1,652,774	\$500,800	\$53,000	\$17,254,399
6160	Springs Valley Com School Corp	\$4,116,920	\$1,046,254	\$159,120	\$328,951	\$153,100	\$17,000	\$5,821,345
1560	Sunman-Dearborn Com Sch Corp	\$17,642,051	\$2,154,075	\$645,048	\$1,509,025	\$426,875	\$126,000	\$22,503,074
7775	Switzerland County School Corp	\$6,845,410	\$1,830,496	\$319,464	\$857,184	\$181,650	\$28,000	\$10,062,204
3460	Taylor Community School Corp	\$5,619,639	\$1,401,234	\$225,216	\$812,674	\$85,775	\$29,000	\$8,173,538
6350	Tell City-Troy Twp School Corp	\$6,797,092	\$1,521,731	\$309,672	\$767,444	\$181,050	\$24,000	\$9,600,989
9835	The Bloomington Project School	\$1,165,095	\$216,592	\$56,304	\$215,142	\$0	\$0	\$1,653,133
9460	Thea Bowman Leadership Academy	\$7,071,330	\$2,618,849	\$276,624	\$282,334	\$67,950	\$17,000	\$10,334,087
$9740 \\ 9350$	Thurgood Marshall Leadership Acad	\$491,167	\$317,196	\$88,128	\$44,457	\$0 \$0	\$0 \$0	\$940,948
	Timothy L Johnson Academy	\$1,280,463	\$837,678	\$113,832	\$66,931	7 -	T -	\$2,298,904
9940	Tindley Collegiate Academy	\$1,399,688	\$505,763	\$0	\$114,986	\$0	\$0	\$2,020,437
9745	Tindley Preparatory Academy	\$1,377,041	\$406,645	\$0	\$125,156	\$0	\$0	\$1,908,842
9945	Tindley Renaissance Academy	\$1,195,410	\$452,795	\$197,064	\$63,290	\$0	\$0	\$1,908,559
7865	Tippecanoe School Corp	\$54,800,997	\$10,083,432	\$2,531,232	\$6,611,363	\$919,850	\$206,000	\$75,152,874
4445	Tippecanoe Valley School Corp	\$8,667,667	\$2,450,357	\$364,752	\$1,024,919	\$243,250	\$25,000	\$12,775,945
7945	Tipton Community School Corp	\$7,638,226	\$1,356,542	\$326,808	\$685,171	\$150,125	\$53,000	\$10,209,872
7935	Tri-Central Community Schools	\$3,850,957	\$719,393	\$144,432	\$391,281	\$50,450	\$13,000	\$5,169,513
8535	Tri-County School Corp	\$3,700,402	\$669,397	\$138,312	\$353,612	\$139,675	\$26,000	\$5,027,398
4645	Tri-Creek School Corporation	\$15,390,677	\$1,913,072	\$506,736	\$1,155,499	\$404,975	\$72,000	\$19,442,959
5495	Triton School Corporation	\$4,254,881	\$912,243	\$175,032	\$325,254	\$94,950	\$15,000	\$5,777,360
4915	Tri-Township Cons School Corp	\$1,767,620	\$265,664	\$63,648	\$147,001	\$33,575	\$15,000	\$2,292,508
8565	Twin Lakes School Corp	\$10,779,414	\$2,654,959	\$408,816	\$839,817	\$411,075	\$51,000	\$15,145,081
7950	Union Co/Clg Corner Joint Sch Dist	\$6,482,269	\$1,474,067	\$206,856	\$616,995	\$115,250	\$33,000	\$8,928,437
6795	Union School Corporation	\$1,825,229	\$455,918	\$62,424	\$199,498	\$52,825	\$17,000	\$2,612,894
6530	Union Township School Corp	\$6,845,505	\$704,402	\$241,128	\$753,613	\$237,675	\$45,000	\$8,827,323
7215	Union-North United School Corp	\$5,001,913	\$1,171,448	\$189,720	\$386,175	\$96,325	\$18,000	\$6,863,581
9480	University Heights Preparatory Acd	\$1,053,155	\$628,313	\$0	\$178,406	\$0	\$0	\$1,859,874
6560	Valparaiso Community Schools	\$28,201,353	\$3,936,894	\$1,130,976	\$3,063,282	\$393,275	\$235,000	\$36,960,780
9360	Veritas Academy	\$524,293	\$195,666	\$35,496	\$59,515	\$0	\$0	\$814,970
8030	Vigo County School Corp	\$66,671,579	\$18,288,063	\$3,254,616	\$8,988,584	\$2,375,150	\$300,000	\$99,877,992
4335	Vincennes Community Sch Corp	\$11,612,114	\$3,531,237	\$621,792	\$1,179,437	\$138,050	\$54,000	\$17,136,630
8060	Wabash City Schools	\$7,051,241	\$1,991,588	\$268,056	\$824,057	\$234,350	\$21,000	\$10,390,292
2285	Wa-Nee Community Schools	\$13,567,805	\$2,615,863	\$649,944	\$1,409,476	\$343,300	\$88,000	\$18,674,388
8130	Warrick County School Corp	\$43,803,003	\$6,863,909	\$1,659,744	\$5,868,694	\$539,725	\$209,000	\$58,944,075
4415	Warsaw Community Schools	\$31,285,360	\$7,790,048	\$1,373,328	\$3,583,080	\$1,083,425	\$188,000	\$45,303,241
1405	Washington Com Schools	\$11,160,651	\$3,391,724	\$552,024	\$1,591,316	\$251,250	\$43,000	\$16,989,965
4345	Wawasee Community School Corp	\$13,552,887	\$3,226,946	\$576,504	\$1,619,433	\$993,500	\$66,000	\$20,035,270
1885	Wes-Del Community Schools	\$3,819,095	\$815,460	\$171,360	\$408,284	\$52,425	\$16,000	\$5,282,624
6630	West Central School Corp	\$3,922,164	\$1,020,246	\$199,512	\$433,817	\$209,500	\$15,000	\$5,800,239

Corp	Corp Name	FY2014 Basic Grant	FY2014	FY2014 Full Day Kindergarten Grant	FY2014 Special Education Grant		FY2014 Honors Grant	FY2014 State Tuition Support
0940	West Clark Community Schools	\$20,135,446	\$3,580,090	\$778,464	\$2,111,133	\$465,800	\$121,000	\$27,191,933
7875	West Lafayette Com School Corp	\$10,208,121	\$662,265	\$336,600	\$864,361	\$69,875	\$106,000	\$12,247,222
6065	West Noble School Corporation	\$10,964,366	\$3,984,440	\$529,992	\$831,955	\$468,250	\$39,000	\$16,818,003
8220	West Washington School Corp	\$4,195,171	\$1,014,712	\$129,744	\$453,915	\$170,400	\$16,000	\$5,979,942
0615	Western Boone Co Com Sch Dist	\$7,562,837	\$1,376,439	\$319,464	\$773,634	\$253,975	\$50,000	\$10,336,349
3490	Western School Corp	\$11,578,989	\$1,757,680	\$439,416	\$857,181	\$148,725	\$78,000	\$14,859,991
8355	Western Wayne Schools	\$4,509,690	\$1,167,744	\$190,944	\$475,610	\$220,000	\$29,000	\$6,592,988
3030	Westfield-Washington Schools	\$29,355,505	\$2,536,306	\$1,332,936	\$3,483,822	\$532,325	\$223,000	\$37,463,894
4525	Westview School Corporation	\$10,128,331	\$2,211,009	\$598,536	\$947,819	\$117,825	\$27,000	\$14,030,520
2980	White River Valley Sch Dist	\$3,994,237	\$887,605	\$168,912	\$220,852	\$104,175	\$7,000	\$5,382,781
4760	Whiting School City	\$5,784,278	\$1,639,278	\$172,584	\$437,130	\$84,750	\$30,000	\$8,148,020
4455	Whitko Community School Corp	\$7,145,917	\$1,574,963	\$254,592	\$1,241,959	\$197,050	\$45,000	\$10,459,481
8665	Whitley Co Cons Schools	\$15,555,023	\$2,492,236	\$641,376	\$1,550,085	\$739,600	\$112,000	\$21,090,320
9845	Xavier School of Excellence	\$1,382,123	\$479,045	\$99,144	\$116,231	\$0	\$0	\$2,076,543
1910	Yorktown Community Schools	\$10,534,972	\$1,566,549	\$476,136	\$846,147	\$203,200	\$72,000	\$13,699,004
0630	Zionsville Community Schools	\$28,767,443	\$721,157	\$1,003,680	\$2,907,283	\$77,900	\$301,000	\$33,778,463
	Statewide	\$4,560,189,077	\$1,144,499,350	\$196,482,600	\$516,903,719	\$98,579,175	\$22,033,000	\$6,538,686,921

						FY2015 Career and		
		FY2015 Basic	FY2015	FY2015 Full Day	FY2015 Special	Technical Education	FY2015	FY2015 State
Corp	Corp Name		Complexity Grant	Kindergarten Grant	Education Grant		Honors Grant	Tuition Suport
9545	21st Century Charter Sch of Gary	\$3,230,040	\$1,823,835	\$149,556	\$154,780	\$10,875	\$0	\$5,369,086
0015	Adams Central Community Schools	\$5,372,524	\$709,169	\$258,324	\$550,114	\$147,350	\$48,000	\$7,085,481
5265	Alexandria Com School Corp	\$7,115,321	\$1,804,883	\$311,472	\$792,949	\$85,925	\$42,000	\$10,152,550
5275	Anderson Community School Corp	\$30,134,979	\$12,794,528	\$1,519,044	\$4,790,576	\$449,225	\$85,000	\$49,773,352
9790	Anderson Preparatory Academy	\$3,761,340	\$1,183,317	\$133,488	\$357,351	\$0	\$16,000	\$5,451,496
9715	Andrew Academy	\$991,710	\$529,736	\$63,036	\$69,772	\$0	\$0	\$1,654,254
9615	Andrew J Brown Academy	\$2,679,955	\$1,429,490	\$248,436	\$142,522	\$0	\$0	\$4,500,403
5470	Argos Community Schools	\$2,700,229	\$652,918	\$134,724	\$262,026	\$74,975	\$19,000	\$3,843,872
9685	Aspire Charter Academy	\$3,352,136	\$1,777,063	\$201,468	\$203,991	\$0	\$0	\$5,534,658
2435	Attica Consolidated Sch Corp	\$3,401,993	\$919,157	\$135,960	\$409,263	\$86,425	\$19,000	\$4,971,798
3315	Avon Community School Corp	\$40,010,108	\$5,193,289	\$1,559,832	\$4,014,836	\$980,150	\$336,000	\$52,094,215
1315	Barr-Reeve Com Schools Inc	\$3,449,424	\$444,973	\$210,120	\$233,148	\$90,550	\$28,000	\$4,456,215
0365	Bartholomew Con School Corp	\$49,111,495	\$10,151,315	\$2,145,696	\$4,803,613	\$1,515,250	\$397,000	\$68,124,369
6895	Batesville Community Sch Corp	\$9,487,888	\$1,258,102	\$331,248	\$842,892	\$265,050	\$88,000	\$12,273,180
2260	Baugo Community Schools	\$8,414,852	\$1,768,807	\$313,944	\$629,319	\$220,425	\$41,000	\$11,388,347
9830	Beacon Academy	\$148,761	\$48,163	\$0	\$34,110	\$0	\$0	\$231,034
5380	Beech Grove City Schools	\$13,291,475	\$4,449,993	\$575,976	\$1,719,152	\$739,300	\$39,000	\$20,814,896
0395	Benton Community School Corp	\$8,286,608	\$1,930,753	\$358,440	\$1,531,102	\$182,275	\$43,000	\$12,332,178
0515	Blackford County Schools	\$7,880,589	\$2,069,488	\$327,540	\$788,947	\$158,375	\$43,000	\$11,267,939
2920	Bloomfield School District	\$3,999,600	\$874,325	\$169,332	\$308,380	\$97,050	\$24,000	\$5,472,687
3405	Blue River Valley Schools	\$2,754,673	\$558,175	\$121,128	\$240,793	\$88,100	\$14,000	\$3,776,869
5480	Bremen Public Schools	\$6,625,875	\$1,337,107	\$217,536	\$598,687	\$237,150	\$33,000	\$9,049,355
0670	Brown County School Corporation	\$8,779,518	\$2,319,557	\$311,472	\$1,758,768	\$127,300	\$43,000	\$13,339,615
3305	Brownsburg Community Sch Corp	\$35,363,477	\$3,964,225	\$1,519,044	\$3,456,580	\$753,150	\$332,000	\$45,388,476
3695	Brownstown Cnt Com Sch Corp	\$7,385,070	\$1,562,682	\$289,224	\$715,381	\$268,550	\$52,000	\$10,272,907
9620	Burris Laboratory School	\$2,844,112	\$326,556	\$110,004	\$247,920	\$0	\$23,000	\$3,551,592
3455	C A Beard Memorial School Corp	\$5,371,824	\$1,218,276	\$211,356	\$711,699	\$166,375	\$28,000	\$7,707,530
9725	Canaan Community Academy	\$446,086	\$142,837	\$55,620	\$112,055	\$0	\$0	\$756,598
6340	Cannelton City Schools	\$1,103,041	\$445,533	\$58,092	\$189,368	\$6,300	\$6,000	\$1,808,334
9880	Career Academy at South Bend	\$2,298,088	\$765,032	\$0	\$448,709	\$86,075	\$2,000	\$3,599,904
3060	Carmel Clay Schools	\$70,239,309	\$3,462,812	\$2,625,264	\$6,312,035	\$941,275	\$610,000	\$84,190,695
9755	Carpe Diem - Meridian Campus	\$1,233,042	\$305,896	\$0	\$162,465	\$0	\$0	\$1,701,403
0750	Carroll Consolidated Sch Corp	\$5,155,350	\$1,076,213	\$176,748	\$406,482	\$125,500	\$30,000	\$6,970,293
2650	Caston School Corporation	\$3,378,054	\$664,876	\$103,824	\$233,960	\$98,600	\$14,000	\$4,493,314
4205	Center Grove Com Sch Corp	\$34,326,034	\$3,401,698	\$1,338,588	\$3,871,037	\$936,025	\$232,000	\$44,105,382
8360	Centerville-Abington Com Schs	\$7,624,741	\$1,585,953	\$384,396	\$566,388	\$175,100	\$35,000	\$10,371,578
6055	Central Noble Com School Corp	\$5,570,080	\$1,182,655	\$216,300	\$643,601	\$146,400	\$15,000	\$7,774,036
9645	Challenge Foundation Academy	\$2,019,427	\$755,672	\$189,108	\$146,384	\$0	\$0	\$3,110,591
9445	Charles A Tindley Accelerated Schl	\$1,274,521	\$384,860	\$0	\$62,712	\$0	\$17,000	\$1,739,093
9310	Charter School of the Dunes	\$2,904,058	\$1,167,575	\$140,904	\$351,084	\$0	\$0	\$4,563,621
9380	Christel House Academy South	\$2,745,327	\$1,542,786	\$135,960	\$189,999	\$0	\$9,000	\$4,623,072
9395	Christel House Academy West	\$483,105	\$206,416	\$135,960	\$13,280	\$0	\$0	\$838,761
4145	Clark-Pleasant Com School Corp	\$27,514,386	\$6,245,772	\$1,203,864	\$3,063,465	\$616,625	\$132,000	\$38,776,112
1000	Clarksville Com School Corp	\$6,092,882	\$2,578,502	\$265,740	\$875,986	\$97,725	\$20,000	\$9,930,835
1125	Clay Community Schools	\$18,654,802	\$4,833,452	\$774,972	\$2,237,258	\$427,525	\$68,000	\$26,996,009
1150	Clinton Central School Corp	\$4,388,612	\$987,873	\$159,444	\$335,564	\$99,600	\$31,000	\$6,002,093
1160	Clinton Prairie School Corp	\$4,928,232	\$1,010,891	\$195,288	\$487,757	\$105,850	\$15,000	\$6,743,018

						FY2015 Career and		
		FY2015 Basic	FY2015	FY2015 Full Day	FY2015 Special	Technical Education	FY2015	FY2015 State
Corp	Corp Name	Grant	1	Kindergarten Grant	Education Grant		Honors Grant	Tuition Suport
6750	Cloverdale Community Schools	\$5,704,441	\$1,738,882	\$197,760	\$699,972	\$219,625	\$25,000	\$8,585,680
9320	Community Montessori Inc	\$2,377,213	\$442,875	\$121,128	\$404,876	\$0	\$5,000	\$3,351,092
1170	Community Schools of Frankfort	\$13,843,567	\$5,418,367	\$647,664	\$1,304,333	\$340,500	\$42,000	\$21,596,431
2270	Concord Community Schools	\$23,437,873	\$6,710,273	\$970,260	\$2,588,682	\$406,125	\$98,000	\$34,211,213
2440	Covington Community Sch Corp	\$4,080,136	\$821,738	\$140,904	\$370,105	\$118,100	\$9,000	\$5,539,983
1900	Cowan Community School Corp	\$3,480,387	\$560,693	\$132,252	\$269,312	\$43,150	\$9,000	\$4,494,794
1300	Crawford Co Com School Corp	\$7,166,726	\$2,163,594	\$262,032	\$875,980	\$167,175	\$28,000	\$10,663,507
5855	Crawfordsville Com Schools	\$10,137,408	\$3,133,469	\$558,672	\$1,326,740	\$137,575	\$56,000	\$15,349,864
3710	Crothersville Community Schools	\$2,374,877	\$539,760	\$134,724	\$261,927	\$52,525	\$17,000	\$3,380,813
4660	Crown Point Community Sch Corp	\$35,475,927	\$4,086,808	\$1,383,084	\$3,161,360	\$619,025	\$267,000	\$44,993,204
5455	Culver Community Schools Corp	\$4,059,957	\$1,138,478	\$149,556	\$333,887	\$56,625	\$10,000	\$5,748,503
1940	Daleville Community Schools	\$4,027,818	\$817,172	\$212,592	\$236,356	\$22,950	\$20,000	\$5,336,888
9920	Damar Charter Academy	\$743,095	\$459,827	\$4,944	\$1,059,910	\$0	\$0	\$2,267,776
3325	Danville Community School Corp	\$11,151,869	\$1,605,874	\$441,252	\$1,000,777	\$252,275	\$82,000	\$14,534,047
1655	Decatur County Com Schools	\$9,385,003	\$2,183,880	\$378,216	\$1,042,888	\$336,325	\$52,000	\$13,378,312
1835	DeKalb Co Ctl United Sch Dist	\$16,274,676	\$3,435,599	\$697,104	\$1,564,160	\$406,675	\$73,000	\$22,451,214
1805	DeKalb Co Eastern Com Sch Dist	\$6,757,814	\$1,713,592	\$239,784	\$786,369	\$160,250	\$30,000	\$9,687,809
1875	Delaware Community School Corp	\$11,417,043	\$2,343,916	\$469,680	\$1,166,417	\$180,100	\$68,000	\$15,645,156
0755	Delphi Community School Corp	\$6,359,187	\$1,651,476	\$306,528	\$533,083	\$319,400	\$54,000	\$9,223,674
9870	Discovery Charter School	\$2,175,385	\$256,043	\$159,444	\$122,893	\$0	\$0	\$2,713,765
9795	Dr Robert H Faulkner Academy	\$657,739	\$239,772	\$69,216	\$18,387	\$0	\$0	\$985,114
6470	Duneland School Corporation	\$25,978,819	\$3,533,108	\$993,744	\$3,242,302	\$549,050	\$170,000	\$34,467,023
0255	East Allen County Schools	\$39,649,570	\$10,007,562	\$1,433,760	\$3,565,996	\$692,375	\$226,000	\$55,575,263
9595	East Chicago Lighthouse Charter	\$1,907,852	\$1,025,477	\$105,060	\$85,317	\$0	\$0	\$3,123,706
9555	East Chicago Urban Enterprise Acad	\$1,939,471	\$933,775	\$121,128	\$85,629	\$0	\$0	\$3,080,003
2725	East Gibson School Corporation	\$4,268,570	\$736,923	\$176,748	\$605,386	\$71,450	\$11,000	\$5,870,077
6060	East Noble School Corp	\$16,256,329	\$3,828,371	\$642,720	\$2,387,292	\$495,575	\$121,000	\$23,731,287
6510	East Porter County School Corp	\$10,749,635	\$1,069,597	\$417,768	\$1,216,946	\$285,750	\$55,000	\$13,794,696
$8215 \\ 2815$	East Washington School Corp Eastbrook Community Sch Corp	\$6,748,667	\$1,701,093 \$1,298,389	\$196,524	\$727,854 \$680,197	\$210,225 \$158,225	\$40,000 \$37,000	\$9,624,363 \$9,209,620
2940	Eastern Greene Schools	\$6,758,945 \$5,711,468	\$1,416,969	\$276,864 \$207,648	\$590,225	\$99,850	\$20,000 \$20,000	\$8,046,160
3145	Eastern Hancock Co Com Sch Corp	\$5,711,466 \$5,300,279	\$1,416,969 \$839.563	\$207,646 \$163,152	\$655,834	\$188.600	\$39,000	\$7.186.428
3480	Eastern Hancock Co Com Sch Corp Eastern Howard School Corp	\$6,433,268	\$839,363 \$973,350	\$163,152 \$234,840	\$650,834 \$554,203	\$188,600 \$110,150	\$55,000 \$55,000	\$1,186,428 \$8,360,811
6620	Eastern Pulaski Com Sch Corp	\$5,889,727	\$1,121,652	\$234,640 \$231,132	\$550,150	\$110,150 \$113,950	\$25,000 \$25,000	\$7,931,611
4215	Edinburgh Community Sch Corp	\$4,256,766	\$1,121,632 \$1,432,104	\$158,208	\$537.174	\$85,800	\$20,000	\$6,490,052
2305	Elkhart Community Schools	\$56,208,662	\$1,452,104 \$19,954,136	\$2,515,260	\$5,521,172	\$920,600	\$20,000 \$151,000	\$85,270,830
5280	Elwood Community School Corp	\$6,398,571	\$2,210,508	\$323,832	\$706,944	\$221,850	\$30,000	\$9,891,705
5260 5910	Eminence Community School Corp	\$1,779,827	\$2,210,508 \$396,459	\$525,052 \$53,148	\$233,659	\$221,000 \$94,400	\$50,000 \$7,000	\$2,564,493
9365	Enlace Academy	\$837,997	\$501,612	\$140,904	\$255,659 \$34,954	\$94,400 \$0	\$1,000 \$0	\$2,564,495 \$1,515,467
7995	Evansville Vanderburgh Sch Corp	\$97,614,066	\$28,718,156	\$4,288,920	\$11,330,237	\$1,800,450	\$423,000	\$1,515,467 \$144,174,829
7995 2155	Fairfield Community Schools	\$9,070,150	\$1,049,424	\$4,268,920 \$459,792	\$11,550,257 \$958,776	\$200,250	\$423,000 \$64,000	\$11,802,392
9370	Fall Creek Academy	\$876,117	\$520,939	\$459,792	\$154,515	\$200,250 \$0	\$04,000 \$0	\$1,551,571
2395	Fan Creek Academy Fayette County School Corp	\$15,635,569	\$5,183,190	\$635,304	\$1,696,422	\$649,600	\$83,000	\$23,883,085
9390	Flanner House Elementary School	\$166,437	\$92,818	\$21,939	\$1,696,422 \$11,133	\$049,600 \$0	\$05,000 \$0	\$292,327
9390 0370	Flat Rock-Hawcreek School Corp	\$3,896,281	\$859,065	\$21,939 \$148,320	\$272,624	\$115,250	\$18,000	\$5,309,540
$0370 \\ 0235$	Fort Wayne Community Schools	\$129,559,724	\$47,678,091	\$6,056,400	\$272,624 \$15,444,395	\$1,788,250	\$18,000 \$508,000	\$201,034,860
4225	Franklin Community School Corp	\$22,384,101	\$4,718,571	\$901,044	\$2,524,227	\$1,700,250 \$443,525	\$123,000	\$31,094,468
4440	Frankini Community School Corp	φ22,504,101	φ4,110,911	φ301,044	φΔ,ΘΔ4,ΔΔ1	φ440,020	φ120,000	фэ1,0э4,400

						FY2015 Career and		
		FY2015 Basic	FY2015	FY2015 Full Day	FY2015 Special	Technical Education	FY2015	FY2015 State
Corp	Corp Name		Complexity Grant	Kindergarten Grant	Education Grant		Honors Grant	Tuition Suport
2475	Franklin County Com Sch Corp	\$11,715,199	\$2,769,481	\$365,856	\$1,111,708	\$204,225	\$66,000	\$16,232,469
5310	Franklin Township Com Sch Corp	\$38,280,809	\$7,307,821	\$1,658,712	\$5,281,632	\$625,100	\$194,000	\$53,348,074
5245	Frankton-Lapel Community Schs	\$12,946,807	\$2,251,451	\$590,808	\$1,292,534	\$170,625	\$65,000	\$17,317,225
7605	Fremont Community Schools	\$4,417,247	\$1,032,871	\$187,872	\$393,581	\$87,600	\$43,000	\$6,162,171
8525	Frontier School Corporation	\$3,315,255	\$465,791	\$129,780	\$468,881	\$124,775	\$18,000	\$4,522,482
1820	Garrett-Keyser-Butler Com	\$7,849,504	\$2,049,512	\$290,460	\$794,616	\$301,375	\$43,000	\$11,328,467
4690	Gary Community School Corp	\$35,631,306	\$15,098,207	\$1,444,884	\$4,194,680	\$712,850	\$25,000	\$57,106,927
9535	Gary Lighthouse Charter School	\$7,113,033	\$3,140,434	\$165,624	\$300,230	\$31,200	\$0	\$10,750,521
9885	Gary Middle College	\$804,762	\$353,513	\$0	\$15,145	\$2,775	\$0	\$1,176,195
9665	Geist Montessori Academy	\$1,537,792	\$253,737	\$70,452	\$277,500	\$0	\$0	\$2,139,481
2315	Goshen Community Schools	\$28,750,903	\$10,344,559	\$1,367,016	\$2,910,632	\$363,800	\$96,000	\$43,832,910
1010	Greater Clark County Schools	\$45,597,418	\$12,557,531	\$2,163,000	\$5,873,948	\$1,173,250	\$191,000	\$67,556,147
2120	Greater Jasper Con Schs	\$14,078,650	\$2,147,002	\$530,244	\$1,469,951	\$445,875	\$111,000	\$18,782,722
6755	Greencastle Community Sch Corp	\$8,473,198	\$2,265,726	\$352,260	\$1,001,634	\$220,425	\$37,000	\$12,350,243
3125	Greenfield-Central Com Schools	\$19,835,748	\$3,560,532	\$866,436	\$2,949,518	\$394,850	\$148,000	\$27,755,084
1730	Greensburg Community Schools	\$9,931,038	\$2,595,970	\$437,544	\$1,100,139	\$248,275	\$50,000	\$14,362,966
4245	Greenwood Community Sch Corp	\$16,617,555	\$3,966,622	\$678,564	\$2,134,724	\$322,475	\$72,000	\$23,791,940
4700	Griffith Public Schools	\$10,399,876	\$2,504,291	\$443,724	\$857,247	\$226,400	\$42,000	\$14,473,538
7610	Hamilton Community Schools	\$1,945,672	\$366,863	\$76,632	\$230,669	\$63,175	\$19,000	\$2,702,011
3025	Hamilton Heights School Corp	\$9,831,179	\$1,570,031	\$333,720	\$1,126,537	\$159,275	\$50,000	\$13,070,742
3005	Hamilton Southeastern Schools	\$91,057,684	\$6,173,739	\$3,616,536	\$8,623,706	\$849,275	\$620,000	\$110,940,940
9705	Hammond Academy of Science & Tech	\$2,627,290	\$668,156	\$0	\$94,112	\$24,175	\$16,000	\$3,429,733
4580	Hanover Community School Corp	\$9,394,176	\$1,161,114	\$378,216	\$834,828	\$286,125	\$46,000	\$12,100,459
9650	Herron Charter	\$3,711,951	\$610,925	\$0	\$518,048	\$1,050	\$86,000	\$4,927,974
9865	Hoosier Acad Virtual Charter	\$13,737,950	\$2,488,092	\$369,564	\$1,745,054	\$0	\$3,000	\$18,343,660
9805	Hoosier Academy - Indianapolis	\$1,218,896	\$171,890	\$25,956	\$209,146	\$0	\$5,000	\$1,630,888
9655	Hope Academy	\$142,198	\$15,556	\$0	\$28,025	\$0	\$0	\$185,779
3625	Huntington Co Com Sch Corp	\$23,641,604	\$5,416,283	\$977,676	\$2,511,955	\$589,025	\$121,000	\$33,257,543
9850	Imagine Life Sciences Acad - West	\$2,485,007	\$1,168,451	\$161,916	\$266,615	\$0	\$0	\$4,081,989
9625	IN Acad for Sci Math Humanities	\$1,463,377	\$144,483	\$0	\$11,681	\$0	\$137,000	\$1,756,541
9375	IN Math & Science Academy - South	\$1,187,742	\$487,652	\$122,364	\$117,385	\$0	\$0	\$1,915,143
9435	Indiana Achievement Academy	\$369,554	\$0	\$0	\$89,806	\$0	\$0	\$459,360
9905	Indiana Connections Academy	\$13,733,822	\$3,814,951	\$191,580	\$2,104,872	\$0	\$23,000	\$19,868,225
9765	Indiana Cyber Charter Sch Inc	\$4,765,091	\$450,042	\$97,644	\$604,608	\$0	\$0	\$5,917,385
9785	Indiana Math and Science Academy	\$2,312,995	\$1,083,870	\$179,220	\$120,625	\$0	\$5,000	\$3,701,710
9895	Indiana Math Science Academy North	\$3,194,158	\$1,514,032	\$181,692	\$376,939	\$0	\$0	\$5,266,821
9890	Indiana Virtual School	\$2,313,913	\$1,028,406	\$0	\$275,054	\$0	\$0	\$3,617,373
9780	Indianapolis Academy of Excell-CFA	\$271,012	\$138,091	\$55,620	\$11,725	\$0	\$0	\$476,448
9670	Indianapolis Metropolitan High Sch	\$1,208,676	\$781,166	\$0	\$301,037	\$157,650	\$4,000	\$2,452,529
5385	Indianapolis Public Schools	\$144,913,588	\$65,498,187	\$7,506,228	\$21,559,615	\$908,475	\$160,000	\$240,546,093
9575	Indpls Lighthouse Charter School	\$5,210,957	\$2,578,299	\$105,060	\$310,847	\$58,475	\$13,000	\$8,276,638
9735	Inspire Academy - A Sch of Inquiry	\$682,316	\$295,034	\$87,756	\$99,488	\$0	\$0	\$1,164,594
9330	Irvington Community School	\$4,794,222	\$1,311,723	\$175,512	\$432,009	\$1,500	\$17,000	\$6,731,966
6900	Jac-Cen-Del Community Sch Corp	\$3,854,245	\$846,597	\$153,264	\$431,948	\$97,350	\$25,000	\$5,408,404
3945	Jay School Corp	\$15,226,547	\$4,219,284	\$692,160	\$2,719,551	\$1,048,425	\$81,000	\$23,986,967
4015	Jennings County Schools	\$19,520,620	\$6,299,284	\$834,300	\$2,519,741	\$528,900	\$80,000	\$29,782,845
7150	John Glenn School Corporation	\$8,203,850	\$1,906,577	\$383,160	\$690,595	\$130,700	\$48,000	\$11,362,882

		TWO ALE D	TW0045		TW2227 G	FY2015 Career and	TW10045	THOUSAN CO.
a	G N	FY2015 Basic	FY2015	FY2015 Full Day	FY2015 Special	Technical Education	FY2015	FY2015 State
Corp	Corp Name		Complexity Grant	Kindergarten Grant	Education Grant		Honors Grant	Tuition Suport
9495	Joshua Academy	\$1,005,700	\$541,671	\$122,364	\$34,509	\$0	\$0	\$1,704,244
3785	Kankakee Valley School Corp	\$15,356,129	\$2,893,092	\$0	\$1,852,798	\$520,625	\$96,000	\$20,718,644
9400	KIPP Indpls College Preparatory	\$1,525,178	\$838,847	\$0	\$208,786	\$0	\$0	\$2,572,811
9410	KIPP Indy Unite Elementary	\$241,555	\$126,143	\$247,200	\$20,564	\$0	\$0	\$635,462
7525	Knox Community School Corp	\$8,208,437	\$2,551,182	\$317,652	\$621,157	\$274,225	\$24,000	\$11,996,653
3500	Kokomo School Corporation	\$26,803,217	\$9,172,053	\$1,238,472	\$3,660,442	\$865,025	\$87,000	\$41,826,209
7855	Lafayette School Corporation Lake Central School Corp	\$31,368,199	\$10,768,723	\$1,705,680	\$5,114,557	\$536,950	\$106,000	\$49,600,109
$4615 \\ 4650$	Lake Central School Corp Lake Ridge Schools	\$42,222,371 \$8,936,771	\$4,264,487 \$4,401,189	\$1,390,500 \$333,720	\$4,279,001 \$1,034,954	\$749,875 \$1,091,100	\$307,000 \$11,000	\$53,213,234 \$15,808,734
4680			1 / /	\$306,528	\$1,034,934 \$676,236	\$1,091,100 \$110,425		' ' '
	Lake Station Community Schools Lakeland School Corporation	\$6,482,810	\$2,842,132	' '	\$1,096,270	' '	\$11,000	\$10,429,131
4535 3160	Lanesville Community School Corp	\$9,427,432	\$2,686,829 \$277,807	\$419,004 \$113,712	\$1,096,270 \$249,039	\$404,000 \$124,125	\$45,000	\$14,078,535 \$3,913,137
4945	LaPorte Community School Corp	\$3,121,454 \$27,863,731	' '	\$1,198,920	\$2,882,509	\$500,325	\$27,000 \$147,000	\$40,026,519
4945 1620	Lawrenceburg Com School Corp	\$9,026,689	\$7,434,034 \$1,905,674	\$378,216	\$2,882,509	\$130,025	\$42,000	\$12,385,354
0665	Lebanon Community School Corp	\$15,684,283	\$3,554,044	\$723,060	\$2,345,487	\$493,350	\$78,000 \$78,000	\$22,878,224
1895	Liberty-Perry Com School Corp	\$5,170,339	\$1,245,992	\$725,060 \$229,896	\$488,404	\$101,275	\$75,000 \$35,000	\$7,270,906
2950	Linton-Stockton School Corp	\$6,162,176	\$1,245,992 \$1,601,548	\$229,696 \$302,820	\$463,580	\$101,275 \$104,750	\$18,000 \$18,000	\$8,652,874
2950 0875	Logansport Community Sch Corp	\$18,088,444	\$5,281,810	\$799,692	\$1,684,555	\$745,600	\$88,000	\$26,688,101
5525	Loogootee Community Sch Corp	\$4,298,943	\$837,274	\$144,612	\$500,714	\$65,950	\$25,000	\$5,872,493
8445	M S D Bluffton-Harrison	\$6,798,304	\$1,565,534	\$391,812	\$752,422	\$169,475	\$25,000	\$9,702,547
6460	M S D Blutton-Harrison M S D Boone Township	\$5,298,997	\$823,971	\$216,300	\$647,483	\$97,225	\$25,000	\$7,108,976
5300	M S D Doone Township	\$27,300,678	\$8,755,322	\$1,177,908	\$3,257,065	\$354,750	\$78,000	\$40,923,723
5330	M S D Lawrence Township	\$65,617,975	\$20,033,153	\$2,579,532	\$7,891,554	\$1,770,950	\$335,000	\$98,228,164
5925	M S D Martinsville Schools	\$21,877,697	\$5,430,028	\$954,192	\$2,524,652	\$559,325	\$101,000	\$31,446,894
6590	M S D Mount Vernon	\$10,128,121	\$1,835,809	\$359,676	\$1,346,467	\$205,000	\$61,000	\$13,936,073
6600	M S D North Posey Co Schools	\$6,448,834	\$901,701	\$286.752	\$872.078	\$187,125	\$58,000	\$8,754,490
4860	M S D of New Durham Township	\$4,139,261	\$754,423	\$189,108	\$389,847	\$144,175	\$22,000	\$5,638,814
5350	M S D Pike Township	\$49,145,118	\$15,829,614	\$2,192,664	\$5,007,314	\$851,200	\$125,000	\$73,150,910
2960	M S D Shakamak Schools	\$3,900,078	\$1,035,984	\$173,040	\$279,014	\$79,725	\$22,000	\$5,489,841
0125	M S D Southwest Allen County Schls	\$31,000,093	\$2,331,190	\$1,219,932	\$2,504,946	\$585,550	\$225,000	\$37,866,711
7615	M S D Steuben County	\$12,786,263	\$2,968,966	\$479,568	\$1,418,316	\$222,375	\$73,000	\$17,948,488
8050	M S D Wabash County Schools	\$9,725,587	\$2,087,110	\$396,756	\$1,067,375	\$341,700	\$50,000	\$13,668,528
8115	M S D Warren County	\$5,108,056	\$1,122,688	\$237,312	\$561,843	\$134,275	\$18,000	\$7,182,174
5360	M S D Warren Township	\$52,161,071	\$20,593,218	\$2,133,336	\$7,214,632	\$1,588,725	\$118,000	\$83,808,982
5370	M S D Washington Township	\$49,332,772	\$14,661,738	\$2,166,708	\$6,582,385	\$731,700	\$303,000	\$73,778,303
5375	M S D Wayne Township	\$68,661,289	\$28,645,544	\$3,146,856	\$8,843,534	\$1,730,025	\$293,000	\$111,320,248
5615	Maconaguah School Corp	\$10,739,549	\$2,706,654	\$447,432	\$1,019,676	\$209,750	\$30,000	\$15,153,061
3995	Madison Consolidated Schools	\$12,705,485	\$3,460,978	\$444,960	\$1,618,601	\$365,625	\$82,000	\$18,677,649
2825	Madison-Grant United Sch Corp	\$5,605,255	\$1,319,834	\$186,636	\$608,815	\$125,250	\$38,000	\$7,883,790
8045	Manchester Community Schools	\$7,223,283	\$1,806,484	\$296,640	\$736,620	\$207,300	\$25,000	\$10,295,327
2865	Marion Community Schools	\$17,295,164	\$6,188,948	\$777,444	\$1,899,374	\$602,225	\$65,000	\$26,828,155
3640	Medora Community School Corp	\$1,120,154	\$376,688	\$49,440	\$125,673	\$15,000	\$4,000	\$1,690,955
4600	Merrillville Community School	\$29,459,296	\$9,138,291	\$1,107,456	\$2,804,147	\$317,525	\$85,000	\$42,911,715
4925	Michigan City Area Schools	\$25,011,765	\$9,554,472	\$1,247,124	\$3,539,259	\$580,775	\$84,000	\$40,017,395
2275	Middlebury Community Schools	\$19,600,618	\$2,945,989	\$868,908	\$1,586,559	\$300,125	\$130,000	\$25,432,199
6910	Milan Community Schools	\$5,263,582	\$1,129,037	\$174,276	\$583,417	\$169,725	\$32,000	\$7,352,037
3335	Mill Creek Community Sch Corp	\$6,796,788	\$1,137,110	\$302,820	\$620,683	\$185,475	\$62,000	\$9,104,876
	0-10 00 J John Corp	+ -,,	T-,,++0	+===,===	+,000	Ţ-30 ,1. 0	+, - 0	T-,,

						FY2015 Career and		
		FY2015 Basic	FY2015	FY2015 Full Day	FY2015 Special	Technical Education	FY2015	FY2015 State
Corp	Corp Name	Grant	Complexity Grant	Kindergarten Grant	Education Grant	Grant	Honors Grant	Tuition Suport
2855	Mississinewa Community School Corp	\$10,937,701	\$3,462,866	\$375,744	\$1,101,558	\$197,275	\$56,000	\$16,131,144
5085	Mitchell Community Schools	\$7,223,379	\$2,019,664	\$334,956	\$915,637	\$80,525	\$33,000	\$10,607,161
6820	Monroe Central School Corp	\$4,431,730	\$1,193,465	\$194,052	\$438,126	\$73,600	\$15,000	\$6,345,973
5740	Monroe County Com Sch Corp	\$47,252,981	\$8,718,159	\$1,935,576	\$5,460,697	\$832,650	\$388,000	\$64,588,063
5900	Monroe-Gregg School District	\$6,512,393	\$1,140,967	\$226,188	\$744,921	\$144,950	\$29,000	\$8,798,419
5930	Mooresville Con School Corp	\$19,505,071	\$3,910,752	\$824,412	\$1,806,370	\$569,750	\$114,000	\$26,730,355
3135	Mt Vernon Community Sch Corp	\$15,813,683	\$1,973,556	\$585,864	\$1,791,045	\$281,525	\$109,000	\$20,554,673
1970	Muncie Community Schools	\$26,533,502	\$10,475,440	\$1,265,664	\$4,147,080	\$446,650	\$72,000	\$42,940,336
9730	Neighbors' New Vistas High School	\$937,510	\$286,437	\$0	\$63,378	\$1,500	\$0	\$1,288,825
8305	Nettle Creek School Corp	\$4,880,569	\$1,103,985	\$190,344	\$594,300	\$153,600	\$22,000	\$6,944,798
2400	New Albany-Floyd Co Con Sch	\$49,977,911	\$11,025,103	\$2,080,188	\$6,166,031	\$1,241,325	\$320,000	\$70,810,558
3445	New Castle Community Sch Corp	\$15,150,861	\$4,534,656	\$630,360	\$1,947,906	\$342,425	\$64,000	\$22,670,208
9340	New Community School	\$1,043,296	\$259,116	\$90,228	\$163,843	\$0	\$0	\$1,556,483
4805	New Prairie United School Corp	\$13,265,605	\$2,532,409	\$543,840	\$1,336,058	\$325,075	\$53,000	\$18,055,987
9930	Nexus Academy of Indianapolis	\$513,584	\$136,866	\$0	\$47,388	\$0	\$0	\$697,838
4255	Nineveh-Hensley-Jackson United	\$7,953,859	\$1,337,036	\$299,112	\$744,431	\$252,800	\$34,000	\$10,621,238
3070	Noblesville Schools	\$43,446,917	\$5,257,106	\$1,897,260	\$5,253,874	\$793,100	\$276,000	\$56,924,257
0025	North Adams Community Schools	\$7,727,949	\$1,813,751	\$292,932	\$914,949	\$277,425	\$83,000	\$11,110,006
6375	North Central Parke Comm Schl Corp	\$5,615,951	\$1,492,513	\$322,596	\$801,132	\$204,125	\$23,000	\$8,459,317
1375	North Daviess Com Schools	\$5,283,010	\$1,066,736	\$262,032	\$489,284	\$158,975	\$23,000	\$7,283,037
2735	North Gibson School Corp	\$9,065,701	\$2,265,516	\$370,800	\$1,766,713	\$145,125	\$56,000	\$13,669,855
3180	North Harrison Com School Corp	\$9,695,679	\$2,084,581	\$421,476	\$1,206,088	\$300,350	\$40,000	\$13,748,174
7515	North Judson-San Pierre Sch Corp	\$5,584,370	\$1,329,406	\$200,232	\$596,886	\$101,525	\$19,000	\$7,831,419
4315	North Knox School Corp	\$6,439,950	\$1,566,076	\$255,852	\$448,530	\$105,500	\$32,000	\$8,847,908
5075	North Lawrence Com Schools	\$21,988,656	\$5,437,818	\$948,012	\$3,038,063	\$586,000	\$124,000	\$32,122,549
5620	North Miami Community Schools	\$4,467,254	\$820,044	\$132,252	\$399,794	\$153,300	\$20,000	\$5,992,644
5835	North Montgomery Com Sch Corp	\$8,514,849	\$1,614,424	\$348,552	\$1,109,501	\$210,800	\$54,000	\$11,852,126
5945	North Newton School Corp	\$6,304,141	\$1,468,963	\$231,132	\$628,715	\$169,925	\$26,000	\$8,828,876
6715	North Putnam Community Schools	\$6,660,324	\$1,589,824	\$215,064	\$1,061,346	\$258,025	\$32,000	\$9,816,583
7385	North Spencer County Sch Corp	\$8,621,597	\$1,180,291	\$347,316	\$978,194	\$244,550	\$67,000	\$11,438,948
8010	North Vermillion Com Sch Corp	\$3,347,307	\$788,391	\$118,656	\$297,944	\$83,000	\$23,000	\$4,658,298
3295	North West Hendricks Schools	\$8,263,481	\$846,182	\$276,864	\$833,881	\$224,325	\$48,000	\$10,492,733
8515	North White School Corp	\$3,808,361	\$1,266,264	\$179,220	\$296,155	\$97,150	\$16,000	\$5,663,150
2040	Northeast Dubois Co Sch Corp	\$4,019,279	\$589,097	\$165,624	\$700,530	\$125,875	\$41,000	\$5,641,405
7645	Northeast School Corp	\$4,292,715	\$1,114,886	\$170,568	\$449,082	\$94,225	\$25,000	\$6,146,476
8375	Northeastern Wayne Schools	\$5,473,438	\$1,121,511	\$191,580	\$589,295	\$97,725	\$19,000	\$7,492,549
8435	Northern Wells Com Schools	\$10,411,275	\$1,586,681	\$416,532	\$1,103,073	\$233,200	\$55,000	\$13,805,761
0225	Northwest Allen County Schools	\$30,775,422	\$2,489,743	\$1,257,012	\$2,609,389	\$616,425	\$207,000	\$37,954,991
7350	Northwestern Con School Corp	\$6,076,629	\$1,101,689	\$208,884	\$704,657	\$156,375	\$46,000	\$8,294,234
3470	Northwestern School Corp	\$7,968,402	\$1,150,925	\$322,596	\$657,954	\$124,300	\$56,000	\$10,280,177
5625	Oak Hill United School Corp	\$7,359,314	\$1,400,570	\$316,416	\$704,746	\$117,725	\$44,000	\$9,942,771
9640	Options Charter Sch - Noblesville	\$853,182	\$209,031	\$0	\$254,359	\$0	\$0	\$1,316,572
9325	Options Charter School - Carmel	\$825,660	\$181,646	\$0	\$313,254	\$7,500	\$0	\$1,328,060
7495	Oregon-Davis School Corp	\$2,774,461	\$695,267	\$95,172	\$232,037	\$91,100	\$17,000	\$3,905,037
6145	Orleans Community Schools	\$3,725,246	\$994,946	\$129,780	\$385,206	\$108,350	\$15,000	\$5,358,528
9720	Padua Academy	\$1,064,634	\$660,562	\$63,036	\$40,150	\$0	\$0	\$1,828,382
6155	Paoli Community School Corp	\$7,227,569	\$1,977,445	\$312,708	\$822,254	\$219,600	\$41,000	\$10,600,576

						FY2015 Career and		
~		FY2015 Basic	FY2015	FY2015 Full Day	FY2015 Special	Technical Education	FY2015	FY2015 State
Corp	Corp Name		Complexity Grant	Kindergarten Grant	Education Grant		Honors Grant	Tuition Suport
9680	Paramount School Of Excellence Inc	\$2,595,095	\$1,352,561	\$191,580	\$218,735	\$0	\$0	\$4,357,971
7175	Penn-Harris-Madison Sch Corp	\$46,877,076	\$6,422,169	\$1,855,236	\$4,846,962	\$1,492,100	\$364,000	\$61,857,543
6325	Perry Central Com Schools Corp	\$5,357,279	\$1,049,423	\$221,244	\$535,846	\$195,825	\$34,000	\$7,393,617
5340	Perry Township Schools	\$64,577,712	\$19,625,176	\$3,306,300	\$7,711,968	\$606,850	\$236,000	\$96,064,006
5635	Peru Community Schools	\$9,324,638	\$3,112,563	\$394,284	\$1,039,785	\$288,575	\$51,000	\$14,210,845
9925	Phalen Ldrshp Acad - IN Inc	\$1,146,028	\$501,115	\$260,796	\$37,175	\$0	\$0	\$1,945,114
6445	Pike County School Corp	\$8,287,562	\$1,868,017	\$367,092	\$1,278,047	\$289,650	\$37,000	\$12,127,368
0775	Pioneer Regional School Corp	\$4,058,349	\$851,439	\$181,692	\$248,888	\$35,900	\$17,000	\$5,393,268
3330	Plainfield Community Sch Corp	\$23,009,539	\$3,488,250	\$1,037,004	\$2,465,519	\$399,225	\$175,000	\$30,574,537
5485	Plymouth Community School Corp	\$16,411,415	\$4,677,271	\$732,948	\$1,421,670	\$532,325	\$69,000	\$23,844,629
6550	Portage Township Schools	\$34,794,689	\$9,391,077	\$1,425,108	\$4,306,659	\$694,350	\$179,000	\$50,790,883
6520	Porter Township School Corp	\$6,291,070	\$677,548	\$217,536	\$755,099	\$97,150	\$34,000	\$8,072,403
4515	Prairie Heights Com Sch Corp	\$6,150,085	\$1,227,014	\$207,648	\$729,324	\$242,775	\$30,000	\$8,586,846
6825	Randolph Central School Corp	\$6,677,674	\$1,915,452	\$323,832	\$740,401	\$117,250	\$33,000	\$9,807,609
6835	Randolph Eastern School Corp	\$4,200,433	\$1,329,735	\$170,568	\$302,842	\$96,000	\$15,000	\$6,114,578
6805	Randolph Southern School Corp	\$2,245,448	\$514,454	\$77,868	\$198,449	\$42,375	\$11,000	\$3,089,594
9690	Renaissance Academy Charter School	\$1,043,336	\$113,871	\$81,576	\$49,920	\$0	\$0	\$1,288,703
3815	Rensselaer Central School Corp	\$7,099,483	\$1,695,364	\$278,100	\$962,588	\$209,625	\$47,000	\$10,292,160
5705	Richland-Bean Blossom C S C	\$12,225,502	\$2,222,605	\$547,548	\$1,731,342	\$156,250	\$62,000	\$16,945,247
8385	Richmond Community Schools	\$21,800,360	\$8,755,028	\$1,098,804	\$3,568,618	\$520,250	\$98,000	\$35,841,060
6080	Rising Sun-Ohio Co Com	\$3,654,984	\$666,332	\$139,668	\$327,428	\$58,450	\$14,000	\$4,860,862
4590	River Forest Community Sch Corp	\$6,613,430	\$2,599,571	\$279,336	\$632,823	\$37,450	\$12,000	\$10,174,610
2645	Rochester Community Sch Corp	\$8,171,327	\$2,151,516	\$389,340	\$914,034	\$240,775	\$46,000	\$11,912,992
9875	Rock Creek Community Academy	\$2,280,365	\$222,953	\$101,352	\$328,970	\$24,825	\$10,000	\$2,968,465
1180	Rossville Con School District	\$4,500,994	\$566,672	\$171,804	\$264,786	\$86,375	\$16,000	\$5,606,631
9465	Rural Community Schools Inc	\$638,740	\$189,387	\$43,260	\$202,570	\$0	\$0	\$1,073,957
6995	Rush County Schools	\$10,507,900	\$2,481,967	\$360,912	\$999,977	\$319,625	\$59,000	\$14,729,381
8205	Salem Community Schools	\$8,461,869	\$2,219,548	\$414,060	\$1,199,757	\$154,875	\$36,000	\$12,486,109
4670	School City of East Chicago	\$20,459,595	\$11,713,284	\$1,040,712	\$2,959,830	\$334,350	\$36,000	\$36,543,771
4710	School City of Hammond	\$57,565,703	\$29,093,709	\$2,715,492	\$6,462,299	\$831,000	\$121,000	\$96,789,203
4730	School City of Hobart	\$17,841,136	\$4,066,006	\$749,016	\$1,847,386	\$612,325	\$89,000	\$25,204,869
7200	School City of Mishawaka	\$21,601,399	\$6,828,198	\$952,956	\$3,260,347	\$608,900	\$85,000	\$33,336,800
4720	School Town of Highland	\$14,172,684	\$2,541,165	\$483,276	\$1,226,998	\$312,650	\$86,000	\$18,822,773
4740	School Town of Munster	\$17,816,000	\$1,655,098	\$477,096	\$1,530,734	\$210,325	\$193,000	\$21,882,253
5400	School Town of Speedway	\$7,921,838	\$2,247,847	\$342,372	\$1,230,848	\$89,375	\$38,000	\$11,870,280
7230	Scott County School District 1	\$5,795,068	\$2,156,523	\$268,212	\$756,769	\$66,550	\$28,000	\$9,071,122
7255	Scott County School District 2	\$11,547,773	\$3,300,342	\$504,288	\$1,494,714	\$291,850	\$62,000	\$17,200,967
9485	SE Neighborhood Sch of Excellence	\$2,011,400	\$1,146,901	\$202,704	\$204,880	\$0	\$0	\$3,565,885
3675	Seymour Community Schools	\$19,702,312	\$5,418,157	\$886,212	\$2,348,481	\$336,400	\$93,000	\$28,784,562
7285	Shelby Eastern Schools	\$5,876,749	\$989,701	\$229,896	\$575,945	\$116,850	\$39,000	\$7,828,141
7365	Shelbyville Central Schools	\$17,123,271	\$4,695,218	\$723,060	\$2,111,698	\$496,250	\$96,000	\$25,245,497
3435	Shenandoah School Corporation	\$6,119,058	\$1,201,173	\$252,144	\$605,248	\$179,775	\$40,000	\$8,397,398
3055	Sheridan Community Schools	\$4,664,425	\$847,939	\$208,884	\$598,407	\$74,425	\$36,000	\$6,430,080
5520	Shoals Community School Corp	\$2,720,808	\$804,548	\$110,004	\$361,816	\$29,000	\$6,000	\$4,032,176
9315	Signature School Inc	\$1,580,584	\$441,962	\$0	\$8,350	\$0	\$73,000	\$2,103,896
9760	Smith Academy for Excellence	\$330,265	\$152,516	\$0	\$18,120	\$0	\$0	\$500,901
8625	Smith-Green Community Schools	\$5,429,960	\$752,289	\$220,008	\$502,168	\$184,700	\$17,000	\$7,106,125

						FY2015 Career and		
		FY2015 Basic	FY2015	FY2015 Full Day	FY2015 Special	Technical Education	FY2015	FY2015 State
Corp	Corp Name	Grant	1	Kindergarten Grant	Education Grant		Honors Grant	Tuition Suport
0035	South Adams Schools	\$5,669,527	\$1,336,540	\$211,356	\$504,938	\$126,925	\$41,000	\$7,890,286
7205	South Bend Community Sch Corp	\$81,159,121	\$31,213,794	\$3,796,992	\$12,422,226	\$1,669,775	\$216,000	\$130,477,908
4940	South Central Com School Corp	\$4,142,061	\$587,762	\$138,432	\$399,534	\$125,800	\$26,000	\$5,419,589
1600	South Dearborn Com School Corp	\$11,630,339	\$2,620,312	\$459,792	\$1,293,137	\$379,200	\$51,000	\$16,433,780
2765	South Gibson School Corp	\$8,667,343	\$1,092,081	\$325,068	\$1,074,929	\$196,025	\$61,000	\$11,416,446
3190	South Harrison Com Schools	\$13,518,760	\$3,084,971	\$592,044	\$1,545,036	\$334,250	\$70,000	\$19,145,061
3415	South Henry School Corp	\$3,475,799	\$824,811	\$124,836	\$384,942	\$155,925	\$28,000	\$4,994,313
4325	South Knox School Corp	\$5,418,394	\$828,470	\$236,076	\$368,478	\$91,250	\$27,000	\$6,969,668
5255	South Madison Com Sch Corp	\$20,048,630	\$3,424,308	\$812,052	\$2,388,030	\$294,775	\$85,000	\$27,052,795
5845	South Montgomery Com Sch Corp	\$7,352,962	\$1,434,557	\$309,000	\$908,143	\$239,225	\$27,000	\$10,270,887
5995	South Newton School Corp	\$4,029,475	\$1,209,617	\$166,860	\$501,555	\$121,425	\$11,000	\$6,039,932
6705	South Putnam Community Schools	\$5,109,725	\$1,202,991	\$201,468	\$538,839	\$145,150	\$29,000	\$7,227,173
6865	South Ripley Com Sch Corp	\$5,333,437	\$1,345,933	\$184,164	\$562,415	\$211,225	\$31,000	\$7,668,174
7445	South Spencer County Sch Corp	\$5,675,747	\$1,307,687	\$201,468	\$754,808	\$210,600	\$37,000	\$8,187,310
8020	South Vermillion Com Sch Corp	\$7,635,061	\$1,920,983	\$331,248	\$876,258	\$224,725	\$59,000	\$11,047,275
2100	Southeast Dubois Co Sch Corp	\$5,651,854	\$715,665	\$241,020	\$524,435	\$168,300	\$66,000	\$7,367,274
2455	Southeast Fountain School Corp	\$4,987,216	\$1,211,392	\$201,468	\$480,826	\$174,400	\$34,000	\$7,089,302
0815	Southeastern School Corp	\$6,380,848	\$1,039,098	\$229,896	\$468,457	\$100,850	\$25,000	\$8,244,149
3115	Southern Hancock Co Com Sch Corp	\$14,647,438	\$1,403,210	\$529,008	\$1,475,933	\$267,925	\$135,000	\$18,458,514
8425	Southern Wells Com Schools	\$3,770,467	\$614,607	\$148,320	\$278,372	\$102,250	\$23,000	\$4,937,016
2110	Southwest Dubois Co Sch Corp	\$7,727,949	\$1,870,156	\$414,060	\$855,573	\$139,225	\$31,000	\$11,037,963
6260	Southwest Parke Com Sch Corp	\$4,508,214	\$1,281,401	\$226,188	\$494,475	\$271,450	\$30,000	\$6,811,728
7715	Southwest School Corp	\$8,307,101	\$2,130,810	\$349,788	\$699,074	\$297,650	\$35,000	\$11,819,423
7360	Southwestern Con Sch Shelby Co	\$2,862,584	\$521,970	\$96,408	\$263,414	\$43,050	\$17,000	\$3,804,426
4000	Southwestern-Jefferson Co Con	\$6,312,553	\$1,773,902	\$229,896	\$789,985	\$161,325	\$35,000	\$9,302,661
6195	Spencer-Owen Community Schools	\$11,271,538	\$2,946,535	\$437,544	\$1,666,381	\$467,550	\$55,000	\$16,844,548
6160	Springs Valley Com School Corp	\$3,978,032	\$962,035	\$168,096	\$342,208	\$122,350	\$24,000	\$5,596,721
1560	Sunman-Dearborn Com Sch Corp	\$17,231,066	\$2,098,757	\$605,640	\$1,574,110	\$414,675	\$152,000	\$22,076,248
7775	Switzerland County School Corp	\$6,848,850	\$1,794,207	\$318,888	\$922,213	\$193,650	\$11,000	\$10,088,808
3460	Taylor Community School Corp	\$5,395,285	\$1,407,143	\$212,592	\$752,818	\$94,450	\$26,000	\$7,888,288
6350	Tell City-Troy Twp School Corp	\$6,648,984	\$1,513,220	\$311,472	\$829,684	\$171,225	\$20,000	\$9,494,585
9835	The Bloomington Project School	\$1,192,620	\$205,489	\$56,856	\$196,133	\$0	\$0	\$1,651,098
9460	Thea Bowman Leadership Academy	\$6,238,429	\$2,566,967	\$250,908	\$243,871	\$26,475	\$28,000	\$9,354,650
9740	Thurgood Marshall Leadership Acad	\$448,380	\$269,924	\$75,396	\$18,476	\$0	\$0	\$812,176
9350	Timothy L Johnson Academy	\$980,471	\$621,226	\$117,420	\$31,178	\$0	\$0	\$1,750,295
9940	Tindley Collegiate Academy	\$1,604,798	\$511,137	\$0	\$125,822	\$0	\$0	\$2,241,757
9745	Tindley Preparatory Academy	\$1,408,481	\$439,466	\$0	\$156,156	\$0	\$0	\$2,004,103
9945	Tindley Renaissance Academy	\$2,164,345	\$797,780	\$211,356	\$106,904	\$0	\$0	\$3,280,385
9430	Tindley Summit Academy	\$670,431	\$227,573	\$147,084	\$23,273	\$0 ************************************	\$0	\$1,068,361
7865	Tippecanoe School Corp	\$55,479,489	\$10,191,559	\$2,638,860	\$6,955,084	\$870,800	\$250,000	\$76,385,792
4445	Tippecanoe Valley School Corp	\$8,676,586	\$2,528,354	\$317,652	\$1,109,564	\$243,925	\$41,000	\$12,917,081
7945	Tipton Community School Corp	\$7,873,586	\$1,561,329	\$279,336	\$701,323	\$148,350	\$52,000	\$10,615,924
7935	Tri-Central Community Schools	\$3,789,506	\$756,355	\$121,128	\$430,410	\$58,175	\$17,000	\$5,172,574
8535	Tri-County School Corp	\$3,472,504	\$640,535	\$111,240	\$403,646	\$111,275	\$22,000	\$4,761,200
4645	Tri-Creek School Corporation	\$15,093,524	\$1,859,528	\$540,132	\$1,172,109	\$623,450	\$95,000	\$19,383,743
5495	Triton School Corporation	\$4,174,170	\$857,375	\$185,400	\$339,437	\$132,350	\$21,000	\$5,709,732
4915	Tri-Township Cons School Corp	\$1,841,573	\$331,956	\$65,508	\$162,275	\$37,675	\$5,000	\$2,443,987

Propries							FY2015 Career and		
September Sept			FY2015 Basic	FY2015	FY2015 Full Day	FY2015 Special	Technical Education	FY2015	FY2015 State
Union Cof Clg Corner Joint Sch Dist Set, 419,006 \$1,577,909 \$231,132 \$640,095 \$156,950 \$22,000 \$81,049,492 \$10.000 \$256,656 \$10.000 \$150,008 \$389,012 \$805,664 \$171,391 \$59,600 \$16,000 \$2,256,656 \$250 Union Township School Corp \$8,804,815 \$725,387 \$237,312 \$645,613 \$173,950 \$41,000 \$8,628,077 \$217,000 \$21,000 \$21,000 \$22,00	Corp	Corp Name	Grant	Complexity Grant	Kindergarten Grant	Education Grant	Grant	Honors Grant	Tuition Suport
Union School Corporation	8565	Twin Lakes School Corp	\$10,472,121	\$2,581,389	\$467,208	\$808,385	\$357,375	\$58,000	\$14,744,478
Union Township School Corp	7950	Union Co/Clg Corner Joint Sch Dist	\$6,419,506	\$1,577,909	\$231,132	\$640,995	\$156,950	\$23,000	\$9,049,492
Page	6795	Union School Corporation	\$1,560,089	\$389,012	\$60,564	\$171,391	\$59,600	\$16,000	\$2,256,656
Secondary Seco	6530	Union Township School Corp	\$6,804,815	\$725,387	\$237,312	\$645,613	\$173,950	\$41,000	\$8,628,077
Section Valparaiso Community Schools \$27,649.680 \$425,5290 \$1,125,996 \$3,114,577 \$358,950 \$243,000 \$367,74,7493 \$211,808 \$40,7588 \$322,740 \$50 \$50 \$824,629 \$23,871,125 \$312,000 \$896,699,699,947 \$4355 Vincennes Community Sch Corp \$11,774,830 \$3,005,455 \$377,212 \$1,225,082 \$150,975 \$49,000 \$17,402,554 \$3150,935 \$140,000 \$17,402,554 \$140,000 \$17,402,554 \$140,000 \$17,402,554 \$140,000 \$17,402,554 \$140,000 \$17,402,554 \$140,000 \$17,402,554 \$140,000 \$17,402,554 \$140,000 \$17,402,554 \$140,000 \$11,403,554 \$140,000 \$11,403,554 \$140,000 \$11,403,455 \$140,000 \$10,108,844 \$19,42,441 \$116,416 \$866,518 \$179,625 \$18,000 \$10,108,844 \$19,42,441 \$116,416 \$866,518 \$179,625 \$18,000 \$10,108,844 \$19,42,441 \$116,416 \$866,518 \$179,625 \$18,000 \$10,108,844 \$19,42,441 \$140,416 \$144,610 \$144,625 \$140,000 \$10,108,844 \$19,42,441 \$140,416 \$144,610 \$144,625 \$140,000 \$10,108,844 \$144,610 \$144,625 \$144,610 \$144,625 \$144,610 \$144,625 \$144,610 \$144,625 \$144,610 \$144,625 \$144,610 \$144,625 \$144,610 \$144,610 \$144,625 \$144,610 \$144,625 \$144,610 \$1	7215	Union-North United School Corp	\$4,877,128	\$1,197,826	\$205,176	\$398,304	\$100,950	\$26,000	\$6,805,384
Section Sect	9480	University Heights Preparatory Acd	\$864,650	\$479,361	\$0	\$201,370	\$0	\$1,000	\$1,546,381
Solicy S	6560	Valparaiso Community Schools	\$27,649,680	\$4,255,290	\$1,125,996	\$3,114,577	\$358,950	\$243,000	\$36,747,493
4335 Vincennes Community Sch Corp \$11,774,830 \$3,605,455 \$577,212 \$1,295,082 \$150,975 \$49,000 \$17,452,554 9935 Vision Academy \$1,140,455 \$552,239 \$134,724 \$118,672 \$80 \$0 \$1,1895,980 8060 Wabash City Schools \$6,791,844 \$1,942,441 \$316,416 \$860,518 \$179,625 \$18,000 \$10,088,44 2285 Wa-Nee Community Schools \$13,629,032 \$2,413,708 \$585,864 \$1,486,104 \$334,625 \$105,000 \$18,554,333 8130 Warrick County School Corp \$44,873,491 \$6,908,992 \$1,944,004 \$5,840,487 \$609,625 \$225,000 \$59,921,599 4415 Warsaw Community Schools \$31,202,012 \$7,791,116 \$1,259,484 \$3,578,291 \$1,080,250 \$234,000 \$45,145,153 1405 Washington Com Schools \$11,342,321 \$3,798,552 \$530,244 \$1,630,866 \$248,725 \$52,000 \$17,602,708 1485 Waswase Community Schools \$31,342,321 \$8,935,53 \$128,544 \$370,018 \$33,250 \$21,000 \$52,595,756 1485 Wes Del Community Schools \$3,807,211 \$893,553 \$128,544 \$370,018 \$339,250 \$21,000 \$52,595,756 1485 West Clark Community Schools \$20,628,060 \$3,593,429 \$847,896 \$21,8974 \$482,950 \$120,000 \$52,862,109 1495 West Clark Community Schools \$20,628,060 \$3,593,429 \$847,896 \$2,189,774 \$482,950 \$120,000 \$27,862,109 1496 West Clark Community Schools \$30,108,843 \$654,759 \$359,676 \$894,290 \$55,95,576 \$894,290 \$55,95,576 \$894,290 \$55,95,576 \$820,000 \$12,191,518 \$826,000 \$10,848,44 \$1,600,059 \$82,000 \$14,000,059 \$10,848,44 \$1,600,059 \$10,848,45 \$1,428,11	9360	Veritas Academy	\$549,293	\$211,808	\$40,788	\$22,740	\$0	\$0	\$824,629
9935 Wision Academy	8030	Vigo County School Corp	\$66,699,659	\$18,182,383	\$3,164,160	\$8,954,620	\$2,387,125	\$312,000	\$99,699,947
866 Wabash City Schools \$6,791,844 \$1,942,441 \$316,416 \$860,518 \$179,625 \$18,000 \$10,108,844 2285 Wa-Nee Community Schools \$13,629,032 \$2,413,708 \$555,864 \$1,486,104 \$334,625 \$105,000 \$15,534,333 8130 Warrick County School Corp \$44,373,491 \$6,998,992 \$1,964,004 \$5,840,487 \$600,625 \$222,000 \$59,921,533 4115 Warsaw Community Schools \$31,220,212 \$7,791,116 \$12,594,84 \$3,678,291 \$1,080,250 \$234,000 \$41,145,153 4345 Washington Com Schools \$11,342,321 \$3,798,552 \$830,244 \$1,630,866 \$24,872 \$50,000 \$17,602,762 4345 Wasasee Community School Corp \$13,896,500 \$3,114,216 \$613,056 \$1,741,117 \$436,475 \$50,000 \$19,851,364 1885 West Central School Corp \$4,007,091 \$10,071,24 \$161,916 \$448,966 \$211,875 \$27,000 \$5,863,976 875 West Lafayette Com Schol Corp \$10,084,34 \$654,759<	4335	Vincennes Community Sch Corp	\$11,774,830	\$3,605,455	\$577,212	\$1,295,082	\$150,975	\$49,000	\$17,452,554
2285 Wa-Nee Community Schools \$13,629,032 \$2,413,708 \$585,864 \$1,486,104 \$334,625 \$105,000 \$18,554,333 \$130 Warrick County School Corp \$44,373,491 \$6,908,992 \$1,964,004 \$5,840,487 \$609,625 \$225,000 \$59,921,599 \$1,964,004 \$1,487,849 \$1,980,250 \$234,000 \$45,145,153 \$105	9935	Vision Academy	\$1,140,345	\$592,239	\$134,724	\$118,672	\$0	\$0	\$1,985,980
8130 Warrick County School Corp \$44,373,491 \$6,908,992 \$1,964,004 \$5,840,487 \$600,625 \$225,000 \$59,921,599 \$4145 Warsaw Community Schools \$31,202,012 \$7,791,116 \$1,259,484 \$3,578,291 \$1,002,50 \$234,000 \$45,145,153 \$1,002,500 \$11,342,321 \$3,798,552 \$530,024 \$1,630,866 \$248,725 \$52,000 \$17,002,708 \$4345 Wawasee Community School Corp \$13,896,500 \$3,114,216 \$613,056 \$1,741,117 \$436,475 \$50,000 \$19,851,364 \$1885 Wes-Del Community School Corp \$1,007,091 \$1,007,124 \$161,916 \$448,966 \$211,875 \$27,000 \$5,259,576 \$630 West Central School Corp \$4,007,091 \$1,007,124 \$161,916 \$448,966 \$211,875 \$27,000 \$5,259,576 \$4040 West Clark Community Schools \$20,628,060 \$3,693,429 \$847,896 \$2,189,774 \$482,950 \$120,000 \$27,862,109 \$4040 West Clark Community Schools \$20,628,060 \$3,593,429 \$847,896 \$2,189,774 \$482,950 \$120,000 \$27,862,109 \$4065 West Noble School Corp \$10,08,843 \$654,759 \$359,676 \$894,290 \$53,950 \$120,000 \$27,862,109 \$4065 West Noble School Corporation \$10,848,141 \$3,702,463 \$542,604 \$797,851 \$264,000 \$45,000 \$16,200,059 \$4220 West Washington School Corp \$3,932,966 \$983,967 \$122,364 \$498,326 \$142,725 \$22,000 \$5,702,340 \$409,059 \$40	8060	Wabash City Schools	\$6,791,844	\$1,942,441	\$316,416	\$860,518	\$179,625	\$18,000	\$10,108,844
4415 Warsaw Community Schools \$31,202,012 \$7,791,116 \$1,250,484 \$3,578,291 \$1,080,250 \$234,000 \$45,145,153 1405 Washington Com Schools \$11,342,321 \$3,798,552 \$530,244 \$1,630,866 \$248,725 \$52,000 \$17,602,708 4345 Wassee Community Schools \$3,807,211 \$893,553 \$128,544 \$370,018 \$39,250 \$21,000 \$5,259,576 6630 West Central School Corp \$4,007,091 \$1,007,124 \$161,916 \$448,966 \$211,875 \$27,000 \$5,863,972 0940 West Clark Community Schools \$3,593,429 \$847,896 \$2,189,774 \$482,950 \$120,000 \$5,266,972 7875 West Lafayette Com School Corp \$10,108,843 \$654,759 \$359,676 \$894,290 \$53,950 \$120,000 \$12,191,518 6065 West Noble School Corporation \$10,848,141 \$3,702,463 \$42,504 \$797,851 \$264,000 \$45,000 \$16,200,058 8220 West Washington School Corp \$1,538,999 \$1,739,734 \$498,326 <td>2285</td> <td>Wa-Nee Community Schools</td> <td>\$13,629,032</td> <td>\$2,413,708</td> <td>\$585,864</td> <td>\$1,486,104</td> <td>\$334,625</td> <td>\$105,000</td> <td>\$18,554,333</td>	2285	Wa-Nee Community Schools	\$13,629,032	\$2,413,708	\$585,864	\$1,486,104	\$334,625	\$105,000	\$18,554,333
1405 Washington Corn Schools \$11,342,321 \$3,798,552 \$530,244 \$1,630,866 \$248,725 \$52,000 \$17,602,708 4345 Wawasee Community Schools \$13,896,500 \$3,114,216 \$613,056 \$1,741,117 \$436,475 \$50,000 \$19,851,364 1885 Wes-Del Community Schools \$3,807,211 \$893,553 \$128,544 \$370,018 \$39,250 \$21,000 \$5,259,576 6630 West Clark Community Schools \$20,628,060 \$3,593,429 \$847,896 \$21,89,774 \$482,950 \$120,000 \$27,862,109 7875 West Lafayette Com School Corp \$10,108,843 \$64,759 \$359,676 \$884,290 \$33,950 \$120,000 \$27,862,109 820 West Noble School Corporation \$10,848,141 \$3,702,463 \$542,604 \$797,851 \$264,000 \$45,000 \$16,200,059 8220 West Washington School Corp \$3,392,966 \$983,967 \$122,364 \$498,326 \$142,725 \$22,000 \$5,702,348 3490 Western Boone Co Com Sch Dist \$7,369,015 \$1,428,11	8130	Warrick County School Corp	\$44,373,491	\$6,908,992	\$1,964,004	\$5,840,487	\$609,625	\$225,000	\$59,921,599
4345 Wawasee Community School Corp \$13,896,500 \$3,114,216 \$613,056 \$1,741,117 \$436,475 \$50,000 \$19,851,364 1885 Wes-Del Community Schools \$3,807,211 \$893,553 \$128,544 \$370,018 \$39,250 \$21,000 \$5,259,576 6630 West Clark Community Schools \$20,628,060 \$3,593,429 \$847,896 \$2,189,774 \$482,950 \$120,000 \$27,862,109 7875 West Lafayette Com School Corp \$10,848,141 \$3,702,463 \$542,604 \$879,851 \$264,000 \$45,000,059 8220 West Washington School Corp \$3,932,966 \$983,967 \$122,364 \$498,326 \$142,725 \$22,000 \$5,702,348 9615 Western Boone Co Com Sch Dist \$7,369,015 \$1,428,115 \$247,200 \$798,481 \$188,275 \$68,000 \$10,099,036 3355 Western Wayne Schools \$4,365,455 \$1,212,038 \$158,208 \$472,950 \$139,425 \$31,000 \$6,379,076 3303 Westfield-Washington Schools \$30,129,985 \$2,461,634 \$1,37	4415	Warsaw Community Schools	\$31,202,012	\$7,791,116	\$1,259,484	\$3,578,291	\$1,080,250	\$234,000	\$45,145,153
1885 Wes-Del Community Schools \$3,807,211 \$893,553 \$128,544 \$370,018 \$39,250 \$21,000 \$5,259,576 6630 West Central School Corp \$4,007,091 \$1,007,124 \$161,916 \$448,966 \$211,875 \$27,000 \$5,863,972 940 West Clark Community Schools \$20,628,060 \$3,593,429 \$847,896 \$2,189,774 \$482,950 \$120,000 \$27,862,109 7875 West Lafayette Com School Corp \$10,108,843 \$654,759 \$359,676 \$894,290 \$53,955 \$120,000 \$12,191,518 6665 West Noble School Corporation \$10,848,141 \$3,702,463 \$542,604 \$797,851 \$264,000 \$45,000 \$16,200,059 8220 West Washington School Corp \$3,392,966 \$983,967 \$122,364 \$498,326 \$142,725 \$22,000 \$5,702,348 3490 Western School Corp \$11,538,599 \$1,730,790 \$402,936 \$895,449 \$123,175 \$97,000 \$14,787,949 8555 Western Wayne Schools \$4,365,455 \$1,212,038 <td< td=""><td>1405</td><td>Washington Com Schools</td><td>\$11,342,321</td><td>\$3,798,552</td><td>\$530,244</td><td>\$1,630,866</td><td>\$248,725</td><td>\$52,000</td><td>\$17,602,708</td></td<>	1405	Washington Com Schools	\$11,342,321	\$3,798,552	\$530,244	\$1,630,866	\$248,725	\$52,000	\$17,602,708
6630 West Central School Corp \$4,007,091 \$1,007,124 \$161,916 \$448,966 \$211,875 \$27,000 \$5,863,972 0940 West Clark Community Schools \$20,628,060 \$3,593,429 \$847,896 \$2,189,774 \$482,950 \$120,000 \$27,862,109 7875 West Lafayette Com School Corp \$10,108,843 \$654,759 \$355,966 \$894,290 \$53,950 \$120,000 \$27,862,109 6665 West Noble School Corporation \$10,848,141 \$3,702,463 \$542,604 \$797,851 \$264,000 \$45,000 \$16,200,059 8220 West Washington School Corp \$3,932,966 \$983,967 \$122,364 \$498,326 \$142,725 \$22,000 \$5,702,348 6615 Western Boone Co Com Sch Dist \$7,369,015 \$1,428,115 \$247,200 \$798,481 \$188,275 \$68,000 \$10,099,086 3490 Western School Corp \$11,538,599 \$1,730,790 \$402,936 \$895,449 \$123,175 \$97,000 \$14,787,949 8355 Western Wayne Schools \$3,012,936 \$1,212,038	4345	Wawasee Community School Corp	\$13,896,500	\$3,114,216	\$613,056	\$1,741,117	\$436,475	\$50,000	\$19,851,364
0940 West Clark Community Schools \$20,628,060 \$3,593,429 \$847,896 \$2,189,774 \$482,950 \$120,000 \$27,862,109 7875 West Lafayette Com School Corp \$10,108,843 \$654,759 \$359,676 \$894,290 \$53,950 \$120,000 \$12,191,518 6065 West Noble School Corp \$10,848,141 \$3,702,463 \$542,604 \$797,851 \$264,000 \$45,000 \$16,200,059 8220 West Washington School Corp \$3,932,966 \$983,967 \$122,364 \$498,326 \$142,725 \$22,000 \$5,702,348 0615 Western Boone Co Com Sch Dist \$7,369,015 \$1,428,115 \$247,200 \$798,481 \$188,275 \$68,000 \$10,099,086 3490 Western School Corp \$1,538,599 \$1,730,790 \$402,936 \$895,449 \$123,175 \$97,000 \$14,787,949 3330 Western Wayne Schools \$30,129,985 \$2,461,634 \$1,379,376 \$3,694,920 \$625,252 \$227,000 \$335,181,40 4525 Western Wayne School Corporation \$9,981,312 \$1,739,734<	1885	Wes-Del Community Schools	\$3,807,211	\$893,553	\$128,544	\$370,018	\$39,250	\$21,000	\$5,259,576
7875 West Lafayette Com School Corp \$10,108,843 \$654,759 \$359,676 \$894,290 \$53,950 \$120,000 \$12,191,518 6665 West Noble School Corporation \$10,848,141 \$3,702,463 \$542,604 \$797,851 \$264,000 \$45,000 \$16,200,059 8220 West Washington School Corp \$393,966 \$983,967 \$122,364 \$498,326 \$142,725 \$22,000 \$57,702,348 3615 Western Boone Co Com Sch Dist \$7,369,015 \$1,428,115 \$247,200 \$798,481 \$188,275 \$22,000 \$10,099,086 3490 Western School Corp \$11,538,599 \$1,730,790 \$402,936 \$895,449 \$123,175 \$97,000 \$14,787,949 8355 Western Wayne Schools \$4,365,455 \$1,212,038 \$158,208 \$472,950 \$139,425 \$31,000 \$6,379,076 3030 Westfield-Washington Schools \$30,129,985 \$2,461,634 \$1,379,376 \$3,694,920 \$625,225 \$227,000 \$38,518,140 4525 Westview School Corporation \$9,981,312 \$1,739,734 <td>6630</td> <td>West Central School Corp</td> <td>\$4,007,091</td> <td>\$1,007,124</td> <td>\$161,916</td> <td>\$448,966</td> <td>\$211,875</td> <td>\$27,000</td> <td>\$5,863,972</td>	6630	West Central School Corp	\$4,007,091	\$1,007,124	\$161,916	\$448,966	\$211,875	\$27,000	\$5,863,972
665 West Noble School Corporation \$10,848,141 \$3,702,463 \$542,604 \$797,851 \$264,000 \$45,000 \$16,200,059 8220 West Washington School Corp \$3,932,966 \$983,967 \$122,364 \$498,326 \$142,725 \$22,000 \$5,702,348 0615 Western Boone Co Com Sch Dist \$7,369,015 \$1,428,115 \$247,200 \$798,481 \$188,275 \$68,000 \$10,099,086 3490 Western School Corp \$11,538,599 \$1,730,790 \$402,936 \$895,449 \$123,175 \$97,000 \$14,787,949 3355 Western Wayne Schools \$4,365,455 \$1,212,038 \$158,208 \$472,950 \$139,425 \$31,000 \$6,379,076 3030 Westfield-Washington Schools \$30,129,985 \$2,461,634 \$1,379,376 \$3,694,920 \$625,225 \$227,000 \$38,518,140 4525 Westview School Corporation \$9,981,312 \$1,739,734 \$652,608 \$942,094 \$119,375 \$30,000 \$13,465,123 2980 White River Valley Sch Dist \$3,706,703 \$904,023	0940	West Clark Community Schools	\$20,628,060	\$3,593,429	\$847,896	\$2,189,774	\$482,950	\$120,000	\$27,862,109
8220 West Washington School Corp \$3,932,966 \$983,967 \$122,364 \$498,326 \$142,725 \$22,000 \$5,702,348 0615 Western Boone Co Com Sch Dist \$7,369,015 \$1,428,115 \$247,200 \$798,481 \$188,275 \$68,000 \$10,099,086 3490 Western School Corp \$11,538,599 \$1,730,790 \$402,936 \$895,449 \$123,175 \$97,000 \$14,787,949 8355 Western Wayne Schools \$4,365,455 \$1,212,038 \$158,208 \$472,950 \$139,425 \$31,000 \$6,379,076 3030 Westfield-Washington Schools \$30,129,985 \$2,461,634 \$1,379,376 \$3,694,920 \$625,225 \$227,000 \$38,1346,103 4525 Westview School Corporation \$9,981,312 \$1,739,734 \$652,608 \$942,094 \$119,375 \$30,000 \$31,465,123 2980 White River Valley Sch Dist \$3,706,703 \$904,023 \$161,916 \$195,374 \$110,675 \$17,000 \$5,095,691 4760 Whiting School City \$5,575,535 \$1,611,734	7875	West Lafayette Com School Corp	\$10,108,843	\$654,759	\$359,676	\$894,290	\$53,950	\$120,000	\$12,191,518
0615 Western Boone Co Com Sch Dist \$7,369,015 \$1,428,115 \$247,200 \$798,481 \$188,275 \$68,000 \$10,099,086 3490 Western School Corp \$11,538,599 \$1,730,790 \$402,936 \$895,449 \$123,175 \$97,000 \$14,787,949 8355 Western Wayne Schools \$4,365,455 \$1,212,038 \$158,208 \$472,950 \$139,425 \$31,000 \$6,379,076 3030 Westfield-Washington Schools \$30,129,985 \$2,461,634 \$1,379,376 \$3,694,920 \$625,225 \$227,000 \$38,518,140 4525 Westview School Corporation \$9,981,312 \$1,739,734 \$652,608 \$942,094 \$119,375 \$30,000 \$13,465,123 2980 White River Valley Sch Dist \$3,706,703 \$904,023 \$161,916 \$195,374 \$110,675 \$17,000 \$5,095,691 4760 Whiting School City \$5,575,535 \$1,611,734 \$150,792 \$483,666 \$113,650 \$29,000 \$7,964,377 4455 Whitko Community School Corp \$6,771,100 \$1,514,692 <t< td=""><td>6065</td><td>West Noble School Corporation</td><td>\$10,848,141</td><td>\$3,702,463</td><td>\$542,604</td><td>\$797,851</td><td>\$264,000</td><td>\$45,000</td><td>\$16,200,059</td></t<>	6065	West Noble School Corporation	\$10,848,141	\$3,702,463	\$542,604	\$797,851	\$264,000	\$45,000	\$16,200,059
3490 Western School Corp \$11,538,599 \$1,730,790 \$402,936 \$895,449 \$123,175 \$97,000 \$14,787,949 8355 Western Wayne Schools \$4,365,455 \$1,212,038 \$158,208 \$472,950 \$139,425 \$31,000 \$6,379,076 3030 Westfield-Washington Schools \$30,129,985 \$2,461,634 \$1,379,376 \$3,694,920 \$625,225 \$227,000 \$38,518,140 4525 Westview School Corporation \$9,981,312 \$1,739,734 \$652,608 \$942,094 \$119,375 \$30,000 \$13,465,123 2980 White River Valley Sch Dist \$3,706,703 \$904,023 \$161,916 \$195,374 \$110,675 \$17,000 \$5,995,691 4760 Whiting School City \$5,575,535 \$1,611,734 \$150,792 \$483,666 \$113,650 \$29,000 \$7,964,377 4455 Whitko Community School Corp \$6,771,100 \$1,514,692 \$226,188 \$1,059,179 \$130,450 \$42,000 \$9,743,609 8665 Whitleg Co Cons Schools \$15,454,791 \$2,530,273 \$7	8220	West Washington School Corp	\$3,932,966	\$983,967	\$122,364	\$498,326	\$142,725	\$22,000	\$5,702,348
8355 Western Wayne Schools \$4,365,455 \$1,212,038 \$158,208 \$472,950 \$139,425 \$31,000 \$6,379,076 3030 Westfield-Washington Schools \$30,129,985 \$2,461,634 \$1,379,376 \$3,694,920 \$625,225 \$227,000 \$38,518,140 4525 Westview School Corporation \$9,981,312 \$1,739,734 \$652,608 \$942,094 \$119,375 \$30,000 \$13,465,123 2980 White River Valley Sch Dist \$3,706,703 \$904,023 \$161,916 \$195,374 \$110,675 \$17,000 \$5,095,691 4760 Whiting School City \$5,575,535 \$1,611,734 \$150,792 \$483,666 \$113,650 \$29,000 \$7,964,377 4455 Whitko Community School Corp \$6,771,100 \$1,514,692 \$226,188 \$1,059,179 \$130,450 \$42,000 \$9,743,609 8665 Whitley Co Cons Schools \$15,454,791 \$2,530,273 \$714,408 \$1,709,500 \$724,700 \$110,000 \$21,243,672 9845 Xavier School of Excellence \$1,231,610 \$525,159	0615	Western Boone Co Com Sch Dist	\$7,369,015	\$1,428,115	\$247,200	\$798,481	\$188,275	\$68,000	\$10,099,086
$\begin{array}{cccccccccccccccccccccccccccccccccccc$	3490	Western School Corp	\$11,538,599	\$1,730,790	\$402,936	\$895,449	\$123,175	\$97,000	\$14,787,949
4525 Westview School Corporation \$9,981,312 \$1,739,734 \$652,608 \$942,094 \$119,375 \$30,000 \$13,465,123 2980 White River Valley Sch Dist \$3,706,703 \$904,023 \$161,916 \$195,374 \$110,675 \$17,000 \$5,095,691 4760 Whiting School City \$5,575,535 \$1,611,734 \$150,792 \$483,666 \$113,650 \$29,000 \$7,964,377 4455 Whitko Community School Corp \$6,771,100 \$1,514,692 \$226,188 \$1,059,179 \$130,450 \$42,000 \$9,743,609 8665 Whitley Co Cons Schools \$15,454,791 \$2,530,273 \$714,408 \$1,709,500 \$724,700 \$110,000 \$21,243,672 9845 Xavier School of Excellence \$1,231,610 \$525,159 \$101,352 \$131,731 \$0 \$0 \$1,989,852 1910 Yorktown Community Schools \$10,914,766 \$1,764,923 \$427,656 \$857,040 \$197,050 \$102,000 \$14,263,435 0630 Zionsville Community Schools \$28,829,511 \$735,364 \$1,12	8355	Western Wayne Schools	\$4,365,455	\$1,212,038	\$158,208	\$472,950	\$139,425	\$31,000	\$6,379,076
2980 White River Valley Sch Dist \$3,706,703 \$904,023 \$161,916 \$195,374 \$110,675 \$17,000 \$5,095,691 4760 Whiting School City \$5,575,535 \$1,611,734 \$150,792 \$483,666 \$113,650 \$29,000 \$7,964,377 4455 Whitko Community School Corp \$6,771,100 \$1,514,692 \$226,188 \$1,059,179 \$130,450 \$42,000 \$9,743,609 8665 Whitley Co Cons Schools \$15,454,791 \$2,530,273 \$714,408 \$1,709,500 \$724,700 \$110,000 \$21,243,672 9845 Xavier School of Excellence \$1,231,610 \$525,159 \$101,352 \$131,731 \$0 \$0 \$1,989,852 1910 Yorktown Community Schools \$10,914,766 \$1,764,923 \$427,656 \$857,040 \$197,050 \$102,000 \$14,263,435 0630 Zionsville Community Schools \$28,829,511 \$735,364 \$1,121,052 \$3,054,506 \$108,350 \$281,000 \$34,129,783	3030	Westfield-Washington Schools	\$30,129,985	\$2,461,634	\$1,379,376	\$3,694,920	\$625,225	\$227,000	\$38,518,140
4760 Whiting School City \$5,575,535 \$1,611,734 \$150,792 \$483,666 \$113,650 \$29,000 \$7,964,377 4455 Whitko Community School Corp \$6,771,100 \$1,514,692 \$226,188 \$1,059,179 \$130,450 \$42,000 \$9,743,609 8665 Whitley Co Cons Schools \$15,454,791 \$2,530,273 \$714,408 \$1,709,500 \$724,700 \$110,000 \$21,243,672 9845 Xavier School of Excellence \$1,231,610 \$525,159 \$101,352 \$131,731 \$0 \$0 \$1,989,852 1910 Yorktown Community Schools \$10,914,766 \$1,764,923 \$427,656 \$857,040 \$197,050 \$102,000 \$14,263,435 0630 Zionsville Community Schools \$28,829,511 \$735,364 \$1,121,052 \$3,054,506 \$108,350 \$281,000 \$34,129,783	4525	Westview School Corporation	\$9,981,312	\$1,739,734	\$652,608	\$942,094	\$119,375	\$30,000	\$13,465,123
4455 Whitko Community School Corp \$6,771,100 \$1,514,692 \$226,188 \$1,059,179 \$130,450 \$42,000 \$9,743,609 8665 Whitley Co Cons Schools \$15,454,791 \$2,530,273 \$714,408 \$1,709,500 \$724,700 \$110,000 \$21,243,672 9845 Xavier School of Excellence \$1,231,610 \$525,159 \$101,352 \$131,731 \$0 \$0 \$1,989,852 1910 Yorktown Community Schools \$10,914,766 \$1,764,923 \$427,656 \$857,040 \$197,050 \$102,000 \$14,263,435 0630 Zionsville Community Schools \$28,829,511 \$735,364 \$1,121,052 \$3,054,506 \$108,350 \$281,000 \$34,129,783	2980	White River Valley Sch Dist	\$3,706,703	\$904,023	\$161,916	\$195,374	\$110,675	\$17,000	\$5,095,691
8665 Whitley Co Cons Schools \$15,454,791 \$2,530,273 \$714,408 \$1,709,500 \$724,700 \$110,000 \$21,243,672 9845 Xavier School of Excellence \$1,231,610 \$525,159 \$101,352 \$131,731 \$0 \$0 \$1,989,852 1910 Yorktown Community Schools \$10,914,766 \$1,764,923 \$427,656 \$857,040 \$197,050 \$102,000 \$14,263,435 0630 Zionsville Community Schools \$28,829,511 \$735,364 \$1,121,052 \$3,054,506 \$108,350 \$281,000 \$34,129,783	4760	Whiting School City	\$5,575,535	\$1,611,734	\$150,792	\$483,666	\$113,650	\$29,000	\$7,964,377
8665 Whitley Co Cons Schools \$15,454,791 \$2,530,273 \$714,408 \$1,709,500 \$724,700 \$110,000 \$21,243,672 9845 Xavier School of Excellence \$1,231,610 \$525,159 \$101,352 \$131,731 \$0 \$0 \$1,989,852 1910 Yorktown Community Schools \$10,914,766 \$1,764,923 \$427,656 \$857,040 \$197,050 \$102,000 \$14,263,435 0630 Zionsville Community Schools \$28,829,511 \$735,364 \$1,121,052 \$3,054,506 \$108,350 \$281,000 \$34,129,783	4455		\$6,771,100	\$1,514,692	\$226,188	\$1,059,179	\$130,450	\$42,000	\$9,743,609
1910 Yorktown Community Schools \$10,914,766 \$1,764,923 \$427,656 \$857,040 \$197,050 \$102,000 \$14,263,435 0630 Zionsville Community Schools \$28,829,511 \$735,364 \$1,121,052 \$3,054,506 \$108,350 \$281,000 \$34,129,783	8665		\$15,454,791	\$2,530,273		\$1,709,500	\$724,700	\$110,000	\$21,243,672
1910 Yorktown Community Schools \$10,914,766 \$1,764,923 \$427,656 \$857,040 \$197,050 \$102,000 \$14,263,435 0630 Zionsville Community Schools \$28,829,511 \$735,364 \$1,121,052 \$3,054,506 \$108,350 \$281,000 \$34,129,783	9845	Xavier School of Excellence	\$1,231,610	\$525,159	\$101,352	\$131,731	\$0	\$0	\$1,989,852
0630 Zionsville Community Schools \$28,829,511 \$735,364 \$1,121,052 \$3,054,506 \$108,350 \$281,000 \$34,129,783	1910	Yorktown Community Schools				' '	\$197,050	\$102,000	
	0630	Zionsville Community Schools				· · ·		\$281,000	
		·				1 / /	· · · · · · · · · · · · · · · · · · ·		

			FY2016		FY2016 Career and		FY2016 State
		FY2016 Basic	Complexity	FY2016 Special	Technical	FY2016 Honors	Tuition
Corp	Corp Name	Grant	-	Education Grant	Education Grant	Grant	Support
9545	21st Century Charter Sch of Gary	\$3,697,932	\$1,652,046	\$229,800	\$0	\$4,800	\$5,584,578
0015	Adams Central Community Schools	\$6,134,245	\$498,545	\$498,450	\$164,500	\$33,200	\$7,328,940
5265	Alexandria Com School Corp	\$7,428,149	\$1,383,757	\$853,700	\$74,100	\$34,000	\$9,773,706
5275	Anderson Community School Corp	\$33,184,528	\$10,512,821	\$5,066,150	\$698,100	\$94,200	\$49,555,799
9790	Anderson Preparatory Academy	\$4,135,028	\$922,210	\$370,200	\$0	\$28,800	\$5,456,238
9615	Andrew J Brown Academy	\$3,226,067	\$1,222,113	\$153,300	\$0	\$0	\$4,601,480
5470	Argos Community Schools	\$3,098,092	\$457,659	\$293,150	\$92,950	\$17,000	\$3,958,851
9685	Aspire Charter Academy	\$3,511,229	\$1,458,051	\$242,700	\$0	\$0	\$5,211,980
2435	Attica Consolidated Sch Corp	\$3,457,032	\$626,999	\$397,850	\$99,400	\$22,400	\$4,603,681
3315	Avon Community School Corp	\$45,837,959	\$3,747,879	\$4,243,550	\$1,057,750	\$386,600	\$55,273,738
9645	Avondale Meadows Academy	\$2,314,623	\$663,030	\$153,500	\$0	\$0	\$3,131,153
1315	Barr-Reeve Com Schools Inc	\$4,018,304	\$294,112	\$247,400	\$106,600	\$34,400	\$4,700,816
0365	Bartholomew Con School Corp	\$55,668,099	\$7,629,006	\$4,920,750	\$1,524,800	\$414,600	\$70,157,255
6895	Batesville Community Sch Corp	\$10,707,014	\$961,173	\$922,700	\$280,500	\$92,400	\$12,963,787
2260	Baugo Community Schools	\$9,530,133	\$1,304,729	\$679,650	\$248,000	\$60,800	\$11,823,312
9830	Beacon Academy	\$69,538	\$16,456	\$17,800	\$0	\$0	\$103,794
5380	Beech Grove City Schools	\$15,284,751	\$3,601,040	\$1,818,200	\$787,300	\$48,600	\$21,539,891
0395	Benton Community School Corp	\$9,139,305	\$1,417,484	\$1,484,050	\$207,450	\$39,400	\$12,287,689
0515	Blackford County Schools	\$8,585,460	\$1,672,928	\$826,250	\$260,100	\$48,200	\$11,392,938
2920	Bloomfield School District	\$4,245,543	\$660,858	\$279,800	\$107,000	\$22,800	\$5,316,001
9835	Bloomington Project School	\$1,373,376	\$142,873	\$192,400	\$0	\$0	\$1,708,649
3405	Blue River Valley Schools	\$3,091,958	\$443,283	\$208,900	\$86,400	\$11,000	\$3,841,541
5480	Bremen Public Schools	\$7,491,701	\$880,935	\$650,600	\$213,850	\$51,000	\$9,288,086
0670	Brown County School Corporation	\$9,685,476	\$1,685,218	\$1,763,950	\$169,600	\$36,200	\$13,340,444
3305	Brownsburg Community Sch Corp	\$40,632,544	\$2,882,727	\$3,681,850	\$835,750	\$371,600	\$48,404,471
3695	Brownstown Cnt Com Sch Corp	\$8,302,341	\$1,179,210	\$724,400	\$260,700	\$52,800	\$10,519,451
9620	Burris Laboratory School	\$3,129,210	\$231,896	\$250,300	\$0	\$30,800	\$3,642,206
3455	C A Beard Memorial School Corp	\$5,798,973	\$964,589	\$691,150	\$155,600	\$33,000	\$7,643,312
9725	Canaan Community Academy	\$538,920	\$104,633	\$112,200	\$0	\$0	\$755,753
6340	Cannelton City Schools	\$1,180,476	\$365,344	\$170,350	\$16,250	\$2,400	\$1,734,820
9880	Career Academy at South Bend	\$1,236,783	\$280,001	\$277,300	\$128,250	\$3,400	\$1,925,734
9965	Career Academy Middle School	\$1,882,493	\$498,124	\$289,900	\$0	\$0	\$2,670,517
3060	Carmel Clay Schools	\$78,717,413	\$2,394,170	\$6,881,950	\$961,250	\$646,800	\$89,601,583
9755	Carpe Diem - Meridian Campus	\$933,412	\$210,164	\$168,600	\$0	\$1,000	\$1,313,176
9710	Carpe Diem Northwest	\$417,228	\$196,918	\$45,800	\$0	\$0	\$659,946
9630	Carpe Diem Shadeland	\$387,426	\$145,922	\$68,900	\$0	\$0	\$602,248
0750	Carroll Consolidated Sch Corp	\$5,605,260	\$793,765	\$376,300	\$134,100	\$24,000	\$6,933,425
2650	Caston School Corporation	\$3,543,955	\$462,783	\$229,750	\$70,950	\$22,000	\$4,329,438
4205	Center Grove Com Sch Corp Centerville-Abington Com Schs	\$39,351,058	\$2,460,094	\$4,247,600	\$851,000	\$232,800	\$47,142,552
$8360 \\ 6055$	Central Noble Com School Corp	\$8,463,769 \$6,129,974	\$1,179,543 \$757,836	\$572,600 \$661,300	\$144,700 \$177,250	\$39,200 \$24,000	\$10,399,812 \$7,750,360
6055 9445	Charles A Tindley Accelerated Schl	\$6,129,974 \$1,264,102	\$151,836 \$247,384	\$76,800	\$177,250 \$0	\$24,000 \$16,200	\$1,750,360 \$1,604,486
9445 9310	Charter School of the Dunes	\$1,264,102 \$2,413,619	\$247,384 \$813,104	\$76,800 \$209,200	\$0 \$0	\$16,200 \$3,400	\$1,604,486 \$3,439,323
9380	Christel House Academy South	\$2,413,619 \$3,156,529	\$1,096,657	\$209,200 \$170,400	\$0 \$0	\$3,400 \$14,800	\$5,459,525 \$4,438,386
9990	Omrister House Academy South	фэ,190,949	φ1,090,097	Φ170,400	фU	Ф14,000	φ4,400,000

			FY2016		FY2016 Career and		FY2016 State
		FY2016 Basic	Complexity	FY2016 Special	Technical	FY2016 Honors	Tuition
Corp	Corp Name	Grant	Grant	Education Grant	Education Grant	Grant	Support
9395	Christel House Academy West	\$963,598	\$328,415	\$17,200	\$0	\$0	\$1,309,213
4145	Clark-Pleasant Com School Corp	\$31,689,659	\$4,489,825	\$3,338,650	\$696,900	\$139,000	\$40,354,034
1000	Clarksville Com School Corp	\$6,752,985	\$1,784,041	\$898,700	\$95,700	\$30,400	\$9,561,826
1125	Clay Community Schools	\$20,903,645	\$3,858,820	\$2,330,450	\$415,350	\$98,800	\$27,607,065
1150	Clinton Central School Corp	\$4,817,990	\$706,306	\$337,350	\$97,600	\$27,400	\$5,986,646
1160	Clinton Prairie School Corp	\$5,530,755	\$803,034	\$453,200	\$94,050	\$13,000	\$6,894,039
6750	Cloverdale Community Schools	\$5,764,204	\$1,264,492	\$630,550	\$237,500	\$21,400	\$7,918,146
9320	Community Montessori Inc	\$2,698,323	\$292,269	\$449,700	\$0	\$4,000	\$3,444,292
1170	Community Schools of Frankfort	\$15,608,798	\$3,982,176	\$1,323,950	\$407,150	\$43,800	\$21,365,874
2270	Concord Community Schools	\$26,453,497	\$4,838,748	\$2,646,350	\$544,100	\$141,400	\$34,624,095
2440	Covington Community Sch Corp	\$4,487,685	\$600,511	\$346,950	\$147,100	\$20,400	\$5,602,646
1900	Cowan Community School Corp	\$3,802,239	\$445,758	\$258,900	\$45,300	\$10,000	\$4,562,197
1300	Crawford Co Com School Corp	\$7,514,897	\$1,538,746	\$934,200	\$170,900	\$27,200	\$10,185,943
5855	Crawfordsville Com Schools	\$11,709,852	\$2,500,537	\$1,517,800	\$180,250	\$43,800	\$15,952,239
3710	Crothersville Community Schools	\$2,388,806	\$391,903	\$230,450	\$54,950	\$8,000	\$3,074,109
4660	Crown Point Community Sch Corp	\$41,062,190	\$3,187,176	\$3,339,500	\$745,300	\$250,200	\$48,584,366
5455	Culver Community Schools Corp	\$4,120,623	\$840,559	\$366,450	\$154,950	\$12,400	\$5,494,982
1940	Daleville Community Schools	\$4,654,080	\$628,662	\$252,000	\$68,850	\$21,000	\$5,624,592
9920	Damar Charter Academy	\$814,589	\$328,497	\$1,114,800	\$0	\$0	\$2,257,886
3325	Danville Community School Corp Decatur County Com Schools	\$12,419,015	\$1,156,741	\$1,026,450	\$262,950	\$86,000	\$14,951,156
$1655 \\ 1835$	DeKalb Co Ctl United Sch Dist	\$10,078,043 \$17,975,574	\$1,550,338 \$2,397,805	\$1,064,000 \$1,742,750	\$325,150 \$437,150	\$54,200	\$13,071,731 \$22,635,479
1805	DeKalb Co Eastern Com Sch Dist	\$7,601,994	\$1,243,134	\$806,250	\$140,550	\$82,200 \$44,200	\$9,836,128
1875	Delaware Community School Corp	\$12,740,355	\$1,768,388	\$1,103,200	\$195,900	\$69,800	\$15,877,643
0755	Delphi Community School Corp	\$7,133,556	\$1,137,966	\$499,550	\$298,250	\$38,800	\$9,108,122
9870	Discovery Charter School	\$2,503,368	\$1,137,300	\$153,300	\$2 <i>5</i> 0,250 \$0	\$00,000 \$0	\$2,843,945
9795	Dr Robert H Faulkner Academy	\$632,153	\$184,907	\$7,600	\$0 \$0	\$0 \$0	\$824,660
9950	Dugger Ch Sch	\$1,164,762	\$226,714	\$125,600	\$0 \$0	\$0 \$0	\$1,517,076
6470	Duneland School Corporation	\$29,017,215	\$2,725,177	\$3,318,300	\$534,450	\$167,600	\$35,762,742
9405	Early Career Academy	\$62,088	\$9,346	\$2,300	\$0 \$0	\$07,000	\$73,734
0255	East Allen County Schools	\$46,325,471	\$8,265,370	\$3,827,700	\$655,750	\$226,400	\$59,300,691
9595	East Chicago Lighthouse Charter	\$2,148,228	\$838,851	\$117,800	\$0	\$0	\$3,104,879
9555	East Chicago Urban Enterprise Acad	\$2,096,075	\$755,907	\$77,800	\$0	\$0	\$2,929,782
2725	East Gibson School Corporation	\$4,595,717	\$566,225	\$646,050	\$82,650	\$10,000	\$5,900,642
6060	East Noble School Corp	\$18,042,628	\$2,778,100	\$2,410,150	\$496,550	\$75,200	\$23,802,628
6510	East Porter County School Corp	\$12,233,722	\$769,958	\$1,249,700	\$312,450	\$70,000	\$14,635,830
8215	East Washington School Corp	\$7,293,989	\$1,269,113	\$792,300	\$208,250	\$29,400	\$9,593,052
2815	Eastbrook Community Sch Corp	\$7,676,499	\$1,001,886	\$685,700	\$195,450	\$49,400	\$9,608,935
2940	Eastern Greene Schools	\$6,115,867	\$1,063,265	\$581,350	\$111,450	\$22,000	\$7,893,932
3145	Eastern Hancock Co Com Sch Corp	\$5,910,730	\$616,980	\$811,500	\$227,650	\$36,400	\$7,603,260
3480	Eastern Howard School Corp	\$7,405,797	\$801,129	\$608,200	\$116,100	\$40,400	\$8,971,626
6620	Eastern Pulaski Com Sch Corp	\$6,308,091	\$886,207	\$586,450	\$132,150	\$32,400	\$7,945,298
4215	Edinburgh Community Sch Corp	\$4,428,081	\$998,141	\$527,950	\$96,250	\$13,000	\$6,063,422
2305	Elkhart Community Schools	\$63,585,870	\$15,257,536	\$6,084,450	\$1,126,000	\$187,800	\$86,241,656

			FY2016		FY2016 Career and		FY2016 State
		FY2016 Basic	Complexity	FY2016 Special	Technical	FY2016 Honors	Tuition
Corp	Corp Name	Grant	-	Education Grant	Education Grant	Grant	Support
5280	Elwood Community School Corp	\$7,436,841	\$1,817,392	\$839,350	\$240,150	\$21,400	\$10,355,133
5910	Eminence Community School Corp	\$1,825,373	\$291,446	\$308,000	\$78,800	\$8,000	\$2,511,619
7995	Evansville Vanderburgh Sch Corp	\$110,002,038	\$23,273,614	\$11,307,300	\$2,081,150	\$409,600	\$147,073,702
2155	Fairfield Community Schools	\$10,496,240	\$743,190	\$838,300	\$222,500	\$59,400	\$12,359,630
2395	Fayette County School Corp	\$17,029,831	\$3,983,479	\$1,677,150	\$628,050	\$80,400	\$23,398,910
0370	Flat Rock-Hawcreek School Corp	\$4,177,247	\$594,772	\$314,350	\$108,500	\$26,400	\$5,221,269
0235	Fort Wayne Community Schools	\$141,550,261	\$37,147,041	\$15,844,900	\$1,736,450	\$478,200	\$196,756,852
4225	Franklin Community School Corp	\$25,109,303	\$3,543,410	\$2,701,800	\$457,500	\$117,400	\$31,929,413
2475	Franklin County Com Sch Corp	\$12,419,040	\$2,016,900	\$1,145,450	\$241,400	\$68,800	\$15,891,590
5310	Franklin Township Com Sch Corp	\$44,668,232	\$5,500,298	\$5,550,250	\$661,750	\$196,600	\$56,577,130
5245	Frankton-Lapel Community Schs	\$15,082,296	\$1,772,435	\$1,407,850	\$197,100	\$68,600	\$18,528,281
7605	Fremont Community Schools	\$4,603,565	\$714,002	\$405,850	\$69,150	\$30,800	\$5,823,367
8525	Frontier School Corporation	\$3,543,955	\$300,719	\$410,500	\$129,900	\$17,000	\$4,402,074
1820	Garrett-Keyser-Butler Com	\$8,908,315	\$1,504,316	\$856,350	\$339,250	\$31,800	\$11,640,031
4690	Gary Community School Corp	\$32,807,211	\$12,069,585	\$3,753,550	\$299,000	\$27,000	\$48,956,346
9535	Gary Lighthouse Charter School	\$7,460,886	\$2,762,515	\$483,100	\$21,900	\$14,400	\$10,742,801
9885	Gary Middle College	\$812,818	\$248,596	\$23,000	\$0	\$0	\$1,084,414
9665	Geist Montessori Academy	\$1,768,252	\$154,639	\$280,400	\$0	\$0	\$2,203,291
2315	Goshen Community Schools	\$32,577,684	\$7,883,446	\$3,122,650	\$505,800	\$127,800	\$44,217,380
1010	Greater Clark County Schools	\$50,705,620	\$9,249,819	\$6,078,800	\$1,195,200	\$240,800	\$67,470,239
2120	Greater Jasper Con Schs	\$15,886,950	\$1,411,690	\$1,460,350	\$500,950	\$125,400	\$19,385,340
6755	Greencastle Community Sch Corp	\$9,558,992	\$1,654,474	\$1,061,750	\$206,150	\$48,600	\$12,529,966
3125	Greenfield-Central Com Schools	\$22,339,381	\$2,731,953	\$2,947,900	\$447,550	\$141,000	\$28,607,784
1730	Greensburg Community Schools	\$10,999,794	\$1,993,472	\$1,219,050	\$276,650	\$44,800	\$14,533,766
4245	Greenwood Community Sch Corp	\$18,797,612	\$3,013,181	\$2,224,400	\$332,850	\$92,200	\$24,460,243
4700	Griffith Public Schools	\$11,764,340	\$1,946,931	\$989,250	\$276,600	\$45,600	\$15,022,721
7610	Hamilton Community Schools	\$1,862,626	\$239,303	\$215,000	\$51,300	\$6,000	\$2,374,229
3025	Hamilton Heights School Corp	\$11,203,044	\$1,129,258	\$1,297,800	\$237,200	\$63,000	\$13,930,302
3005	Hamilton Southeastern Schools	\$103,329,221	\$4,340,369	\$8,815,800	\$1,004,700	\$659,000	\$118,149,090
9705	Hammond Academy of Science & Tech	\$2,711,983	\$505,585	\$93,500	\$32,500	\$22,600	\$3,366,168
4580	Hanover Community School Corp	\$10,699,291	\$881,577	\$795,900	\$287,700	\$57,800	\$12,722,268
9650	Herron Charter	\$3,804,722	\$427,344	\$508,500	\$1,500	\$100,200	\$4,842,266
9865	Hoosier Acad Virtual Charter	\$16,696,571	\$2,723,562	\$1,914,600	\$0	\$4,000	\$21,338,733
9805	Hoosier Academy - Indianapolis	\$1,236,783	\$124,928	\$167,900	\$0	\$1,000	\$1,530,611
9655	Hope Academy	\$119,208	\$8,642	\$28,700	\$0	\$0	\$156,550
3625	Huntington Co Com Sch Corp	\$26,197,845	\$4,136,855	\$2,743,050	\$677,000	\$102,200	\$33,856,950
9850	Imagine Life Sciences Acad - West	\$2,304,688	\$803,458	\$210,600	\$0	\$0	\$3,318,746
9625	IN Acad for Sci Math Humanities	\$1,552,188	\$93,550	\$27,900	\$0	\$140,600	\$1,814,238
9490	Indiana College Preparatory School	\$1,490,100	\$613,263	\$119,300	\$0	\$0	\$2,222,663
9905	Indiana Connections Academy	\$17,304,531	\$3,138,762	\$2,689,000	\$0	\$28,800	\$23,161,093
9375	Indiana Math and Science Acad South	\$1,333,640	\$487,883	\$167,800	\$0	\$0	\$1,989,323
9785	Indiana Math and Science Academy	\$2,643,686	\$872,986	\$169,300	\$0	\$0	\$3,685,972
9895	Indiana Math Science Academy North	\$3,335,341	\$1,099,977	\$275,300	\$0	\$27,000	\$4,737,618
9890	Indiana Virtual School	\$7,139,069	\$2,120,113	\$362,700	\$0	\$2,000	\$9,623,882

			FY2016		FY2016 Career and		FY2016 State
		FY2016 Basic	Complexity	FY2016 Special	Technical	FY2016 Honors	Tuition
Corp	Corp Name	Grant	Grant	Education Grant	Education Grant	Grant	Support
9780	Indianapolis Acad of Excel -Chlng Fnd Aca	\$427,162	\$173,312	\$28,000	\$0	\$0	\$628,474
9770	Indianapolis Lighthouse East	\$1,060,455	\$500,053	\$175,100	\$0	\$0	\$1,735,608
9670	Indianapolis Metropolitan High School	\$1,296,387	\$557,851	\$218,400	\$113,050	\$3,800	\$2,189,488
5385	Indianapolis Public Schools	\$154,101,176	\$54,751,058	\$21,615,550	\$1,049,950	\$172,000	\$231,689,734
9575	Indpls Lighthouse Charter School	\$4,592,087	\$1,840,784	\$187,800	\$16,050	\$21,000	\$6,657,721
9735	Inspire Academy	\$881,643	\$277,445	\$82,900	\$0	\$0	\$1,241,988
9330	Irvington Community School	\$5,128,428	\$1,036,413	\$460,400	\$0	\$25,800	\$6,651,041
6900	Jac-Cen-Del Community Sch Corp	\$4,259,203	\$643,245	\$466,200	\$95,650	\$18,400	\$5,482,698
3945	Jay School Corp	\$17,079,030	\$3,091,624	\$2,742,800	\$1,164,850	\$81,200	\$24,159,504
4015	Jennings County Schools	\$21,648,222	\$4,663,848	\$2,590,600	\$546,200	\$84,600	\$29,533,470
7150	John Glenn School Corporation	\$9,367,763	\$1,379,873	\$721,900	\$176,350	\$49,800	\$11,695,686
9495	Joshua Academy	\$1,120,059	\$417,380	\$28,700	\$0	\$0	\$1,566,139
3785	Kankakee Valley School Corp	\$17,002,041	\$2,118,666	\$1,932,800	\$569,400	\$83,000	\$21,705,907
7525	Knox Community School Corp	\$9,372,729	\$2,019,241	\$664,150	\$459,100	\$33,800	\$12,549,020
3500	Kokomo School Corporation	\$29,502,639	\$7,586,936	\$3,522,100	\$888,100	\$100,600	\$41,600,375
7855	Lafayette School Corporation	\$36,154,793	\$8,764,280	\$5,494,550	\$587,000	\$92,600	\$51,093,223
4615	Lake Central School Corp	\$46,801,756	\$3,014,647	\$4,246,250	\$796,100	\$273,600	\$55,132,353
4650	Lake Ridge Schools	\$9,621,080	\$3,546,027	\$917,650	\$1,209,350	\$21,600	\$15,315,707
4680	Lake Station Community Schools	\$7,000,987	\$2,090,528	\$668,500	\$118,650	\$18,400	\$9,897,065
4535	Lakeland School Corporation	\$10,450,568	\$1,835,950	\$1,162,050	\$431,500	\$50,200	\$13,930,268
3160	Lanesville Community School Corp	\$3,608,774	\$209,130	\$273,500	\$159,300	\$28,000	\$4,278,704
4945	LaPorte Community School Corp	\$30,773,049	\$5,717,455	\$3,025,900	\$531,400	\$135,200	\$40,183,004
1620	Lawrenceburg Com School Corp	\$9,911,649	\$1,609,690	\$981,750	\$162,600	\$63,200	\$12,728,889
0665	Lebanon Community School Corp	\$17,469,882	\$2,595,404	\$2,433,750	\$498,950	\$75,200	\$23,073,186
1895	Liberty-Perry Com School Corp	\$5,826,292	\$1,008,416	\$482,550	\$82,450	\$39,000	\$7,438,708
2950	Linton-Stockton School Corp	\$7,053,488	\$1,276,316	\$461,150	\$165,950	\$14,000	\$8,970,904
0875	Logansport Community Sch Corp	\$20,428,774	\$4,247,556	\$1,753,600	\$847,800	\$63,800	\$27,341,530
5525	Loogootee Community Sch Corp	\$4,205,808	\$573,139	\$448,400	\$50,650	\$32,400	\$5,310,397
8445	M S D Bluffton-Harrison	\$7,768,189	\$1,228,835	\$738,150	\$193,050	\$45,400	\$9,973,624
6460	M S D Boone Township	\$5,970,335	\$630,328	\$695,450	\$120,700	\$22,400	\$7,439,213
5300	M S D Decatur Township	\$30,479,996	\$6,654,298	\$3,357,300	\$449,900	\$96,600	\$41,038,094
5330	M S D Lawrence Township	\$75,810,378	\$16,039,535	\$8,425,250	\$2,073,450	\$329,400	\$102,678,013
5925	M S D Martinsville Schools	\$23,935,974	\$4,114,269	\$2,504,800	\$693,750	\$93,400	\$31,342,193
6590	M S D Mount Vernon	\$10,178,625	\$1,438,553	\$1,377,150	\$214,150	\$51,000	\$13,259,478
6600	M S D North Posey Co Schools	\$7,033,917	\$709,509	\$877,650	\$197,350	\$47,800	\$8,866,226
4860	M S D of New Durham Township	\$4,799,364	\$614,573	\$388,800	\$140,250	\$22,200	\$5,965,187
5340	M S D Perry Township	\$75,580,853	\$16,086,533	\$8,535,650	\$800,000	\$286,600	\$101,289,636
5350	M S D Pike Township	\$55,466,490	\$12,389,786	\$5,278,600	\$961,700	\$150,800	\$74,247,376
2960	M S D Shakamak Schools	\$4,107,709	\$798,684	\$254,950	\$85,250	\$19,200	\$5,265,793
0125	M S D Southwest Allen County Schools	\$34,937,878	\$1,703,213	\$2,635,250	\$604,050	\$261,000	\$40,141,391
7615	M S D Steuben County	\$13,793,409	\$2,134,493	\$1,425,650	\$219,150	\$65,800	\$17,638,502
8050	M S D Wabash County Schools	\$10,713,820	\$1,522,454	\$1,149,250	\$359,350	\$52,800	\$13,797,674
8115	M S D Warren County	\$5,751,786	\$818,961	\$588,700	\$186,650	\$32,800	\$7,378,897
5360	M S D Warren Township	\$59,705,824	\$16,532,515	\$7,632,900	\$1,635,700	\$159,800	\$85,666,739

			FY2016		FY2016 Career and		FY2016 State
		FY2016 Basic	Complexity	FY2016 Special	Technical	FY2016 Honors	Tuition
Corp	Corp Name	Grant	Grant	Education Grant	Education Grant	Grant	Support
5370	M S D Washington Township	\$55,438,550	\$11,332,144	\$6,924,400	\$822,300	\$300,400	\$74,817,794
5375	M S D Wayne Township	\$79,199,659	\$22,458,931	\$9,053,250	\$1,855,650	\$337,600	\$112,905,090
5615	Maconaquah School Corp	\$11,272,607	\$2,183,077	\$1,092,300	\$200,800	\$28,800	\$14,777,584
3995	Madison Consolidated Schools	\$13,816,306	\$2,538,840	\$1,587,700	\$428,400	\$90,000	\$18,461,246
2825	Madison-Grant United Sch Corp	\$6,171,498	\$992,732	\$587,250	\$142,500	\$39,400	\$7,933,380
8045	Manchester Community Schools	\$7,768,388	\$1,298,714	\$713,450	\$251,950	\$36,000	\$10,068,502
9915	Marion Academy	\$913,928	\$320,988	\$242,100	\$0	\$0	\$1,477,016
2865	Marion Community Schools	\$17,740,550	\$5,237,872	\$1,966,400	\$573,350	\$80,000	\$25,598,172
9955	Mays Community Academy	\$568,722	\$76,423	\$52,400	\$0	\$0	\$697,545
3640	Medora Community School Corp	\$1,100,191	\$272,571	\$117,550	\$12,300	\$2,400	\$1,505,012
4600	Merrillville Community School	\$33,218,104	\$7,058,396	\$3,186,050	\$697,500	\$106,400	\$44,266,450
4925	Michigan City Area Schools	\$27,708,410	\$7,968,330	\$3,653,200	\$592,200	\$96,600	\$40,018,740
2275	Middlebury Community Schools	\$22,559,021	\$1,988,709	\$1,685,750	\$374,750	\$103,400	\$26,711,630
6910	Milan Community Schools	\$5,586,633	\$802,903	\$574,300	\$183,300	\$35,400	\$7,182,536
3335	Mill Creek Community Sch Corp	\$7,522,522	\$815,861	\$713,350	\$149,350	\$55,000	\$9,256,083
2855	Mississinewa Community School Corp	\$12,040,009	\$2,682,665	\$1,352,150	\$196,850	\$54,200	\$16,325,874
5085	Mitchell Community Schools	\$8,128,496	\$1,545,052	\$1,088,600	\$66,450	\$41,800	\$10,870,398
6820	Monroe Central School Corp	\$5,063,857	\$914,869	\$487,000	\$110,300	\$22,200	\$6,598,226
5740	Monroe County Com Sch Corp	\$53,464,789	\$6,947,839	\$5,905,450	\$815,600	\$375,200	\$67,508,878
5900	Monroe-Gregg School District	\$7,457,951	\$863,873	\$776,000	\$175,550	\$24,000	\$9,297,374
5930	Mooresville Con School Corp	\$22,155,304	\$3,064,275	\$2,116,450	\$596,150	\$92,200	\$28,024,379
3135	Mt Vernon Community Sch Corp	\$18,444,955	\$1,484,806	\$2,000,300	\$146,400	\$98,000	\$22,174,461
1970	Muncie Community Schools	\$28,870,688	\$8,797,393	\$3,999,800	\$417,250	\$81,200	\$42,166,331
9730	Neighbors New Vista High School	\$960,443	\$214,621	\$131,400	\$0	\$0	\$1,306,464
8305	Nettle Creek School Corp	\$5,500,058	\$793,162	\$580,000	\$129,900	\$26,000	\$7,029,120
2400	New Albany-Floyd Co Con Sch	\$56,289,024	\$8,663,093	\$6,502,450	\$1,182,450	\$329,000	\$72,966,017
3445	New Castle Community Sch Corp	\$16,425,870	\$3,677,185	\$1,960,850	\$390,100	\$69,000	\$22,523,005
9340	New Community School	\$1,028,169	\$175,138	\$100,500	\$0	\$0	\$1,303,807
4805	New Prairie United School Corp	\$14,756,957	\$1,860,678	\$1,410,450	\$415,450	\$74,400	\$18,517,935
9930	Nexus Academy of Indianapolis	\$640,744	\$123,817	\$94,800	\$0	\$1,000	\$860,361
4255	Nineveh-Hensley-Jackson United	\$8,895,898	\$980,429	\$812,050	\$252,250	\$36,400	\$10,977,027
3070	Noblesville Schools	\$49,930,768	\$3,928,216	\$5,509,400	\$671,950	\$255,200	\$60,295,534
0025	North Adams Community Schools	\$8,848,711	\$1,444,512	\$948,650	\$338,950	\$81,000	\$11,661,823
6375	North Central Parke Con Sch Corp	\$6,151,630	\$1,168,859	\$772,700	\$271,150	\$31,200	\$8,395,539
1375	North Daviess Com Schools	\$5,798,973	\$799,609	\$541,300	\$156,950	\$20,000	\$7,316,832
2735	North Gibson School Corp	\$10,128,086	\$1,807,049	\$1,802,150	\$116,300	\$38,000	\$13,891,585
3180	North Harrison Com School Corp	\$10,865,164	\$1,624,875	\$1,284,350	\$317,150	\$45,800	\$14,137,339
7515	North Judson-San Pierre Sch Corp	\$5,211,873	\$967,477	\$602,000	\$125,550	\$14,000	\$6,920,900
4315	North Knox School Corp	\$6,488,412	\$1,171,315	\$504,300	\$114,350	\$40,400	\$8,318,777
5075	North Lawrence Com Schools	\$24,522,948	\$4,130,737	\$3,115,400	\$614,500	\$122,800	\$32,506,385
5620	North Miami Community Schools	\$4,512,520	\$584,501	\$486,600	\$121,500	\$21,400	\$5,726,521
5835	North Montgomery Com Sch Corp	\$9,315,733	\$1,155,624	\$1,167,600	\$248,100	\$62,000	\$11,949,057
5945	North Newton School Corp	\$6,680,616	\$1,015,502	\$634,900	\$174,400	\$29,800	\$8,535,218
6715	North Putnam Community Schools	\$7,105,294	\$1,124,473	\$983,300	\$235,300	\$36,800	\$9,485,167

			FY2016		FY2016 Career and		FY2016 State
		FY2016 Basic	Complexity	FY2016 Special	Technical	FY2016 Honors	Tuition
Corp	Corp Name	Grant	-	Education Grant	Education Grant	Grant	Support
7385	North Spencer County Sch Corp	\$9,420,686	\$816,586	\$995,550	\$232,550	\$55,000	\$11,520,372
8010	North Vermillion Com Sch Corp	\$3,720,283	\$611,244	\$340,100	\$163,350	\$16,000	\$4,850,977
3295	North West Hendricks Schools	\$9,367,762	\$607,348	\$847,950	\$222,550	\$68,400	\$11,114,010
8515	North White School Corp	\$4,202,082	\$891,710	\$372,750	\$74,500	\$17,000	\$5,558,042
2040	Northeast Dubois Co Sch Corp	\$4,333,708	\$375,646	\$735,850	\$143,950	\$39,000	\$5,628,154
7645	Northeast School Corp	\$4,559,707	\$843,321	\$410,600	\$152,900	\$23,800	\$5,990,328
8375	Northeastern Wayne Schools	\$6,295,673	\$840,238	\$591,100	\$129,500	\$41,400	\$7,897,911
8435	Northern Wells Com Schools	\$11,859,085	\$1,143,744	\$1,104,750	\$253,800	\$58,000	\$14,419,379
0225	Northwest Allen County Schools	\$35,305,237	\$1,740,952	\$2,749,550	\$727,200	\$216,400	\$40,739,339
7350	Northwestern Con School Corp	\$7,008,438	\$845,767	\$699,450	\$193,100	\$49,200	\$8,795,955
3470	Northwestern School Corp	\$8,724,536	\$859,825	\$667,100	\$100,400	\$77,000	\$10,428,861
5625	Oak Hill United School Corp	\$8,323,476	\$1,116,723	\$732,950	\$142,050	\$42,400	\$10,357,599
9640 9325	Options Charter Sch - Noblesville Options Charter School - Carmel	\$1,025,686	\$162,036	\$367,900	\$0 \$0	\$0 \$0	\$1,555,622
$\frac{9525}{7495}$	Oregon-Davis School Corp	\$923,862 \$2,992,618	\$128,883 \$559,373	\$267,700 \$245,750	\$139,200	\$11,800	\$1,320,445 \$3,948,741
6145	Orleans Community Schools	\$4,060,523	\$719,343	\$395,150	\$100,950	\$25,200	\$5,301,166
6145	Paoli Community School Corp	\$7,222,019	\$1,495,017	\$885,800	\$284,550	\$48,600	\$9,935,986
9680	Paramount School of Excellence Inc	\$3,137,902	\$1,203,698	\$302,500	\$284,550 \$0	\$40,000 \$0	\$4,644,100
7175	Penn-Harris-Madison Sch Corp	\$53,030,076	\$4,730,748	\$4,993,550	\$1,516,050	\$398,800	\$64,669,224
6325	Perry Central Com Schools Corp	\$5,863,544	\$740,965	\$594,500	\$277,150	\$40,000	\$7,516,159
5635	Peru Community Schools	\$10,302,006	\$2,430,025	\$1,048,300	\$352,150	\$48,200	\$14,180,681
9925	Phalen Ldrshp Acad - IN Inc	\$1,559,638	\$542,187	\$47,400	\$0	\$0	\$2,149,225
6445	Pike County School Corp	\$9,183,983	\$1,399,897	\$1,294,100	\$325,300	\$37,400	\$12,240,680
0775	Pioneer Regional School Corp	\$4,564,822	\$608,591	\$314,350	\$24,300	\$19,000	\$5,531,063
3330	Plainfield Community Sch Corp	\$25,960,026	\$2,558,424	\$2,662,700	\$484,700	\$186,800	\$31,852,650
5485	Plymouth Community School Corp	\$18,109,856	\$3,190,427	\$1,548,050	\$745,450	\$67,400	\$23,661,183
6550	Portage Township Schools	\$38,434,647	\$7,084,216	\$4,299,100	\$918,350	\$170,600	\$50,906,913
6520	Porter Township School Corp	\$6,896,680	\$455,386	\$792,650	\$139,150	\$30,000	\$8,313,866
4515	Prairie Heights Com Sch Corp	\$6,380,112	\$869,876	\$826,200	\$236,600	\$35,800	\$8,348,588
6825	Randolph Central School Corp	\$7,495,204	\$1,481,536	\$785,600	\$112,050	\$27,800	\$9,902,190
6835	Randolph Eastern School Corp	\$4,293,972	\$967,609	\$354,000	\$106,000	\$16,000	\$5,737,581
6805	Randolph Southern School Corp	\$2,525,720	\$443,717	\$206,450	\$38,600	\$10,400	\$3,224,887
9690	Renaissance Academy Charter	\$1,229,333	\$108,546	\$62,400	\$0	\$0	\$1,400,279
3815	Rensselaer Central School Corp	\$7,800,947	\$1,270,186	\$974,450	\$190,700	\$58,400	\$10,294,683
5705	Richland-Bean Blossom C S C	\$13,778,458	\$1,766,317	\$1,657,150	\$163,050	\$69,400	\$17,434,375
8385	Richmond Community Schools	\$23,952,215	\$6,906,599	\$3,506,950	\$551,700	\$87,600	\$35,005,064
6080	Rising Sun-Ohio Co Com	\$3,752,569	\$468,410	\$335,550	\$59,700	\$21,000	\$4,637,229
4590	River Forest Community Sch Corp	\$7,445,533	\$2,181,960	\$622,000	\$76,250	\$7,000	\$10,332,743
2645	Rochester Community Sch Corp Rock Creek Community Academy	\$8,948,175	\$1,572,011	\$909,500	\$263,300	\$51,800	\$11,744,786
$9875 \\ 1180$	Rock Creek Community Academy Rossville Con School District	\$2,426,380 \$5,024,121	\$175,210 \$408,323	\$357,700 \$312,150	\$11,250 \$137,500	\$12,800 \$43,000	\$2,983,340 \$5,925,094
9465	Rural Community Schools Inc	\$5,024,121 \$745,051	\$161,192	\$248,800	\$157,500 \$0	\$45,000 \$0	\$5,925,094 \$1,155,043
6995	Rush County Schools	\$10,870,926	\$1,771,587	\$1,033,250	\$273,500	\$50,800	\$1,155,045 \$14,000,063
8205	Salem Community Schools	\$9,737,505	\$1,772,238	\$1,277,550	\$167,100	\$49,600	\$13,003,993
0200	Salem Community Schools	φυ, τυ τ,υυυ	ψ1,114,430	φ1,411,000	φ101,100	φ40,000	φ10,000,000

			FY2016		FY2016 Career and		FY2016 State
		FY2016 Basic	Complexity	FY2016 Special	Technical	FY2016 Honors	Tuition
Corp	Corp Name	Grant	-	Education Grant	Education Grant	Grant	Support
4670	School City of East Chicago	\$22,095,700	\$9,442,875	\$3,023,500	\$404,600	\$24,800	\$34,991,475
4710	School City of Hammond	\$64,921,174	\$22,021,702	\$6,850,650	\$805,450	\$155,200	\$94,754,176
4730	School City of Hobart	\$20,166,367	\$3,047,001	\$1,882,350	\$655,450	\$90,000	\$25,841,168
7200	School City of Mishawaka	\$24,718,276	\$5,523,168	\$3,409,650	\$737,250	\$71,400	\$34,459,744
4720	School Town of Highland	\$15,660,952	\$1,863,549	\$1,292,450	\$333,500	\$90,200	\$19,240,651
4740	School Town of Munster	\$19,370,207	\$1,107,538	\$1,577,750	\$285,700	\$212,400	\$22,553,595
5400	School Town of Speedway	\$8,453,834	\$1,731,002	\$1,107,650	\$123,650	\$37,800	\$11,453,936
7230	Scott County School District 1	\$5,945,500	\$1,556,938	\$754,050	\$68,100	\$33,000	\$8,357,588
7255	Scott County School District 2	\$13,023,475	\$2,502,017	\$1,554,250	\$350,450	\$46,400	\$17,476,592
9485	SE Neighborhood Sch of Excellence	\$2,451,215	\$968,178	\$135,000	\$0	\$0	\$3,554,393
3675	Seymour Community Schools	\$22,724,026	\$4,083,142	\$2,642,650	\$457,800	\$104,600	\$30,012,218
7285	Shelby Eastern Schools	\$6,039,873	\$776,404	\$588,500	\$98,300	\$39,400	\$7,542,477
7365	Shelbyville Central Schools	\$19,154,391	\$3,585,692	\$2,187,750	\$514,800	\$96,600	\$25,539,233
3435	Shenandoah School Corporation	\$6,936,416	\$972,523	\$637,650	\$239,600	\$33,200	\$8,819,389
3055	Sheridan Community Schools	\$5,150,779	\$621,588	\$616,100	\$77,300	\$28,400	\$6,494,167
5520	Shoals Community School Corp	\$2,874,521	\$617,292	\$417,600	\$37,650	\$12,000	\$3,959,063
9315	Signature School Inc	\$1,713,616	\$362,557	\$2,300	\$0	\$73,400	\$2,151,873
9760	Smith Academy for Excellence	\$442,063	\$141,597	\$39,600	\$0	\$0	\$623,260
8625	Smith-Green Community Schools	\$5,905,465	\$528,900	\$496,350	\$187,300	\$26,000	\$7,144,015
0035	South Adams Schools	\$6,120,114	\$924,288	\$621,400	\$163,150	\$27,400	\$7,856,352
7205	South Bend Community Sch Corp	\$87,169,807	\$24,149,564	\$12,071,100	\$1,751,900	\$304,200	\$125,446,571
4940	South Central Com School Corp	\$4,549,772	\$428,890	\$433,050	\$134,900	\$29,000	\$5,575,612
1600	South Dearborn Com School Corp	\$12,760,223	\$2,118,012	\$1,427,300	\$339,650	\$41,200	\$16,686,385
2765	South Gibson School Corp	\$9,642,288	\$811,412	\$1,093,300	\$189,000	\$58,000	\$11,794,000
3190	South Harrison Com Schools	\$14,994,082	\$2,359,266	\$1,620,000	\$457,150	\$59,200	\$19,489,698
3415	South Henry School Corp	\$3,946,282	\$638,119	\$368,100	\$181,550	\$21,400	\$5,155,451
4325	South Knox School Corp	\$6,039,872	\$589,298	\$414,400	\$145,700	\$41,800	\$7,231,070
5255	South Madison Com Sch Corp	\$22,632,136	\$2,543,620	\$2,646,400	\$305,250	\$105,400	\$28,232,806
5845	South Montgomery Com Sch Corp	\$8,302,341	\$1,119,137	\$928,300	\$292,050	\$35,800	\$10,677,628
5995	South Newton School Corp	\$4,460,366	\$918,941	\$533,700	\$165,700	\$20,400	\$6,099,107
6705	South Putnam Community Schools	\$5,659,897	\$844,837	\$681,650	\$149,700	\$30,200	\$7,366,284
6865	South Ripley Com Sch Corp	\$5,841,391	\$1,046,323	\$630,800	\$216,100	\$33,800	\$7,768,414
7445	South Spencer County Sch Corp	\$6,062,447	\$959,006	\$698,950	\$238,950	\$28,000	\$7,987,353
8020	South Vermillion Com Sch Corp	\$8,426,516	\$1,501,080	\$1,001,950	\$289,700	\$49,400	\$11,268,646
2100	Southeast Dubois Co Sch Corp	\$6,329,573	\$436,609	\$601,550	\$220,000	\$53,400	\$7,641,132
2455	Southeast Fountain School Corp	\$5,416,514	\$946,620	\$474,200	\$165,850	\$27,400	\$7,030,584
0815	Southeastern School Corp	\$6,894,196	\$847,957	\$491,150	\$149,050	\$29,800	\$8,412,153
3115	Southern Hancock Co Com Sch Corp	\$16,645,659	\$1,073,372	\$1,553,150	\$330,000	\$114,400	\$19,716,581
8425	Southern Wells Com Schools	\$4,162,346	\$472,188	\$274,300	\$104,750	\$26,400	\$5,039,984
2110	Southwest Dubois Co Sch Corp	\$8,645,064	\$1,234,554	\$835,950	\$168,050	\$46,000	\$10,929,618
6260	Southwest Parke Com Sch Corp	\$4,927,264	\$1,069,128	\$531,550	\$265,250	\$22,600	\$6,815,792
7715	Southwest School Corp	\$8,632,646	\$1,563,870	\$756,450	\$288,650	\$38,400	\$11,280,016
7360	Southwestern Con Sch Shelby Co	\$3,039,804	\$381,784	\$252,250	\$70,000	\$12,000	\$3,755,838
4000	Southwestern-Jefferson Co Con	\$6,802,307	\$1,386,153	\$775,900	\$143,150	\$37,800	\$9,145,310

			FY2016		FY2016 Career and		FY2016 State
		FY2016 Basic	Complexity	FY2016 Special	Technical	FY2016 Honors	Tuition
Corp	Corp Name	Grant	Grant	Education Grant	Education Grant	Grant	Support
6195	Spencer-Owen Community Schools	\$12,397,235	\$2,322,503	\$1,731,600	\$495,300	\$62,000	\$17,008,638
6160	Springs Valley Com School Corp	\$4,356,060	\$754,869	\$404,850	\$99,800	\$20,400	\$5,635,979
9960	Success Academy Primary School	\$2,155,679	\$803,295	\$138,700	\$0	\$0	\$3,097,674
1560	Sunman-Dearborn Com Sch Corp	\$19,127,917	\$1,464,535	\$1,757,950	\$554,500	\$139,400	\$23,044,302
7775	Switzerland County School Corp	\$7,467,885	\$1,423,168	\$996,350	\$203,550	\$18,600	\$10,109,553
3460	Taylor Community School Corp	\$5,935,566	\$1,184,926	\$714,650	\$99,950	\$26,800	\$7,961,892
6350	Tell City-Troy Twp School Corp	\$7,275,414	\$1,197,902	\$928,650	\$208,450	\$19,000	\$9,629,416
9460	Thea Bowman Leadership Academy	\$6,282,371	\$2,035,697	\$336,700	\$7,950	\$23,000	\$8,685,718
9740	Thurgood Marshall Leadership Academy	\$620,875	\$267,302	\$26,900	\$0	\$0	\$915,077
9350	Timothy L Johnson Academy	\$1,432,980	\$677,124	\$59,200	\$0	\$0	\$2,169,304
9940	Tindley Collegiate Academy	\$1,549,704	\$353,131	\$105,600	\$0	\$0	\$2,008,435
9425	Tindley Genesis Academy	\$740,083	\$297,048	\$28,600	\$0	\$0	\$1,065,731
9745	Tindley Preparatory Academy	\$1,043,071	\$241,423	\$95,800	\$0	\$0	\$1,380,294
9945	Tindley Renaissance Academy	\$1,996,734	\$534,242	\$68,600	\$0	\$0	\$2,599,576
9430	Tindley Summit Academy	\$1,445,398	\$414,343	\$45,400	\$0	\$0	\$1,905,141
7865	Tippecanoe School Corp	\$64,259,420	\$7,673,483	\$7,442,850	\$908,650	\$257,800	\$80,542,203
4445	Tippecanoe Valley School Corp	\$9,359,864	\$1,710,083	\$1,139,750	\$238,600	\$35,800	\$12,484,097
7945	Tipton Community School Corp	\$8,468,735	\$1,155,836	\$705,450	\$247,100	\$38,400	\$10,615,521
7935	Tri-Central Community Schools	\$4,019,445	\$536,447	\$387,000	\$69,700	\$21,400	\$5,033,992
8535	Tri-County School Corp	\$3,706,723	\$484,208	\$477,850	\$141,200	\$24,400	\$4,834,381
4645	Tri-Creek School Corp	\$16,473,105	\$1,371,211	\$1,218,700	\$866,950	\$113,200	\$20,043,166
5495	Triton School Corporation	\$4,539,838	\$609,730	\$307,350	\$133,600	\$28,200	\$5,618,718
4915	Tri-Township Cons School Corp	\$1,954,515	\$244,104	\$191,600	\$44,450	\$4,000	\$2,438,669
8565	Twin Lakes School Corp	\$11,856,230	\$1,836,367	\$851,650	\$415,750	\$46,400	\$15,006,397
7950	Union Co-Clg Corner Joint Sch Dist	\$7,105,294	\$1,130,968	\$641,050	\$157,400	\$38,800	\$9,073,512
6795	Union School Corporation	\$1,219,399	\$245,915	\$166,450	\$40,800	\$10,200	\$1,682,764
$6530 \\ 7215$	Union Township School Corp Union-North United School Corp	\$7,457,951 \$5,476,118	\$561,066 \$876,642	\$729,550 \$491,650	\$154,650 \$118,550	\$52,000 \$31,400	\$8,955,217 \$6,994,360
	Valparaiso Community Schools	\$30,587,954	\$3,179,928	\$3,335,000	\$364,400	\$278,200	\$37,745,482
$6560 \\ 9360$	Varparaiso Community Schools Veritas Academy	\$653,161	\$184,714	\$50,800	\$364,400 \$0	\$278,200 \$0	\$888,675
8030	Vigo County School Corp	\$73,512,793	\$14,975,031	\$8,864,950	\$2,187,200	\$351,000	\$99,890,974
4335	Vigo County School Corp Vincennes Community Sch Corp	\$13,033,408	\$2,871,049	\$1,358,950	\$108.250	\$53,200	\$17,424,857
9935	Vincennes Community Sen Corp Vision Academy	\$1,770,736	\$703,260	\$153,000	\$100,230 \$0	\$05,200 \$0	\$2,626,996
8060	Wabash City Schools	\$6,935,174	\$1,419,079	\$951,250	\$222,200	\$29,200	\$9,556,903
2285	Wa-Nee Community Schools	\$14,957,823	\$1,542,429	\$1,444,750	\$349,350	\$78,200	\$18,372,552
8130	Warrick County School Corp	\$50,278,408	\$5,068,027	\$5,844,200	\$651,700	\$234,800	\$62,077,135
4415	Warriek County School Corp Warsaw Community Schools	\$34,881,329	\$5,405,096	\$3,773,600	\$1,197,750	\$177,800	\$45,435,575
1405	Washington Com Schools	\$12,685,023	\$2,842,421	\$1,687,850	\$256,800	\$48,200	\$17,520,294
4345	Wawasee Community School Corp	\$15,517,852	\$2,186,589	\$1,813,750	\$519,700	\$89,200	\$20,127,091
1885	Was-Del Community Schools	\$4,254,236	\$685,526	\$362,800	\$63,300	\$24,400	\$5,390,262
6630	West Central School Corp	\$4,067,874	\$706,067	\$436,150	\$193,800	\$23,400	\$5,427,291
0940	West Clark Community Schools	\$23,322,300	\$2,516,339	\$2,363,450	\$567,050	\$152,200	\$28,921,339
7875	West Clark Community Schools West Lafayette Com School Corp	\$10,834,269	\$510,652	\$1,006,700	\$83,350	\$111,400	\$12,546,371
6065	West Noble School Corporation	\$11,963,616	\$2,744,647	\$902,600	\$279,250	\$51,400	\$15,941,513
0000	11 Col 110ble Delibor Corporation	ψ11,000,010	Ψ2,177,041	φ502,000	Ψ210,200	ψυ1,τυυ	Ψ10,011,010

			FY2016		FY2016 Career and		FY2016 State
		FY2016 Basic	Complexity	FY2016 Special	Technical	FY2016 Honors	Tuition
Corp	Corp Name	Grant	Grant	Education Grant	Education Grant	Grant	Support
8220	West Washington School Corp	\$3,958,907	\$757,414	\$464,400	\$175,900	\$10,800	\$5,367,421
0615	Western Boone Co Com Sch Dist	\$8,279,989	\$978,862	\$809,950	\$199,950	\$65,600	\$10,334,351
3490	Western School Corp	\$13,115,364	\$1,396,639	\$1,022,000	\$124,750	\$91,800	\$15,750,553
8355	Western Wayne Schools	\$4,857,726	\$890,253	\$473,300	\$196,850	\$26,600	\$6,444,729
3030	Westfield-Washington Schools	\$35,559,175	\$1,790,917	\$3,870,650	\$722,250	\$210,400	\$42,153,392
4525	Westview School Corporation	\$11,170,784	\$1,294,726	\$1,038,000	\$133,100	\$34,400	\$13,671,010
2980	White River Valley Sch Dist	\$3,889,985	\$724,713	\$280,550	\$127,900	\$15,000	\$5,038,148
4760	Whiting School City	\$5,518,158	\$1,200,052	\$502,800	\$180,900	\$23,800	\$7,425,710
4455	Whitko Community School Corp	\$7,418,215	\$1,054,665	\$1,115,950	\$177,000	\$55,200	\$9,821,030
8665	Whitley Co Cons Schools	\$17,118,766	\$1,881,893	\$1,888,750	\$793,100	\$82,800	\$21,765,309
9845	Xavier School of Excellence	\$1,184,630	\$380,365	\$133,800	\$0	\$0	\$1,698,795
1910	Yorktown Community Schools	\$12,275,941	\$1,425,388	\$799,000	\$175,150	\$105,000	\$14,780,479
0630	Zionsville Community Schools	\$31,873,040	\$505,978	\$3,176,050	\$119,850	\$267,800	\$35,942,718
	Statewide	\$5,074,826,228	\$891,554,291	\$544,217,100	\$105,821,750	\$24,234,800	\$6,640,654,169

			FY2017		FY2017 Career		
		FY2017 Basic	Complexity	FY2017 Special	and Technical	FY2017 Honors	FY2017 State
Corp	Corp Name	Grant	Grant	Education Grant	Education Grant	Grant	Tuition Support
9545	21st Century Charter Sch of Gary \$	4,556,304.00	\$2,145,528	\$257,200	\$0	\$6,600	\$6,965,632.00
9970	Ace Preparatory Academy \$	170,448.00	\$46,107	\$2,300	\$0	\$0	\$218,855.00
0015	Adams Central Community Schools \$	6,346,262.00	\$438,776	\$524,000	\$148,950	\$53,000	\$7,510,988.00
5265	Alexandria Com School Corp \$	7,771,004.00	\$1,421,569	\$906,250	\$95,700	\$52,200	\$10,246,723.00
5275	Anderson Community School Corp \$	34,397,424.00	\$11,232,977	\$5,405,250	\$905,700	\$82,200	\$52,023,551.00
9790	Anderson Preparatory Academy \$	4,118,736.00	\$917,892	\$402,700	\$0	\$21,800	\$5,461,128.00
9615	Andrew J Brown Academy \$	3,294,480.00	\$1,249,558	\$144,000	\$0	\$0	\$4,688,038.00
5470	Argos Community Schools \$	2,949,004.00	\$366,753	\$324,200	\$115,100	\$10,000	\$3,765,057.00
9685	Aspire Charter Academy \$	3,531,072.00	\$1,510,970	\$225,600	\$0	\$0	\$5,267,642.00
2435	Attica Consolidated Sch Corp \$	3,429,312.00	\$572,948	\$360,800	\$120,350	\$18,000	\$4,501,410.00
3315	Avon Community School Corp \$	47,735,616.00	\$3,419,927	\$4,448,050	\$1,031,500	\$369,400	\$57,004,493.00
9645	Avondale Meadows Academy \$	2,292,144.00	\$703,892	\$166,000	\$0	\$0	\$3,162,036.00
1315	Barr-Reeve Com Schools Inc \$	4,225,584.00	\$233,371	\$212,900	\$88,250	\$30,000	\$4,790,105.00
0365	Bartholomew Con School Corp \$	57,118,499.00	\$7,290,355	\$4,797,950	\$1,606,550	\$377,800	\$71,191,154.00
6895	Batesville Community Sch Corp \$	10,809,456.00	\$924,795	\$1,017,650	\$234,450	\$110,800	\$13,097,151.00
2260	Baugo Community Schools \$	9,639,216.00	\$1,204,144	\$689,650	\$233,550	\$48,200	\$11,814,760.00
5380	Beech Grove City Schools \$	16,146,082.00	\$3,774,591	\$1,859,150	\$849,150	\$42,400	\$22,671,373.00
0395	Benton Community School Corp \$	9,389,904.00	\$1,353,269	\$1,398,050	\$215,800	\$49,200	\$12,406,223.00
0515	Blackford County Schools \$	8,644,512.00	\$1,730,466	\$841,450	\$215,500	\$48,200	\$11,480,128.00
2920	Bloomfield School District \$	4,213,169.00	\$655,550	\$335,700	\$95,650	\$32,400	\$5,332,469.00
9835	Bloomington Project School \$	1,414,464.00	\$121,800	\$244,600	\$0	\$0	\$1,780,864.00
3405	Blue River Valley Schools \$	3,174,912.00	\$450,940	\$189,850	\$100,750	\$8,400	\$3,924,852.00
5480	Bremen Public Schools \$	7,535,887.00	\$697,144	\$712,500	\$228,900	\$33,000	\$9,207,431.00
0670	Brown County School Corporation \$	9,529,976.00	\$1,531,876	\$1,628,100	\$192,250	\$32,800	\$12,915,002.00
3305	Brownsburg Community Sch Corp \$	42,729,024.00	\$2,671,908	\$3,814,600	\$882,300	\$351,400	\$50,449,232.00
3695	Brownstown Cnt Com Sch Corp \$	8,037,106.00	\$1,077,807	\$718,300	\$251,350	\$61,000	\$10,145,563.00
9620	Burris Laboratory School \$	3,253,776.00	\$208,669	\$277,200	\$0	\$21,000	\$3,760,645.00
3455	C A Beard Memorial School Corp \$	5,721,456.00	\$966,643	\$689,050	\$159,950	\$44,800	\$7,581,899.00
9725	Canaan Community Academy \$	445,200.00	\$71,997	\$102,350	\$0	\$0	\$619,547.00
6340	Cannelton City Schools \$	1,236,384.00	\$383,034	\$203,700	\$3,300	\$5,000	\$1,831,418.00
9880	Career Academy at South Bend \$	1,353,993.00	\$293,554	\$298,900	\$215,350	\$7,400	\$2,169,197.00
9965	Career Academy Middle School \$	2,047,920.00	\$536,589	\$299,200	\$0	\$0	\$2,883,709.00
3060	Carmel Clay Schools \$	81,095,138.00	\$2,103,884	\$7,330,100	\$1,108,250	\$697,200	\$92,334,572.00
9755	Carpe Diem - Meridian Campus \$	648,720.00	\$169,749	\$169,400	\$0	\$1,000	\$988,869.00
9710	Carpe Diem Northwest \$	786,096.00	\$367,378	\$110,600	\$0	\$0	\$1,264,074.00
9630	Carpe Diem Shadeland \$	302,736.00	\$112,908	\$61,100	\$0	\$0	\$476,744.00
0750	Carroll Consolidated Sch Corp \$	5,685,840.00	\$764,069	\$367,700	\$149,950	\$19,400	\$6,986,959.00
2650	Caston School Corporation \$	3,525,984.00	\$415,702	\$182,700	\$96,250	\$10,000	\$4,230,636.00
4205	Center Grove Com Sch Corp \$	41,011,824.00	\$2,250,733	\$4,402,250	\$890,300	\$224,000	\$48,779,107.00
8360	Centerville-Abington Com Schs \$	8,568,192.00	\$1,125,181	\$605,400	\$137,350	\$51,200	\$10,487,323.00
6055	Central Noble Com School Corp \$	6,159,024.00	\$595,045	\$634,850	\$147,550	\$35,400	\$7,571,869.00
9445	Charles A Tindley Accelerated Schl \$	1,389,024.00	\$243,565	\$73,100	\$0	\$22,400	\$1,728,089.00
9310	Charter School of the Dunes \$	2,383,728.00	\$872,117	\$175,700	\$0	\$0	\$3,431,545.00
9380	Christel House Academy South \$	3,602,304.00	\$1,063,381	\$228,800	\$59,300	\$12,800	\$4,966,585.00
9395	Christel House Academy West \$	1,338,144.00	\$484,367	\$47,200	\$0	\$0	\$1,869,711.00

			FY2017		FY2017 Career		
		FY2017 Basic	Complexity	FY2017 Special	and Technical	FY2017 Honors	FY2017 State
Corp	Corp Name	Grant	Grant	Education Grant		Grant	Tuition Support
4145	Clark-Pleasant Com School Corp \$	32,675,594.00	\$4,009,183	\$3,062,200	\$647,650	\$140,200	\$40,534,827.00
1000	Clarksville Com School Corp \$	7,014,800.00	\$1,567,203	\$906,850	\$111,000	\$28,400	\$9,628,253.00
1125	Clay Community Schools \$	21,050,583.00	\$3,903,543	\$2,384,200	\$374,050	\$67,000	\$27,779,376.00
1150	Clinton Central School Corp \$	4,747,104.00	\$634,627	\$309,250	\$120,750	\$0	\$5,811,731.00
1160	Clinton Prairie School Corp \$	5,998,752.00	\$842,006	\$517,500	\$81,800	\$16,400	\$7,456,458.00
6750	Cloverdale Community Schools \$	5,935,152.00	\$1,221,956	\$595,050	\$218,550	\$32,600	\$8,003,308.00
9320	Community Montessori Inc \$	2,757,696.00	\$234,014	\$487,800	\$0	\$10,000	\$3,489,510.00
1170	Community Schools of Frankfort \$	15,829,022.00	\$3,688,368	\$1,296,250	\$367,800	\$47,200	\$21,228,640.00
2270	Concord Community Schools \$	27,212,862.00	\$4,438,671	\$2,456,800	\$652,100	\$110,600	\$34,871,033.00
2440	Covington Community Sch Corp \$	4,507,968.00	\$562,832	\$403,800	\$129,250	\$32,400	\$5,636,250.00
1900	Cowan Community School Corp \$	4,044,960.00	\$485,896	\$277,600	\$61,300	\$13,000	\$4,882,756.00
1300	Crawford Co Com School Corp \$	7,506,988.00	\$1,420,264	\$984,550	\$160,650	\$25,800	\$10,098,252.00
5855	Crawfordsville Com Schools \$	12,239,336.00	\$2,544,594	\$1,493,900	\$173,500	\$59,400	\$16,510,730.00
3710	Crothersville Community Schools \$	2,365,920.00	\$364,341	\$245,800	\$56,750	\$11,000	\$3,043,811.00
4660	Crown Point Community Sch Corp \$	42,415,146.00	\$3,118,363	\$3,375,100	\$739,350	\$267,400	\$49,915,359.00
5455	Culver Community Schools Corp \$	3,928,750.00	\$758,593	\$367,100	\$141,650	\$13,800	\$5,209,893.00
1940	Daleville Community Schools \$	4,775,088.00	\$601,166	\$250,800	\$35,850	\$28,200	\$5,691,104.00
9920	Damar Charter Academy \$	839,520.00	\$309,136	\$1,102,300	\$0	\$0	\$2,250,956.00
3325	Danville Community School Corp \$	12,564,308.00	\$1,058,310	\$1,218,900	\$260,250	\$78,000	\$15,179,768.00
1655	Decatur County Com Schools \$	10,015,728.00	\$1,429,525	\$1,099,100	\$335,000	\$67,800	\$12,947,153.00
1835	DeKalb Co Ctl United Sch Dist \$	18,263,376.00	\$2,143,040	\$1,933,300	\$370,450	\$87,800	\$22,797,966.00
1805	DeKalb Co Eastern Com Sch Dist \$	7,051,968.00	\$1,025,640	\$735,900	\$137,450	\$39,200	\$8,990,158.00
1875	Delaware Community School Corp \$	13,381,440.00	\$1,767,518	\$1,145,600	\$222,550	\$72,200	\$16,589,308.00
0755	Delphi Community School Corp \$	7,198,044.00	\$973,292	\$490,200	\$305,650	\$48,400	\$9,015,586.00
9870	Discovery Charter School \$	2,605,056.00	\$172,682	\$149,500	\$0	\$0	\$2,927,238.00
9795	Dr Robert H Faulkner Academy \$	590,208.00	\$180,097	\$13,200	\$0	\$0	\$783,505.00
9950	Dugger Ch Sch \$	1,582,368.00	\$304,985	\$134,300	\$0	\$3,000	\$2,024,653.00
6470	Duneland School Corporation \$	29,680,848.00	\$2,712,695	\$3,353,700	\$594,450	\$169,000	\$36,510,693.00
9405	Early Career Academy \$	8,480.00	\$1,264	\$383	\$0	\$0	\$10,127.33
0255	East Allen County Schools \$	48,023,113.00	\$8,541,092	\$3,854,300	\$677,600	\$275,000	\$61,371,105.00
9595	East Chicago Lighthouse Charter \$	2,266,704.00	\$878,811	\$147,000	\$0	\$0	\$3,292,515.00
9555	East Chicago Urban Enterprise Acad \$	2,159,856.00	\$776,241	\$90,900	\$0	\$0	\$3,026,997.00
2725	East Gibson School Corporation \$	4,492,704.00	\$526,868	\$555,550	\$87,300	\$9,400	\$5,671,822.00
6060	East Noble School Corp \$	18,683,136.00	\$2,635,431	\$2,500,800	\$507,050	\$100,800	\$24,427,217.00
6510	East Porter County School Corp \$	12,717,456.00	\$705,009	\$1,325,850	\$331,550	\$82,400	\$15,162,265.00
8215	East Washington School Corp \$	7,286,016.00	\$1,201,076	\$742,100	\$183,950	\$51,200	\$9,464,342.00
2815	Eastbrook Community Sch Corp \$	8,026,320.00	\$1,002,107	\$684,700	\$234,200	\$33,000	\$9,980,327.00
2940	Eastern Greene Schools \$	5,942,784.00	\$963,530	\$551,700	\$121,800	\$30,000	\$7,609,814.00
3145	Eastern Hancock Co Com Sch Corp \$	6,187,008.00	\$597,312	\$678,350	\$200,900	\$34,400	\$7,697,970.00
3480	Eastern Howard School Corp \$	7,570,944.00	\$825,721	\$602,050	\$108,400	\$41,400	\$9,148,515.00
6620	Eastern Pulaski Com Sch Corp \$	6,326,928.00	\$873,994	\$545,250	\$125,000	\$33,400	\$7,904,572.00
4215	Edinburgh Community Sch Corp \$	4,370,592.00	\$868,225	\$521,350	\$84,200	\$15,000	\$5,859,367.00
2305	Elkhart Community Schools \$	63,975,367.00	\$14,604,440	\$6,231,450	\$1,550,300	\$173,800	\$86,535,357.00
5280	Elwood Community School Corp \$	7,504,800.00	\$1,827,526	\$828,100	\$239,450	\$19,200	\$10,419,076.00
5910	Eminence Community School Corp \$	1,854,576.00	\$292,694	\$315,050	\$71,250	\$12,000	\$2,545,570.00

			FY2017		FY2017 Career		
		FY2017 Basic	Complexity	FY2017 Special	and Technical	FY2017 Honors	FY2017 State
Corp	Corp Name	Grant	Grant	Education Grant	Education Grant	Grant	Tuition Support
9365	Enlace Academy	\$ 1,857,120.00	\$753,470	\$128,600	\$0	\$0	\$2,739,190.00
7995	Evansville Vanderburgh Sch Corp	\$ 112,304,524.00	\$24,074,841	\$11,274,400	\$1,966,350	\$434,000	\$150,054,115.00
2155	Fairfield Community Schools	\$ 10,893,332.00	\$650,111	\$873,150	\$215,300	\$81,000	\$12,712,893.00
2395	Fayette County School Corp	\$ 17,193,268.00	\$4,000,274	\$1,816,800	\$697,800	\$71,800	\$23,779,942.00
0370	Flat Rock-Hawcreek School Corp	\$ 4,373,136.00	\$548,129	\$359,450	\$157,050	\$21,000	\$5,458,765.00
0235	Fort Wayne Community Schools	\$ 144,876,119.00	\$38,221,897	\$16,208,850	\$2,079,750	\$473,200	\$201,859,816.00
4225	Franklin Community School Corp	\$ 25,639,220.00	\$3,406,217	\$2,641,800	\$494,250	\$112,400	\$32,293,887.00
2475	Franklin County Com Sch Corp	\$ 12,303,038.00	\$1,933,134	\$1,108,100	\$271,850	\$56,800	\$15,672,922.00
5310	Franklin Township Com Sch Corp	\$ 46,171,056.00	\$5,125,459	\$5,698,000	\$714,650	\$218,000	\$57,927,165.00
5245	Frankton-Lapel Community Schs	\$ 15,401,630.00	\$1,721,544	\$1,415,400	\$204,750	\$81,400	\$18,824,724.00
7605	Fremont Community Schools	\$ 4,699,327.00	\$663,208	\$435,550	\$38,700	\$25,400	\$5,862,185.00
8525	Frontier School Corporation	\$ 3,406,416.00	\$239,306	\$384,500	\$153,500	\$25,000	\$4,208,722.00
1820	Garrett-Keyser-Butler Com	\$ 9,073,126.00	\$1,386,505	\$918,000	\$238,050	\$35,000	\$11,650,681.00
4690	Gary Community School Corp	\$ 30,037,008.00	\$12,385,071	\$3,579,350	\$358,850	\$39,800	\$46,400,079.00
9535	Gary Lighthouse Charter School	\$ 7,642,176.00	\$3,063,900	\$533,000	\$3,150	\$19,200	\$11,261,426.00
9885	Gary Middle College	\$ 763,200.00	\$221,152	\$45,700	\$0	\$0	\$1,030,052.00
9665	Geist Montessori Academy	\$ 1,902,912.00	\$111,183	\$268,400	\$0	\$0	\$2,282,495.00
2315	Goshen Community Schools	\$ 33,038,012.00	\$6,949,087	\$3,131,600	\$407,450	\$130,400	\$43,656,549.00
1010	Greater Clark County Schools	\$ 52,135,464.00	\$8,848,273	\$5,802,700	\$1,144,800	\$227,600	\$68,158,837.00
2120	Greater Jasper Con Schs	\$ 16,042,464.00	\$1,121,427	\$1,507,950	\$525,150	\$139,400	\$19,336,391.00
6755	Greencastle Community Sch Corp	\$ 9,426,842.00	\$1,477,928	\$1,070,050	\$297,950	\$55,400	\$12,328,170.00
3125	Greenfield-Central Com Schools	\$ 22,820,851.00	\$2,677,817	\$2,820,350	\$477,450	\$119,800	\$28,916,268.00
1730	Greensburg Community Schools	\$ 11,242,521.00	\$1,990,156	\$1,367,350	\$295,050	\$65,600	\$14,960,677.00
4245	Greenwood Community Sch Corp	\$ 19,741,440.00	\$2,989,307	\$2,306,850	\$368,100	\$103,800	\$25,509,497.00
4700	Griffith Public Schools	\$ 12,333,312.00	\$1,976,505	\$1,048,600	\$291,000	\$49,600	\$15,699,017.00
7610	Hamilton Community Schools	\$ 1,666,320.00	\$191,355	\$189,050	\$42,200	\$12,400	\$2,101,325.00
3025	Hamilton Heights School Corp	\$ 11,523,862.00	\$1,019,572	\$1,190,500	\$215,750	\$64,400	\$14,014,084.00
3005	Hamilton Southeastern Schools	\$ 107,507,048.00	\$3,873,465	\$9,281,700	\$1,174,950	\$814,000	\$122,651,163.00
9705	Hammond Academy of Science & Tech	\$ 2,775,504.00	\$501,549	\$84,900	\$32,250	\$24,000	\$3,418,203.00
4580	Hanover Community School Corp	\$ 11,130,000.00	\$859,315	\$851,300	\$314,300	\$55,000	\$13,209,915.00
9990	Heritage Inst of Arts and Tech	\$ 826,800.00	\$229,288	\$45,900	\$0	\$0	\$1,101,988.00
9650	Herron Charter	\$ 4,238,304.00	\$418,615	\$436,100	\$0	\$128,400	\$5,221,419.00
9865	Hoosier Acad Virtual Charter	\$ 14,474,851.00	\$2,852,645	\$1,633,000	\$0	\$11,800	\$18,972,296.00
9805	Hoosier Academy - Indianapolis	\$ 1,162,608.00	\$116,366	\$160,300	\$0	\$0	\$1,439,274.00
9655	Hope Academy	\$ 162,816.00	\$10,985	\$39,800	\$0	\$0	\$213,601.00
3625	Huntington Co Com Sch Corp	\$ 26,230,472.00	\$4,022,985	\$2,677,600	\$713,250	\$92,400	\$33,736,707.00
9625	IN Acad for Sci Math Humanities	\$ 1,656,144.00	\$77,524	\$23,700	\$0	\$142,400	\$1,899,768.00
9490	Indiana College Preparatory School	\$ 1,170,240.00	\$476,906	\$78,700	\$0	\$0	\$1,725,846.00
9905	Indiana Connections Academy	\$ 18,623,607.00	\$3,091,653	\$3,118,200	\$0	\$30,000	\$24,863,460.00
9375	Indiana Math and Science Acad South	\$ 1,017,600.00	\$431,050	\$70,900	\$0	\$0	\$1,519,550.00
9785	Indiana Math and Science Academy	\$ 2,977,752.00	\$976,987	\$153,200	\$0	\$0	\$4,107,939.00
9895	Indiana Math Science Academy North	\$ 2,811,120.00	\$909,216	\$275,700	\$0	\$13,000	\$4,009,036.00
9890	Indiana Virtual School	\$ 15,111,360.00	\$4,216,014	\$743,500	\$0	\$0	\$20,070,874.00
9780	Indianapolis Acad of Excel -Chlng Fnd Aca	\$ 480,816.00	\$205,745	\$62,700	\$0	\$0	\$749,261.00
9770	Indianapolis Lighthouse East	\$ 1,396,656.00	\$652,138	\$211,300	\$0	\$0	\$2,260,094.00

			FY2017		FY2017 Career		
		FY2017 Basic	Complexity	FY2017 Special	and Technical	FY2017 Honors	FY2017 State
Corp	Corp Name	Grant	Grant	Education Grant	Education Grant	Grant	Tuition Support
9670	Indianapolis Metropolitan High School \$	1,373,760.00	\$549,620	\$194,200	\$73,150	\$1,000	\$2,191,730.00
5385	Indianapolis Public Schools \$	152,675,616.00	\$56,527,487	\$19,620,550	\$990,350	\$216,200	\$230,030,203.00
9575	Indpls Lighthouse Charter School \$	4,597,008.00	\$1,943,112	\$183,450	\$89,750	\$14,000	\$6,827,320.00
9120	Insight School of Indiana \$	3,232,916.00	\$734,819	\$439,900	\$0	\$0	\$4,407,635.00
9735	Inspire Academy \$	886,584.00	\$285,950	\$138,200	\$0	\$0	\$1,310,734.00
9330	Irvington Community School \$	5,189,760.00	\$1,022,652	\$486,000	\$0	\$13,400	\$6,711,812.00
6900	Jac-Cen-Del Community Sch Corp \$	4,340,064.00	\$627,296	\$464,850	\$151,850	\$25,400	\$5,609,460.00
3945	Jay School Corp \$	17,139,386.00	\$2,840,866	\$2,640,450	\$994,900	\$91,000	\$23,706,602.00
4015	Jennings County Schools \$	21,907,300.00	\$4,429,641	\$2,756,000	\$500,450	\$92,200	\$29,685,591.00
7150	John Glenn School Corporation \$	9,649,392.00	\$1,255,084	\$743,850	\$225,100	\$63,200	\$11,936,626.00
9495	Joshua Academy \$	847,152.00	\$307,820	\$15,700	\$0	\$0	\$1,170,672.00
3785	Kankakee Valley School Corp \$	17,250,864.00	\$1,996,631	\$1,823,050	\$597,700	\$95,600	\$21,763,845.00
9400	KIPP Indpls College Preparatory \$	1,551,840.00	\$647,960	\$206,800	\$0	\$0	\$2,406,600.00
9410	KIPP Indy Unite Elementary \$	1,523,856.00	\$681,428	\$52,900	\$0	\$0	\$2,258,184.00
7525	Knox Community School Corp \$	9,560,352.00	\$2,012,221	\$687,250	\$401,950	\$40,400	\$12,702,173.00
3500	Kokomo School Corporation \$	29,584,558.00	\$8,027,369	\$3,590,100	\$873,100	\$92,000	\$42,167,127.00
7855	Lafayette School Corporation \$	36,883,624.00	\$8,899,624	\$5,393,550	\$593,150	\$94,000	\$51,863,948.00
4615	Lake Central School Corp \$	47,836,104.00	\$2,741,644	\$4,302,500	\$926,900	\$308,000	\$56,115,148.00
4650	Lake Ridge Schools \$	9,583,248.00	\$3,612,817	\$978,700	\$1,148,150	\$23,000	\$15,345,915.00
4680	Lake Station Community Schools \$	6,599,136.00	\$1,878,264	\$703,250	\$153,950	\$17,400	\$9,352,000.00
4535	Lakeland School Corporation \$	10,188,720.00	\$1,525,084	\$1,212,600	\$306,700	\$50,000	\$13,283,104.00
3160	Lanesville Community School Corp \$	3,803,331.00	\$200,788	\$272,650	\$175,100	\$21,000	\$4,472,869.00
4945	LaPorte Community School Corp \$	31,349,712.00	\$5,715,222	\$3,122,300	\$572,700	\$154,000	\$40,913,934.00
1620	Lawrenceburg Com School Corp \$	10,135,296.00	\$1,711,666	\$941,800	\$172,950	\$50,800	\$13,012,512.00
0665	Lebanon Community School Corp \$	17,566,905.00	\$2,399,774	\$2,407,250	\$468,050	\$91,400	\$22,933,379.00
1895	Liberty-Perry Com School Corp \$	6,113,232.00	\$1,060,480	\$568,050	\$89,450	\$31,800	\$7,863,012.00
2950	Linton-Stockton School Corp \$	7,185,528.00	\$1,275,982	\$465,400	\$175,350	\$21,200	\$9,123,460.00
0875	Logansport Community Sch Corp \$	20,966,147.00	\$4,374,953	\$1,909,900	\$877,050	\$98,200	\$28,226,250.00
5525	Loogootee Community Sch Corp \$	4,106,016.00	\$514,930	\$416,050	\$98,150	\$34,400	\$5,169,546.00
8445	MSDBluffton-Harrison\$	7,930,029.00	\$1,188,102	\$810,600	\$142,700	\$39,400	\$10,110,831.00
6460	M S D Boone Township \$	5,869,008.00	\$589,889	\$699,900	\$141,300	\$29,800	\$7,329,897.00
5300	M S D Decatur Township \$	32,491,968.00	\$6,800,387	\$3,557,250	\$427,250	\$90,000	\$43,366,855.00
5330	M S D Lawrence Township \$	78,964,132.00	\$16,318,012	\$8,514,100	\$2,197,950	\$314,600	\$106,308,794.00
5925	M S D Martinsville Schools \$	23,300,496.00	\$3,907,458	\$2,442,750	\$772,800	\$78,200	\$30,501,704.00
6590	M S D Mount Vernon \$	10,411,676.00	\$1,509,939	\$1,518,250	\$214,600	\$51,000	\$13,705,465.00
6600	M S D North Posey Co Schools \$	7,116,230.00	\$698,406	\$880,500	\$221,000	\$44,400	\$8,960,536.00
4860	MSD of New Durham Township \$	4,505,424.00	\$568,783	\$355,100	\$135,650	\$24,000	\$5,588,957.00
5340	M S D Perry Township \$, ,	\$16,904,044	\$8,761,150	\$1,034,000	\$269,400	\$107,441,445.00
5350	M S D Pike Township \$	57,097,536.00	\$12,462,480	\$5,135,450	\$1,018,850	\$144,200	\$75,858,516.00
2960	M S D Shakamak Schools \$	4,167,072.00	\$783,742	\$283,650	\$87,600	\$16,400	\$5,338,464.00
0125	M S D Southwest Allen County Schools \$, -,	\$1,611,404	\$2,700,600	\$649,050	\$265,400	\$41,652,718.00
7615	M S D Steuben County \$,,	\$2,044,433	\$1,531,900	\$248,350	\$85,800	\$18,014,419.00
8050	M S D Wabash County Schools \$	10,471,104.00	\$1,383,820	\$920,700	\$355,550	\$48,800	\$13,179,974.00
8115	MSD Warren County \$	6,319,296.00	\$813,163	\$620,350	\$204,350	\$24,000	\$7,981,159.00
5360	M S D Warren Township \$	61,043,280.00	\$16,707,719	\$7,397,900	\$1,755,100	\$133,200	\$87,037,199.00

			FY2017		FY2017 Career		
		FY2017 Basic	Complexity	FY2017 Special	and Technical	FY2017 Honors	FY2017 State
Corp	Name	Grant	Grant	Education Grant		Grant	Tuition Support
5370 M S D Washington Toy		57,917,162.00	\$11,473,130	\$6,923,550	\$979,750	\$293,200	\$77,586,792.00
5375 M S D Wayne Toy	1 .	82,035,046.00	\$22,264,904	\$9,756,250	\$1,984,100	\$371,000	\$116,411,300.00
5615 Maconaguah Schoo		11,481,072.00	\$2,230,414	\$1,145,000	\$164,350	\$30,400	\$15,051,236.00
3995 Madison Consolidated S	1 .	14,037,360.00	\$2,448,758	\$1,549,300	\$406,050	\$72,800	\$18,514,268.00
2825 Madison-Grant United Sc		6,031,824.00	\$932,241	\$637,650	\$118,200	\$35,000	\$7,754,915.00
8045 Manchester Community S	1 .	8,073,384.00	\$1,238,776	\$763,200	\$267,600	\$30,000	\$10,372,960.00
9915 Marion Ac		1,037,952.00	\$360,978	\$370,800	\$0	\$1,000	\$1,770,730.00
2865 Marion Community S		18,334,608.00	\$5,779,545	\$2,058,550	\$538,800	\$61,000	\$26,772,503.00
9955 Mays Community Ac		900,576.00	\$119,831	\$185,800	\$0	\$0	\$1,206,207.00
3640 Medora Community School		997,248.00	\$248,949	\$109,450	\$31,050	\$7,800	\$1,394,497.00
4600 Merrillville Community	-	33,222,274.00	\$6,809,913	\$3,152,900	\$1,002,950	\$93,800	\$44,281,837.00
4925 Michigan City Area S	Schools \$	28,174,800.00	\$8,562,027	\$3,630,950	\$597,450	\$71,200	\$41,036,427.00
2275 Middlebury Community S		23,172,558.00	\$1,623,081	\$1,785,750	\$409,450	\$124,400	\$27,115,239.00
6910 Milan Community S		5,851,200.00	\$792,396	\$596,350	\$179,750	\$26,800	\$7,446,496.00
3335 Mill Creek Community Sc.	h Corp \$	7,621,824.00	\$750,154	\$763,750	\$107,250	\$65,400	\$9,308,378.00
2855 Mississinewa Community School	ol Corp \$	12,267,168.00	\$2,712,496	\$1,553,850	\$172,800	\$62,800	\$16,769,114.00
5085 Mitchell Community S		8,003,424.00	\$1,456,283	\$1,008,550	\$63,900	\$41,600	\$10,573,757.00
6820 Monroe Central School	ol Corp \$	5,283,888.00	\$900,806	\$470,450	\$141,400	\$22,400	\$6,818,944.00
5740 Monroe County Com Sc.		54,870,264.00	\$7,083,527	\$6,030,950	\$785,950	\$375,600	\$69,146,291.00
5900 Monroe-Gregg School I	District \$	7,746,480.00	\$832,472	\$926,950	\$152,400	\$36,400	\$9,694,702.00
5930 Mooresville Con Schoo	ol Corp \$	22,560,192.00	\$3,031,658	\$2,222,200	\$639,050	\$118,200	\$28,571,300.00
3135 Mt Vernon Community Sc	h Corp \$	19,476,864.00	\$1,414,332	\$1,900,500	\$252,250	\$114,800	\$23,158,746.00
1970 Muncie Community S	Schools \$	28,424,112.00	\$9,347,555	\$3,923,100	\$399,600	\$84,400	\$42,178,767.00
9730 Neighbors New Vista High	School \$	1,246,560.00	\$268,268	\$106,900	\$0	\$0	\$1,621,728.00
8305 Nettle Creek School	ol Corp \$	5,583,317.00	\$716,120	\$622,250	\$160,300	\$37,000	\$7,118,987.00
2400 New Albany-Floyd Co C	on Sch \$	57,664,289.00	\$8,727,730	\$6,610,800	\$1,113,350	\$331,000	\$74,447,169.00
3445 New Castle Community Sc	h Corp \$	16,431,696.00	\$3,864,226	\$1,922,350	\$345,250	\$66,200	\$22,629,722.00
9340 New Community	School \$	373,968.00	\$60,191	\$50,250	\$0	\$0	\$484,409.00
4805 New Prairie United School	ol Corp \$	15,447,168.00	\$1,805,054	\$1,491,050	\$429,600	\$61,400	\$19,234,272.00
9930 Nexus Academy of Indian	napolis \$	564,768.00	\$108,107	\$86,000	\$0	\$2,000	\$760,875.00
4255 Nineveh-Hensley-Jackson	United \$	9,153,312.00	\$927,618	\$840,550	\$285,650	\$48,200	\$11,255,330.00
3070 Noblesville S	Schools \$	52,131,648.00	\$3,731,183	\$6,116,400	\$838,800	\$251,600	\$63,069,631.00
0025 North Adams Community S	Schools \$	8,904,000.00	\$1,425,060	\$887,300	\$306,050	\$79,200	\$11,601,610.00
6375 North Central Parke Con Sci	h Corp \$	6,199,728.00	\$1,160,000	\$779,600	\$251,500	\$29,200	\$8,420,028.00
1375 North Daviess Com S	Schools \$	5,960,592.00	\$757,878	\$518,050	\$107,100	\$30,200	\$7,373,820.00
North Gibson School	ol Corp \$	10,251,760.00	\$1,840,441	\$1,747,650	\$136,450	\$57,800	\$14,034,101.00
3180 North Harrison Com Schoo	ol Corp \$	11,240,588.00	\$1,648,133	\$1,258,450	\$317,200	\$44,200	\$14,508,571.00
7515 North Judson-San Pierre Sc	h Corp \$	5,274,984.00	\$995,414	\$631,450	\$171,950	\$20,000	\$7,093,798.00
4315 North Knox School	ol Corp \$	6,755,592.00	\$1,178,485	\$572,300	\$130,900	\$25,000	\$8,662,277.00
5075 North Lawrence Com S	Schools \$	24,762,177.00	\$4,001,029	\$3,213,950	\$631,550	\$119,600	\$32,728,306.00
North Miami Community S	Schools \$	4,637,712.00	\$550,318	\$487,450	\$154,200	\$16,400	\$5,846,080.00
North Montgomery Com Sci		9,580,704.00	\$1,090,219	\$1,139,400	\$273,500	\$56,800	\$12,140,623.00
5945 North Newton School	ol Corp \$	7,095,216.00	\$976,164	\$683,900	\$235,000	\$23,400	\$9,013,680.00
North Putnam Community S	Schools \$	7,293,648.00	\$1,074,494	\$952,300	\$271,900	\$39,000	\$9,631,342.00
7385 North Spencer County Sc	h Corp \$	9,738,432.00	\$717,998	\$1,043,050	\$231,550	\$51,000	\$11,782,030.00

			FY2017		FY2017 Career		
		FY2017 Basic	Complexity	FY2017 Special	and Technical	FY2017 Honors	FY2017 State
Corp	Corp Name	Grant	Grant	Education Grant	Education Grant	Grant	Tuition Support
8010	North Vermillion Com Sch Corp \$	3,805,824.00	\$576,551	\$329,500	\$146,600	\$31,000	\$4,889,475.00
3295	North West Hendricks Schools \$	9,527,280.00	\$544,055	\$870,450	\$215,100	\$70,400	\$11,227,285.00
8515	North White School Corp \$	4,373,136.00	\$791,161	\$374,900	\$77,400	\$15,000	\$5,631,597.00
2040	Northeast Dubois Co Sch Corp \$	4,309,536.00	\$295,255	\$709,000	\$119,350	\$24,000	\$5,457,141.00
7645	Northeast School Corp \$	4,380,768.00	\$771,215	\$431,800	\$125,250	\$22,000	\$5,731,033.00
8375	Northeastern Wayne Schools \$	6,573,696.00	\$800,174	\$606,200	\$84,050	\$27,400	\$8,091,520.00
8435	Northern Wells Com Schools \$	12,283,526.00	\$1,043,207	\$1,111,600	\$243,850	\$75,000	\$14,757,183.00
0225	Northwest Allen County Schools \$	37,238,970.00	\$1,538,596	\$2,929,600	\$883,750	\$232,400	\$42,823,316.00
7350	Northwestern Con School Corp \$	7,286,016.00	\$822,513	\$711,900	\$180,200	\$57,400	\$9,058,029.00
3470	Northwestern School Corp \$	9,239,808.00	\$856,044	\$701,300	\$116,100	\$54,400	\$10,967,652.00
5625	Oak Hill United School Corp \$	8,591,826.00	\$1,137,252	\$749,400	\$157,550	\$27,400	\$10,663,428.00
9640	Options Charter Sch - Noblesville \$	1,078,656.00	\$153,655	\$485,400	\$1,500	\$0	\$1,719,211.00
9325	Options Charter School - Carmel \$	946,368.00	\$116,642	\$261,600	\$7,600	\$0	\$1,332,210.00
7495	Oregon-Davis School Corp \$	2,976,480.00	\$563,543	\$222,900	\$108,350	\$16,800	\$3,888,073.00
6145	Orleans Community Schools \$	4,095,840.00	\$668,633	\$406,050	\$73,800	\$27,400	\$5,271,723.00
6155	Paoli Community School Corp \$	7,301,280.00	\$1,548,422	\$877,800	\$307,250	\$28,800	\$10,063,552.00
9680	Paramount School of Excellence Inc \$	3,434,400.00	\$1,364,020	\$328,600	\$0	\$0	\$5,127,020.00
7175	Penn-Harris-Madison Sch Corp \$	54,501,766.00	\$4,435,338	\$5,046,900	\$1,579,350	\$404,400	\$65,967,754.00
6325	Perry Central Com Schools Corp \$	6,133,584.00	\$657,432	\$603,600	\$289,200	\$46,400	\$7,730,216.00
5635	Peru Community Schools \$	10,316,989.00	\$2,424,067	\$1,047,500	\$289,550	\$46,600	\$14,124,706.00
9925	Phalen Ldrshp Acad - IN Inc \$	1,493,328.00	\$546,770	\$43,100	\$0	\$0	\$2,083,198.00
6445	Pike County School Corp \$	9,298,320.00	\$1,349,133	\$1,246,300	\$389,500	\$32,800	\$12,316,053.00
0775	Pioneer Regional School Corp \$	4,683,504.00	\$553,147	\$303,200	\$98,150	\$25,000	\$5,663,001.00
3330	Plainfield Community Sch Corp \$	27,139,392.00	\$2,435,131	\$2,699,050	\$517,900	\$201,800	\$32,993,273.00
5485	Plymouth Community School Corp \$	18,292,251.00	\$2,755,881	\$1,537,450	\$620,550	\$61,200	\$23,267,332.00
6550	Portage Township Schools \$	39,007,152.00	\$6,915,873	\$4,463,150	\$752,850	\$145,600	\$51,284,625.00
6520	Porter Township School Corp \$	6,863,712.00	\$383,359	\$811,150	\$164,100	\$33,000	\$8,255,321.00
4515	Prairie Heights Com Sch Corp \$	6,494,832.00	\$794,634	\$828,850	\$206,100	\$40,400	\$8,364,816.00
6825	Randolph Central School Corp \$	7,598,928.00	\$1,458,268	\$836,550	\$93,300	\$25,000	\$10,012,046.00
6835	Randolph Eastern School Corp \$	4,350,240.00	\$932,566	\$392,550	\$129,550	\$14,000	\$5,818,906.00
6805	Randolph Southern School Corp \$	2,633,040.00	\$479,288	\$217,700	\$53,000	\$10,000	\$3,393,028.00
9690	Renaissance Academy Charter \$	1,246,560.00	\$118,785	\$62,400	\$0	\$0	\$1,427,745.00
3815	Rensselaer Central School Corp \$	8,032,298.00	\$1,255,947	\$975,550	\$288,200	\$58,400	\$10,610,395.00
5705	Richland-Bean Blossom C S C \$	13,867,344.00	\$1,767,051	\$1,578,050	\$181,800	\$64,000	\$17,458,245.00
8385	Richmond Community Schools \$	23,839,824.00	\$6,956,140	\$3,541,200	\$526,550	\$86,400	\$34,950,114.00
6080	Rising Sun-Ohio Co Com \$	3,953,376.00	\$461,693	\$401,800	\$54,500	\$17,000	\$4,888,369.00
4590	River Forest Community Sch Corp \$	7,876,224.00	\$2,344,741	\$663,950	\$99,450	\$16,200	\$11,000,565.00
2645	Rochester Community Sch Corp \$	9,271,964.00	\$1,527,178	\$935,850	\$331,750	\$65,600	\$12,132,342.00
9875	Rock Creek Community Academy \$	2,523,648.00	\$186,064	\$420,800	\$11,400	\$8,400	\$3,150,312.00
1180	Rossville Con School District \$	5,067,648.00	\$371,518	\$300,100	\$132,650	\$33,000	\$5,904,916.00
9465	Rural Community Schools Inc \$	862,416.00	\$191,715	\$244,700	\$0	\$0	\$1,298,831.00
6995	Rush County Schools \$	10,613,568.00	\$1,681,691	\$1,055,600	\$284,350	\$56,600	\$13,691,809.00
8205	Salem Community Schools \$	9,748,302.00	\$1,735,132	\$1,320,700	\$196,650	\$35,000	\$13,035,784.00
4670	School City of East Chicago \$	22,494,048.00	\$9,691,098	\$2,902,300	\$269,100	\$20,600	\$35,377,146.00
4710	School City of Hammond \$	66,754,560.00	\$21,372,480	\$7,075,500	\$770,500	\$148,000	\$96,121,040.00
	······································	-,,	7 /- :) ====	1 . / /	, ,	, 3,000	1 / / - 2122

			FY2017		FY2017 Career		
		FY2017 Basic	Complexity	FY2017 Special	and Technical	FY2017 Honors	FY2017 State
Corp	Corp Name	Grant	Grant	Education Grant	Education Grant	Grant	Tuition Support
4730	School City of Hobart \$	20,272,728.00	\$2,851,211	\$1,937,750	\$899,750	\$96,600	\$26,058,039.00
7200	School City of Mishawaka \$	25,999,680.00	\$5,790,601	\$3,154,250	\$711,000	\$83,200	\$35,738,731.00
4720	School Town of Highland \$	16,146,768.00	\$1,791,345	\$1,288,000	\$343,600	\$81,800	\$19,651,513.00
4740	School Town of Munster \$	20,123,065.00	\$976,966	\$1,652,350	\$336,200	\$192,400	\$23,280,981.00
5400	School Town of Speedway \$	9,155,856.00	\$1,836,660	\$1,010,650	\$142,000	\$36,400	\$12,181,566.00
7230	Scott County School District 1 \$	5,914,800.00	\$1,460,914	\$713,600	\$53,900	\$24,400	\$8,167,614.00
7255	Scott County School District 2 \$	13,620,576.00	\$2,474,592	\$1,522,100	\$259,800	\$55,800	\$17,932,868.00
9485	SE Neighborhood Sch of Excellence \$	2,775,504.00	\$1,070,282	\$172,400	\$0	\$0	\$4,018,186.00
9985	Seven Oaks Classical School \$	831,888.00	\$97,036	\$89,100	\$0	\$0	\$1,018,024.00
3675	Seymour Community Schools \$	23,636,304.00	\$3,889,816	\$2,765,500	\$546,450	\$94,800	\$30,932,870.00
7285	Shelby Eastern Schools \$	5,978,400.00	\$779,683	\$676,750	\$138,050	\$18,000	\$7,590,883.00
7365	Shelbyville Central Schools \$	19,880,088.00	\$3,577,244	\$2,134,500	\$576,900	\$96,400	\$26,265,132.00
3435	Shenandoah School Corporation \$	7,123,200.00	\$1,005,284	\$595,750	\$256,800	\$28,800	\$9,009,834.00
3055	Sheridan Community Schools \$	5,248,272.00	\$590,286	\$715,200	\$85,100	\$26,800	\$6,665,658.00
5520	Shoals Community School Corp \$	2,933,232.00	\$594,522	\$469,500	\$40,400	\$11,000	\$4,048,654.00
9315	Signature School Inc \$	1,816,416.00	\$389,387	\$8,800	\$0	\$67,400	\$2,282,003.00
9760	Smith Academy for Excellence \$	371,424.00	\$116,308	\$39,100	\$0	\$0	\$526,832.00
8625	Smith-Green Community Schools \$	6,059,808.00	\$475,448	\$540,750	\$137,600	\$28,000	\$7,241,606.00
0035	South Adams Schools \$	6,410,651.00	\$848,101	\$595,800	\$159,150	\$26,400	\$8,040,102.00
7205	South Bend Community Sch Corp \$	87,305,348.00	\$24,545,364	\$11,630,800	\$1,610,900	\$309,600	\$125,402,012.00
4940	South Central Com School Corp \$	4,767,456.00	\$419,476	\$436,150	\$180,000	\$29,800	\$5,832,882.00
1600	South Dearborn Com School Corp \$	12,686,928.00	\$2,182,286	\$1,478,250	\$288,900	\$56,600	\$16,692,964.00
2765	South Gibson School Corp \$	10,006,468.00	\$789,976	\$1,076,400	\$160,150	\$57,000	\$12,089,994.00
3190	South Harrison Com Schools \$	15,291,424.00	\$2,336,751	\$1,684,700	\$458,100	\$60,200	\$19,831,175.00
3415	South Henry School Corp \$	4,228,128.00	\$655,825	\$330,950	\$210,100	\$27,400	\$5,452,403.00
4325	South Knox School Corp \$	6,347,280.00	\$550,984	\$419,700	\$137,650	\$31,400	\$7,487,014.00
5255	South Madison Com Sch Corp \$	22,837,488.00	\$2,370,018	\$2,494,650	\$321,600	\$87,400	\$28,111,156.00
5845	South Montgomery Com Sch Corp \$	8,530,032.00	\$1,119,583	\$980,600	\$287,100	\$26,000	\$10,943,315.00
5995	South Newton School Corp \$	4,350,240.00	\$831,505	\$509,600	\$131,900	\$26,000	\$5,849,245.00
6705	South Putnam Community Schools \$	5,804,721.00	\$763,490	\$651,450	\$224,900	\$21,000	\$7,465,561.00
6865	South Ripley Com Sch Corp \$	5,805,408.00	\$1,014,350	\$602,200	\$228,350	\$33,200	\$7,683,508.00
7445	South Spencer County Sch Corp \$	6,092,448.00	\$932,284	\$710,750	\$182,350	\$39,400	\$7,957,232.00
8020	South Vermillion Com Sch Corp \$	8,631,792.00	\$1,534,603	\$942,550	\$292,850	\$29,400	\$11,431,195.00
2100	Southeast Dubois Co Sch Corp \$	6,358,220.00	\$305,590	\$569,900	\$215,200	\$46,000	\$7,494,910.00
2455	Southeast Fountain School Corp \$	5,413,632.00	\$959,452	\$487,050	\$176,850	\$33,400	\$7,070,384.00
0815	Southeastern School Corp \$	6,774,672.00	\$857,139	\$485,800	\$130,650	\$46,000	\$8,294,261.00
3115	Southern Hancock Co Com Sch Corp \$	17,484,912.00	\$1,067,790	\$1,591,150	\$336,650	\$143,400	\$20,623,902.00
8425	Southern Wells Com Schools \$	4,251,024.00	\$471,615	\$287,900	\$103,800	\$20,200	\$5,134,539.00
2110	Southwest Dubois Co Sch Corp \$	8,797,152.00	\$1,006,572	\$861,600	\$171,850	\$38,400	\$10,875,574.00
6260	Southwest Parke Com Sch Corp \$	5,171,952.00	\$1,142,170	\$613,050	\$284,050	\$43,000	\$7,254,222.00
7715	Southwest School Corp \$	8,652,144.00	\$1,471,426	\$738,500	\$263,250	\$46,200	\$11,171,520.00
7360	Southwestern Con Sch Shelby Co \$	2,961,216.00	\$351,796	\$251,550	\$90,300	\$21,000	\$3,675,862.00
4000	Southwestern-Jefferson Co Con \$	6,716,160.00	\$1,296,807	\$742,650	\$125,150	\$30,000	\$8,910,767.00
6195	Spencer-Owen Community Schools \$	12,638,235.00	\$2,376,996	\$1,666,500	\$480,500	\$53,600	\$17,215,831.00
6160	Springs Valley Com School Corp \$	4,319,712.00	\$748,445	\$473,750	\$137,800	\$19,000	\$5,698,707.00

			FY2017		FY2017 Career		
		FY2017 Basic	Complexity	FY2017 Special	and Technical	FY2017 Honors	FY2017 State
Corp	Corp Name	Grant	t Grant	Education Grant	Education Grant	Grant	Tuition Support
9980	Steel City Academy/Global Leadership Acad	\$ 742,848.00	\$295,755	\$75,300	\$0	\$0	\$1,113,903.00
9960	Success Academy Primary School	\$ 2,432,064.00	\$897,417	\$225,600	\$0	\$0	\$3,555,081.00
1560	Sunman-Dearborn Com Sch Corp	\$ 19,298,784.00	\$1,291,327	\$1,839,100	\$477,000	\$160,600	\$23,066,811.00
7775	Switzerland County School Corp	\$ 7,536,600.00	\$1,406,462	\$944,250	\$262,600	\$21,400	\$10,171,312.00
3460	Taylor Community School Corp	\$ 6,268,416.00	\$1,299,735	\$739,900	\$92,750	\$30,400	\$8,431,201.00
6350	Tell City-Troy Twp School Corp	\$ 7,463,434.00	\$1,217,356	\$923,250	\$263,250	\$28,400	\$9,895,690.00
9460	Thea Bowman Leadership Academy	\$ 5,902,080.00	\$1,959,019	\$337,900	\$16,200	\$29,400	\$8,244,599.00
9740	Thurgood Marshall Leadership Academy	\$ 795,000.00	\$344,996	\$0	\$0	\$0	\$1,139,996.00
9350	Timothy L Johnson Academy	\$ 1,564,560.00	\$774,719	\$84,000	\$0	\$0	\$2,423,279.00
9940	Tindley Collegiate Academy	\$ 1,355,952.00	\$304,165	\$79,600	\$0	\$0	\$1,739,717.00
9425	Tindley Genesis Academy	\$ 1,071,024.00	\$425,669	\$57,250	\$0	\$0	\$1,553,943.00
9745	Tindley Preparatory Academy	\$ 948,912.00	\$217,280	\$92,600	\$0	\$0	\$1,258,792.00
9945	Tindley Renaissance Academy	\$ 2,704,272.00	\$715,713	\$121,050	\$0	\$0	\$3,541,035.00
9430	Tindley Summit Academy	\$ 1,488,240.00	\$482,695	\$78,800	\$0	\$0	\$2,049,735.00
7865	Tippecanoe School Corp	\$ 67,388,753.00	\$7,326,276	\$7,886,050	\$975,050	\$258,600	\$83,834,729.00
4445	Tippecanoe Valley School Corp	\$ 9,309,667.00	\$1,481,569	\$1,069,750	\$226,900	\$40,400	\$12,128,286.00
7945	Tipton Community School Corp	\$ 8,311,248.00	\$1,100,113	\$647,450	\$200,950	\$30,000	\$10,289,761.00
7935	Tri-Central Community Schools	\$ 3,922,848.00	\$473,410	\$342,150	\$79,750	\$23,000	\$4,841,158.00
8535	Tri-County School Corp	\$ 3,657,916.00	\$438,382	\$411,300	\$178,550	\$17,800	\$4,703,948.00
4645	Tri-Creek School Corp	\$ 16,765,010.00	\$1,327,032	\$1,294,350	\$856,500	\$88,000	\$20,330,892.00
5495	Triton School Corporation	\$ 4,604,640.00	\$566,892	\$312,500	\$95,900	\$21,200	\$5,601,132.00
4915	Tri-Township Cons School Corp	\$ 1,938,630.00	\$221,681	\$180,150	\$37,650	\$12,400	\$2,390,511.00
8565	Twin Lakes School Corp	\$ 11,936,448.00	\$1,614,846	\$1,015,800	\$446,050	\$64,400	\$15,077,544.00
7950	Union Co-Clg Corner Joint Sch Dist	\$ 7,143,552.00	\$1,030,522	\$666,150	\$159,100	\$45,800	\$9,045,124.00
6795	Union School Corporation	\$ 1,371,216.00	\$293,089	\$149,850	\$33,000	\$7,000	\$1,854,155.00
6530	Union Township School Corp	\$ 7,459,008.00	\$558,766	\$753,050	\$134,950	\$68,000	\$8,973,774.00
7215	Union-North United School Corp	\$ 5,751,984.00	\$840,572	\$499,550	\$126,800	\$21,000	\$7,239,906.00
6560	Valparaiso Community Schools	\$ 31,778,707.00	\$3,140,958	\$3,429,950	\$430,750	\$223,600	\$39,003,965.00
9360	Veritas Academy	\$ 419,760.00	\$122,509	\$31,500	\$0	\$0	\$573,769.00
8030	Vigo County School Corp	\$ 74,048,208.00	\$15,832,607	\$8,758,550	\$2,052,800	\$351,200	\$101,043,365.00
4335	Vincennes Community Sch Corp	\$ 13,605,312.00	\$3,037,718	\$1,411,000	\$143,500	\$49,200	\$18,246,730.00
9935	Vision Academy	\$ 2,198,016.00	\$887,954	\$193,200	\$0	\$0	\$3,279,170.00
8060	Wabash City Schools	\$ 7,570,944.00	\$1,440,265	\$991,700	\$209,350	\$25,800	\$10,238,059.00
2285	Wa-Nee Community Schools	\$ 15,479,222.00	\$1,254,310	\$1,384,650	\$539,750	\$100,800	\$18,758,732.00
8130	Warrick County School Corp	\$ 51,790,752.00	\$4,729,876	\$5,862,400	\$763,950	\$207,800	\$63,354,778.00
4415	Warsaw Community Schools	\$ 35,412,836.00	\$4,716,979	\$3,701,050	\$1,141,650	\$225,800	\$45,198,315.00
1405	Washington Com Schools	\$ 13,155,278.00	\$2,773,441	\$1,783,750	\$284,900	\$44,400	\$18,041,769.00
4345	Wawasee Community School Corp	\$ 15,480,342.00	\$1,905,835	\$1,726,750	\$602,150	\$70,800	\$19,785,877.00
1885	Wes-Del Community Schools	\$ 4,225,584.00	\$658,661	\$351,450	\$62,150	\$20,000	\$5,317,845.00
6630	West Central School Corp	\$ 4,144,176.00	\$664,999	\$434,200	\$178,600	\$20,800	\$5,442,775.00
0940	West Clark Community Schools	\$ 23,788,130.00	\$2,198,953	\$2,533,500	\$537,400	\$146,600	\$29,204,583.00
7875	West Lafayette Com School Corp	\$ 11,507,784.00	\$521,876	\$993,750	\$88,150	\$110,400	\$13,221,960.00
6065	West Noble School Corporation	\$ 12,094,176.00	\$2,407,569	\$958,500	\$247,100	\$42,400	\$15,749,745.00
8220	West Washington School Corp	\$ 4,034,784.00	\$771,208	\$462,200	\$159,100	\$19,800	\$5,447,092.00
0615	Western Boone Co Com Sch Dist	\$ 8,402,832.00	\$834,619	\$886,650	\$227,150	\$84,600	\$10,435,851.00

			FY2017		FY2017 Career		
		FY2017 Basic	Complexity	FY2017 Special	and Technical	FY2017 Honors	FY2017 State
Corp	Corp Name	Grant	Grant	Education Grant	Education Grant	Grant	Tuition Support
3490	Western School Corp \$	13,432,320.00	\$1,432,279	\$994,850	\$146,150	\$99,800	\$16,105,399.00
8355	Western Wayne Schools \$	4,937,904.00	\$823,275	\$471,400	\$208,550	\$25,200	\$6,466,329.00
3030	Westfield-Washington Schools \$	38,307,806.00	\$1,644,043	\$4,102,950	\$837,750	\$225,800	\$45,118,349.00
4525	Westview School Corporation \$	11,343,696.00	\$1,099,099	\$1,052,050	\$172,300	\$45,000	\$13,712,145.00
2980	White River Valley Sch Dist \$	3,899,952.00	\$724,274	\$258,550	\$88,950	\$16,400	\$4,988,126.00
4760	Whiting School City \$	5,863,920.00	\$1,257,873	\$514,750	\$163,650	\$34,800	\$7,834,993.00
4455	Whitko Community School Corp \$	7,303,824.00	\$920,026	\$1,061,400	\$156,350	\$52,000	\$9,493,600.00
8665	Whitley Co Cons Schools \$	17,627,376.00	\$1,799,911	\$1,967,700	\$705,800	\$100,200	\$22,200,987.00
9845	Xavier School of Excellence \$	1,040,496.00	\$353,032	\$125,600	\$0	\$0	\$1,519,128.00
1910	Yorktown Community Schools \$	12,905,712.00	\$1,516,168	\$931,850	\$203,250	\$76,400	\$15,633,380.00
0630	Zionsville Community Schools \$	33,673,630.00	\$428,597	\$3,271,700	\$189,900	\$305,200	\$37,869,027.00
	Statewide \$	5.207.854.356.00	\$887,063,363	\$550,956,483	\$109,641,000	\$24,711,200	\$6,780,226,402.33

			FY18	FY18 Special	FY18 Career		
		FY18 Basic	Complexity	-	and Technical	FY18 Honors	FY18 Tuition
Corp	Name	Grant	Grant	Grant	Grant	Grant	Support
9545	21st Century Charter Sch of Gary	\$4,956,620.00	\$2,090,475.00	\$298,856.00	\$0.00	\$6,700.00	\$7,352,651.00
9970	Ace Preparatory Academy	\$427,113.00	\$95,544.00	\$15,576.00	\$0.00	\$0.00	\$538,233.00
15	Adams Central Community Schools	\$6,744,167.00	\$314,583.00	\$502,010.00	\$166,850.00	\$47,300.00	\$7,774,910.00
5265	Alexandria Com School Corp	\$7,961,175.00	\$1,211,841.00	\$900,848.00	\$113,700.00	\$47,800.00	\$10,235,364.00
5275	Anderson Community School Corp	\$35,956,587.00	\$10,714,831.00	\$5,287,334.00	\$1,033,550.00	\$110,200.00	\$53,102,502.00
9790	Anderson Preparatory Academy	\$3,923,112.00	\$774,898.00	\$419,992.00	\$28,750.00	\$21,400.00	\$5,168,152.00
9615	Andrew J Brown Academy	\$3,427,450.00	\$1,045,512.00	\$165,504.00	\$0.00	\$0.00	\$4,638,466.00
5470	Argos Community Schools	\$3,147,032.00	\$255,779.00	\$366,174.00	\$82,950.00	\$18,700.00	\$3,870,635.00
9685	Aspire Charter Academy	\$3,670,008.00	\$1,431,825.00	\$231,112.00	\$0.00	\$0.00	\$5,332,945.00
2435	Attica Consolidated Sch Corp	\$3,221,803.00	\$400,034.00	\$322,886.00	\$129,950.00	\$7,700.00	\$4,082,373.00
3315	Avon Community School Corp	\$50,238,508.00	\$2,407,409.00	\$4,622,996.00	\$1,119,400.00	\$422,800.00	\$58,811,113.00
9645	Avondale Meadows Academy	\$2,409,761.00	\$644,018.00	\$202,704.00	\$0.00	\$0.00	\$3,256,483.00
1315	Barr-Reeve Com Schools Inc	\$4,492,596.00	\$157,995.00	\$296,986.00	\$97,550.00	\$39,600.00	\$5,084,727.00
365	Bartholomew Con School Corp	\$59,631,619.00	\$6,151,341.00	\$5,268,240.00	\$1,679,650.00	\$443,600.00	\$73,174,450.00
6895	Batesville Community Sch Corp	\$11,595,327.00	\$764,218.00	\$1,054,942.00	\$214,750.00	\$111,900.00	\$13,741,137.00
2260	Baugo Community Schools	\$9,965,970.00	\$781,250.00	\$726,840.00	\$238,150.00	\$65,500.00	\$11,777,710.00
5380	Beech Grove City Schools	\$16,952,695.00	\$3,552,189.00	\$1,935,562.00	\$790,200.00	\$53,100.00	\$23,283,746.00
395	Benton Community School Corp	\$9,654,863.00	\$1,302,464.00	\$1,265,882.00	\$221,050.00	\$61,400.00	\$12,505,659.00
515	Blackford County Schools	\$8,779,545.00	\$1,649,299.00	\$817,538.00	\$206,700.00	\$50,000.00	\$11,503,082.00
2920	Bloomfield School District	\$4,461,643.00	\$535,406.00	\$368,542.00	\$106,000.00	\$31,200.00	\$5,502,791.00
3405	Blue River Valley Schools	\$3,427,450.00	\$413,836.00	\$214,682.00	\$103,400.00	\$18,700.00	\$4,178,068.00
5480	Bremen Public Schools	\$7,844,537.00	\$565,973.00	\$717,114.00	\$261,850.00	\$31,200.00	\$9,420,674.00
670	Brown County School Corporation	\$9,907,334.00	\$1,247,426.00	\$1,601,176.00	\$261,250.00	\$54,400.00	\$13,071,586.00
3305	Brownsburg Community Sch Corp	\$45,716,910.00	\$2,196,891.00	\$4,115,552.00	\$761,900.00	\$405,200.00	\$53,196,453.00
3695	Brownstown Cnt Com Sch Corp	\$8,420,981.00	\$714,386.00	\$751,384.00	\$253,650.00	\$49,900.00	\$10,190,301.00
9620	Burris Laboratory School	\$3,532,910.00	\$224,544.00	\$302,072.00	\$0.00	\$14,300.00	\$4,073,826.00
3455	C A Beard Memorial School Corp	\$5,758,116.00	\$773,693.00	\$705,226.00	\$162,500.00	\$33,800.00	\$7,433,335.00
9725	Canaan Community Academy	\$543,119.00	\$90,109.00	\$134,356.00	\$0.00	\$0.00	\$767,584.00
6340	Cannelton City Schools	\$1,281,339.00	\$318,364.00	\$206,560.00	\$21,800.00	\$5,200.00	\$1,833,263.00
9880	Career Academy at South Bend	\$1,587,173.00	\$218,695.00	\$344,500.00	\$247,900.00	\$6,600.00	\$2,404,868.00
9965	Career Academy Middle School	\$1,729,544.00	\$340,343.00	\$235,816.00	\$0.00	\$0.00	\$2,305,703.00
3060	Carmel Clay Schools	\$84,545,647.00	\$1,509,412.00	\$7,626,658.00	\$1,100,900.00	\$787,000.00	\$95,569,617.00
9710	Carpe Diem Northwest	\$1,170,606.00	\$275,451.00	\$186,908.00	\$0.00	\$1,500.00	\$1,634,465.00
750	Carroll Consolidated Sch Corp	\$5,726,478.00	\$480,425.00	\$353,816.00	\$133,350.00	\$49,700.00	\$6,743,769.00
2650	Caston School Corporation	\$3,543,456.00	\$351,973.00	\$220,032.00	\$88,450.00	\$22,000.00	\$4,225,911.00
4205	Center Grove Com Sch Corp	\$43,634,075.00	\$1,774,657.00	\$4,734,372.00	\$949,250.00	\$286,600.00	\$51,378,954.00
8360	Center Grove com Sch corp	\$9,127,563.00	\$980,161.00	\$669,356.00	\$159,750.00	\$57,400.00	\$10,994,230.00
6055	Central Noble Com School Corp	\$6,296,753.00	\$554,886.00	\$698,108.00	\$186,750.00	\$34,200.00	\$7,770,697.00
9445	Charles A Tindley Accelerated Schl	\$1,576,627.00	\$213,220.00	\$86,128.00	\$5,000.00	\$23,700.00	\$1,904,675.00
9310	Charter School of the Dunes	\$2,958,153.00	\$1,196,389.00	\$207,684.00	\$0.00	\$25,700.00	\$4,362,226.00
9380	Christel House Academy	\$3,480,180.00	\$732,019.00	\$190,380.00	\$48,050.00	\$35,800.00	\$4,486,429.00
9395	Christel House Academy West	\$1,703,179.00	\$496,105.00	\$51,300.00	\$0.00	\$0.00	\$2,250,584.00
9393 9150	Circle City Preparatory Academy	\$1,703,179.00	\$166,287.00	\$25,726.00	\$0.00 \$0.00	\$0.00 \$0.00	\$603,307.00
9190	Circle City Freparatory Academy	Ф411,494.00	φ100,487.00	φ40,140.00	φυ.υυ	φυ.υυ	φυυ ə,əυ 1.00

		***********	40 4 70 0 10 00	*** *** * *** ***	****	A40 = 000 00	* 44 OO4 OO# OO
4145	Clark-Pleasant Com School Corp	\$34,517,691.00	\$3,150,648.00	\$3,284,738.00	\$660,850.00	\$187,900.00	\$41,801,827.00
1000	Clarksville Com School Corp	\$7,229,072.00	\$1,121,253.00	\$942,876.00	\$99,450.00	\$35,400.00	\$9,428,051.00
1125	Clay Community Schools	\$21,703,457.00	\$3,458,065.00	\$2,408,526.00	\$372,350.00	\$122,700.00	\$28,065,098.00
1150	Clinton Central School Corp	\$4,779,975.00	\$557,887.00	\$393,290.00	\$131,600.00	\$25,700.00	\$5,888,452.00
1160	Clinton Prairie School Corp	\$6,369,784.00	\$727,627.00	\$508,098.00	\$109,300.00	\$32,000.00	\$7,746,809.00
6750	Cloverdale Community Schools	\$5,826,665.00	\$951,836.00	\$613,430.00	\$187,800.00	\$32,000.00	\$7,611,731.00
9320	Community Montessori Inc	\$2,857,966.00	\$102,622.00	\$495,108.00	\$13,850.00	\$20,600.00	\$3,490,146.00
1170	Community Schools of Frankfort	\$16,399,715.00	\$2,840,855.00	\$1,340,820.00	\$478,400.00	\$43,100.00	\$21,102,890.00
2270	Concord Community Schools	\$27,759,234.00	\$3,185,863.00	\$2,498,196.00	\$711,550.00	\$146,700.00	\$34,301,543.00
2440	Covington Community Sch Corp	\$4,692,970.00	\$398,435.00	\$379,664.00	\$139,750.00	\$27,900.00	\$5,638,719.00
1900	Cowan Community School Corp	\$4,318,587.00	\$582,587.00	\$296,166.00	\$59,550.00	\$16,500.00	\$5,273,390.00
1300	Crawford Co Com School Corp	\$7,719,672.00	\$1,181,814.00	\$1,040,348.00	\$293,450.00	\$42,300.00	\$10,277,584.00
5855	Crawfordsville Com Schools	\$12,813,548.00	\$2,145,668.00	\$1,627,258.00	\$193,900.00	\$60,300.00	\$16,840,674.00
3710	Crothersville Community Schools	\$2,341,212.00	\$337,520.00	\$204,908.00	\$39,200.00	\$16,200.00	\$2,939,040.00
4660	Crown Point Community Sch Corp	\$44,569,242.00	\$2,431,910.00	\$3,663,086.00	\$823,750.00	\$344,900.00	\$51,832,888.00
5455	Culver Community Schools Corp	\$3,939,458.00	\$614,198.00	\$356,390.00	\$131,300.00	\$9,600.00	\$5,050,946.00
1940	Daleville Community Schools	\$4,998,804.00	\$566,316.00	\$287,066.00	\$35,550.00	\$43,800.00	\$5,931,536.00
	· ·	' ' '	. ,	' '	' /	' '	' ' '
9920	Damar Charter Academy	\$1,028,235.00	\$319,794.00	\$1,262,816.00	\$0.00	\$0.00	\$2,610,845.00
3325	Danville Community School Corp	\$13,065,809.00	\$807,637.00	\$1,344,440.00	\$292,250.00	\$86,600.00	\$15,596,736.00
1655	Decatur County Com Schools	\$10,456,359.00	\$1,188,114.00	\$1,264,298.00	\$342,000.00	\$70,600.00	\$13,321,371.00
1835	DeKalb Co Ctl United Sch Dist	\$18,408,043.00	\$1,761,768.00	\$1,860,426.00	\$341,450.00	\$84,100.00	\$22,455,787.00
1805	DeKalb Co Eastern Com Sch Dist	\$7,672,215.00	\$821,304.00	\$749,762.00	\$159,350.00	\$43,700.00	\$9,446,331.00
1875	Delaware Community School Corp	\$14,073,637.00	\$1,477,292.00	\$1,245,176.00	\$227,600.00	\$98,700.00	\$17,122,405.00
755	Delphi Community School Corp	\$7,511,389.00	\$751,153.00	\$453,592.00	\$290,600.00	\$47,700.00	\$9,054,434.00
9870	Discovery Charter School	\$2,810,509.00	\$142,039.00	\$226,564.00	\$0.00	\$0.00	\$3,179,112.00
9795	Dr Robert H Faulkner Academy	\$448,205.00	\$140,390.00	\$10,400.00	\$0.00	\$0.00	\$598,995.00
9950	Dugger Ch Sch	\$1,835,004.00	\$418,613.00	\$176,184.00	\$0.00	\$3,700.00	\$2,433,501.00
6470	Duneland School Corporation	\$30,794,320.00	\$2,250,736.00	\$3,313,570.00	\$514,550.00	\$192,000.00	\$37,065,176.00
255	East Allen County Schools	\$51,084,191.00	\$8,190,812.00	\$4,006,318.00	\$703,750.00	\$291,200.00	\$64,276,271.00
9595	East Chicago Lighthouse Charter	\$2,631,227.00	\$1,051,628.00	\$143,604.00	\$0.00	\$0.00	\$3,826,459.00
9555	East Chicago Urban Enterprise Acad	\$2,214,660.00	\$686,263.00	\$104,004.00	\$0.00	\$0.00	\$3,004,927.00
2725	East Gibson School Corporation	\$4,592,783.00	\$527,103.00	\$707,952.00	\$128,150.00	\$28,300.00	\$5,984,288.00
6060	East Noble School Corp	\$19,076,659.00	\$2,250,850.00	\$2,385,774.00	\$558,450.00	\$110,700.00	\$24,382,433.00
6510	East Porter County School Corp	\$13,430,331.00	\$606,619.00	\$1,436,648.00	\$386,150.00	\$98,300.00	\$15,958,048.00
8215	East Washington School Corp	\$7,519,298.00	\$989,644.00	\$783,480.00	\$259,050.00	\$44,500.00	\$9,595,972.00
2815	Eastbrook Community Sch Corp	\$8,512,889.00	\$864,447.00	\$827,040.00	\$221,550.00	\$45,500.00	\$10,471,426.00
2940	Eastern Greene Schools	\$6,027,039.00	\$749,145.00	\$598,300.00	\$199,050.00	\$33,800.00	\$7,607,334.00
3145	Eastern Hancock Co Com Sch Corp	\$6,406,695.00	\$536,192.00	\$724,764.00	\$208,450.00	\$47,700.00	\$7,923,801.00
3480	Eastern Howard School Corp	\$7,851,497.00	\$692,415.00	\$575,674.00	\$107,500.00	\$54,700.00	\$9,281,786.00
6620	Eastern Pulaski Com Sch Corp	\$6,786,351.00	\$847,168.00	\$588,424.00	\$124,000.00	\$31,200.00	\$8,377,143.00
4215	Edinburgh Community Sch Corp	\$4,308,041.00	\$695,953.00	\$474,196.00	\$79,900.00	\$22,400.00	\$5,580,490.00
2305	Elkhart Community Schools	\$66,293,843.00	\$11,968,723.00	\$6,044,506.00	\$1,213,000.00	\$229,100.00	\$85,749,172.00
5280	Elwood Community School Corp	\$7,767,129.00	\$1,608,192.00	\$857,962.00	\$242,750.00	\$30,500.00	\$10,506,533.00
5910	Eminence Community School Corp		\$258,376.00	\$297,592.00	. ,	\$7,000.00	
5910 7995	Evansville Vanderburgh Sch Corp	\$1,898,280.00	. ,		\$89,850.00	' '	\$2,551,098.00
	Fairfield Community Schools	\$117,009,188.00	\$22,185,146.00	\$11,499,140.00	\$2,043,600.00	\$453,400.00	\$153,190,474.00
$2155 \\ 2395$	Fairfield Community Schools Fayette County School Corp	\$11,368,061.00	\$453,968.00	\$898,348.00	\$187,300.00	\$78,200.00 \$74,700.00	\$12,985,877.00 \$23,221,432.00
∠ ∂∂∂	rayette County School Corp	\$17,359,665.00	\$3,363,653.00	\$1,876,964.00	\$546,450.00	φ14,100.00	φ40,441,404.00

370	Flat Rock-Hawcreek School Corp	\$4,661,332.00	\$522,143.00	\$449,238.00	\$140.500.00	\$18,700.00	\$5,791,913.00
235	Fort Wayne Community Schools	\$150,756,757.00	\$34,452,193.00	\$16,918,970.00	\$1,958,050.00	\$566,500.00	\$204,652,470.00
4225	Franklin Community School Corp	\$26,876,428.00	\$2,723,780.00	\$2,773,168.00	\$560,950.00	\$113,000.00	\$33,047,326.00
$\frac{4225}{2475}$	Franklin County Com Sch Corp	\$12,238,633.00	\$1,362,706.00	\$1,156,542.00	\$320,000.00	\$89,200.00	\$15,167,081.00
5310	Franklin County Com Sch Corp		\$3,895,838.00	\$5,931,750.00	\$794,700.00	\$235,300.00	\$59,883,306.00
	1 1	\$49,025,718.00	' ' '	' ' '	' '	. /	. , ,
5245	Frankton-Lapel Community Schs	\$15,990,373.00	\$1,400,530.00	\$1,426,868.00	\$205,050.00	\$93,600.00	\$19,116,421.00
7605	Fremont Community Schools	\$5,038,510.00	\$499,131.00	\$470,070.00	\$59,200.00	\$36,700.00	\$6,103,611.00
8525	Frontier School Corporation	\$3,554,002.00	\$229,463.00	\$345,364.00	\$131,100.00	\$35,600.00	\$4,295,529.00
1820	Garrett-Keyser-Butler Com	\$9,428,124.00	\$1,061,160.00	\$977,964.00	\$350,650.00	\$46,000.00	\$11,863,898.00
4690	Gary Community School Corp	\$27,815,075.00	\$11,510,841.00	\$3,202,708.00	\$319,450.00	\$67,600.00	\$42,915,674.00
9535	Gary Lighthouse Charter School	\$8,115,147.00	\$3,235,778.00	\$502,016.00	\$0.00	\$25,200.00	\$11,878,141.00
9885	Gary Middle College	\$268,923.00	\$56,349.00	\$42,900.00	\$1,500.00	\$0.00	\$369,672.00
9665	Geist Montessori Academy	\$1,966,829.00	\$87,782.00	\$270,968.00	\$0.00	\$0.00	\$2,325,579.00
2315	Goshen Community Schools	\$34,654,156.00	\$4,250,901.00	\$3,037,624.00	\$438,200.00	\$160,000.00	\$42,540,881.00
1010	Greater Clark County Schools	\$53,337,186.00	\$7,034,176.00	\$5,908,108.00	\$1,357,400.00	\$253,400.00	\$67,890,270.00
2120	Greater Jasper Con Schs	\$16,493,944.00	\$813,655.00	\$1,573,616.00	\$542,800.00	\$151,900.00	\$19,575,915.00
6755	Greencastle Community Sch Corp	\$9,813,738.00	\$1,272,510.00	\$1,054,236.00	\$247,300.00	\$43,300.00	\$12,431,084.00
3125	Greenfield-Central Com Schools	\$23,868,920.00	\$2,308,446.00	\$2,655,590.00	\$482,400.00	\$139,300.00	\$29,454,656.00
1730	Greensburg Community Schools	\$11,336,950.00	\$1,462,430.00	\$1,347,546.00	\$292,000.00	\$77,100.00	\$14,516,026.00
4245	Greenwood Community Sch Corp	\$21,113,092.00	\$2,526,524.00	\$2,478,844.00	\$350,250.00	\$104,800.00	\$26,573,510.00
4700	Griffith Public Schools	\$12,739,568.00	\$1,875,058.00	\$1,072,198.00	\$275,750.00	\$65,400.00	\$16,027,974.00
7610	Hamilton Community Schools	\$1,486,986.00	\$115,668.00	\$176,458.00	\$46,250.00	\$8,800.00	\$1,834,162.00
3025	Hamilton Heights School Corp	\$11,914,976.00	\$866,045.00	\$1,266,118.00	\$250,000.00	\$71,500.00	\$14,368,639.00
3005	Hamilton Southeastern Schools	\$112,567,951.00	\$2,697,105.00	\$9,392,568.00	\$1,149,900.00	\$822,200.00	\$126,629,724.00
9705	Hammond Academy of Science & Tech	\$2,836,874.00	\$409,165.00	\$81,152.00	\$52,400.00	\$30,600.00	\$3,410,191.00
4580	Hanover Community School Corp	\$12,017,167.00	\$652,500.00	\$938,012.00	\$478,850.00	\$76,000.00	\$14,162,529.00
9990	Heritage Inst of Arts and Tech	\$1,196,971.00	\$341,265.00	\$39,928.00	\$0.00	\$0.00	\$1,578,164.00
9805	Hoosier Academy - Indianapolis	\$1,033,508.00	\$148,856.00	\$138,184.00	\$0.00	\$3,300.00	\$1,323,848.00
9865	Hoosier Academy Virtual	\$7,958,539.00	\$1,807,186.00	\$791,496.00	\$176,800.00	\$12,500.00	\$10,746,521.00
9655	Hope Academy	\$142,371.00	\$19,111.00	\$13,800.00	\$0.00	\$1,100.00	\$176,382.00
3625	Huntington Co Com Sch Corp	\$26,884,865.00	\$3,228,070.00	\$2,920,220.00	\$637,100.00	\$146,400.00	\$33,816,655.00
9625	IN Acad for Sci Math Humanities	\$1,692,633.00	\$51,687.00	\$9,700.00	\$0.00	\$164,400.00	\$1,918,420.00
9905	IN Connections Academy	\$21,350,904.00	\$2,862,759.00	\$2,870,416.00	\$0.00	\$36,400.00	\$27,120,479.00
9035	IN Connections Career Academy HS Virtual Charter School	\$322,708.00	\$36,772.00	\$67,080.00	\$0.00	\$0.00	\$426,560.00
9490	Indiana College Preparatory School	\$1,297,158.00	\$458,716.00	\$36,276.00	\$0.00	\$0.00 \$0.00	\$1,792,150.00
9785	Indiana Math and Science Academy	\$3,105,797.00	\$791,893.00	\$183,332.00	\$0.00	\$0.00 \$0.00	\$4,081,022.00
9895	Indiana Math Science Academy Indiana Math Science Academy	\$3,556,639.00		\$352,344.00	\$6,300.00	\$5,200.00	\$4,815,153.00
	v	' ' '	\$894,670.00	' '	' '	. ,	' / /
9155	Indiana Virtual Pathways Academy	\$14,104,220.00	\$2,325,501.00	\$539,384.00	\$0.00	\$0.00	\$16,969,105.00
9890	Indiana Virtual School	\$16,045,212.00	\$2,614,426.00	\$998,856.00	\$0.00	\$3,300.00	\$19,661,794.00
9780	Indianapolis Acad of Excel -Chlng Fnd Aca	\$690,763.00	\$246,593.00	\$64,928.00	\$0.00	\$0.00	\$1,002,284.00
9770	Indianapolis Lighthouse East	\$1,982,648.00	\$746,901.00	\$324,996.00	\$0.00	\$0.00	\$3,054,545.00
9670	Indianapolis Metropolitan High Sch	\$1,497,532.00	\$502,538.00	\$270,068.00	\$52,500.00	\$0.00	\$2,322,638.00
5385	Indianapolis Public Schools	\$164,580,876.00	\$51,860,611.00	\$20,251,014.00	\$1,409,450.00	\$349,100.00	\$238,451,051.00
9575	Indpls Lighthouse Charter School	\$4,856,433.00	\$1,832,118.00	\$210,104.00	\$104,750.00	\$39,700.00	\$7,043,105.00
9120	Insight School of IN	\$3,720,629.00	\$806,015.00	\$399,740.00	\$0.00	\$0.00	\$4,926,384.00
9735	Inspire Academy	\$1,044,054.00	\$342,302.00	\$204,640.00	\$0.00	\$0.00	\$1,590,996.00
9330	Irvington Community School	\$5,331,003.00	\$834,368.00	\$543,056.00	\$0.00	\$24,200.00	\$6,732,627.00

6900	Jac-Cen-Del Community Sch Corp	\$4,434,593.00	\$506,862.00	\$427,444.00	\$122,100.00	\$25,700.00	\$5,516,699.00
3945	Jay School Corp	\$17,221,882.00	\$2,147,591.00	\$2,637,592.00	\$957,650.00	\$131,900.00	\$23,096,615.00
4015	Jennings County Schools	\$22,061,599.00	\$3,481,072.00	\$2,694,632.00	\$483,250.00	\$97,400.00	\$28,817,953.00
7150	John Glenn School Corporation	\$10,166,344.00	\$805,827.00	\$804,390.00	\$181,250.00	\$55,900.00	\$12,013,711.00
9495	Joshua Academy	\$986,051.00	\$296,814.00	\$20,300.00	\$0.00	\$0.00	\$1,303,165.00
3785	Kankakee Valley School Corp	\$17,759,464.00	\$1,694,946.00	\$1,924,630.00	\$523,950.00	\$111,000.00	\$22,013,990.00
9400	KIPP Indpls College Preparatory	\$1,597,719.00	\$666,661.00	\$176,156.00	\$0.00	\$0.00	\$2,440,536.00
9410	KIPP Indy Unite Elementary	\$2,119,746.00	\$900,271.00	\$94,604.00	\$0.00	\$0.00	\$3,114,621.00
7525	Knox Community School Corp	\$9,720,090.00	\$1,755,515.00	\$643,778.00	\$441,900.00	\$35,600.00	\$12,596,883.00
3500	Kokomo-Center Twp Con Sch Corp	\$30,255,999.00	\$7,704,292.00	\$3,488,066.00	\$881,050.00	\$125,000.00	\$42,454,407.00
7855	Lafayette School Corporation	\$39,258,381.00	\$8,215,447.00	\$5,747,130.00	\$580,700.00	\$124,000.00	\$53,925,658.00
4615	Larayette School Corporation Lake Central School Corp	\$49,587,292.00	\$2,306,331.00	\$4,507,498.00	\$967,700.00	\$320,300.00	\$57,689,121.00
	-				\$998,600.00		. , ,
4650	Lake Ridge Schools	\$9,860,510.00	\$3,354,630.00	\$1,042,394.00		\$19,900.00	\$15,276,034.00
4680	Lake Station Community Schools	\$6,491,063.00	\$1,666,368.00	\$718,212.00	\$90,600.00	\$24,500.00	\$8,990,743.00
4535	Lakeland School Corporation	\$10,153,162.00	\$920,620.00	\$1,240,638.00	\$352,700.00	\$46,300.00	\$12,713,420.00
3160	Lanesville Community School Corp	\$4,061,686.00	\$116,674.00	\$274,656.00	\$164,200.00	\$38,500.00	\$4,655,716.00
4945	LaPorte Community School Corp	\$31,991,291.00	\$5,170,237.00	\$3,321,784.00	\$627,950.00	\$169,400.00	\$41,280,662.00
1620	Lawrenceburg Com School Corp	\$10,804,377.00	\$1,476,386.00	\$1,010,410.00	\$154,000.00	\$66,800.00	\$13,511,973.00
665	Lebanon Community School Corp	\$18,376,405.00	\$1,989,377.00	\$2,486,980.00	\$518,550.00	\$89,200.00	\$23,460,512.00
815	Lewis Cass School Corp	\$6,914,221.00	\$759,188.00	\$527,730.00	\$197,050.00	\$38,200.00	\$8,436,389.00
1895	Liberty-Perry Com School Corp	\$6,475,244.00	\$966,092.00	\$580,952.00	\$94,600.00	\$41,200.00	\$8,158,088.00
2950	Linton-Stockton School Corp	\$7,456,022.00	\$973,808.00	\$520,780.00	\$205,250.00	\$17,600.00	\$9,173,460.00
875	Logansport Community Sch Corp	\$21,909,315.00	\$3,534,991.00	\$1,904,992.00	\$820,050.00	\$93,900.00	\$28,263,248.00
5525	Loogootee Community Sch Corp	\$4,313,314.00	\$421,205.00	\$437,044.00	\$111,850.00	\$34,500.00	\$5,317,913.00
8445	M S D Bluffton-Harrison	\$8,425,569.00	\$924,000.00	\$841,246.00	\$129,650.00	\$48,800.00	\$10,369,265.00
6460	M S D Boone Township	\$5,942,671.00	\$516,110.00	\$694,316.00	\$134,800.00	\$17,600.00	\$7,305,497.00
5300	M S D Decatur Township	\$35,397,649.00	\$6,274,305.00	\$3,906,774.00	\$483,550.00	\$105,700.00	\$46,167,978.00
5330	M S D Lawrence Township	\$83,126,209.00	\$14,667,291.00	\$8,950,502.00	\$2,326,900.00	\$334,500.00	\$109,405,402.00
5925	M S D Martinsville Schools	\$23,665,224.00	\$3,230,597.00	\$2,420,068.00	\$844,500.00	\$116,500.00	\$30,276,889.00
6590	M S D Mount Vernon	\$10,722,171.00	\$1,611,965.00	\$1,618,622.00	\$177,050.00	\$57,300.00	\$14,187,108.00
6600	M S D North Posey Co Schools	\$7,414,523.00	\$616,068.00	\$841,254.00	\$221,150.00	\$73,100.00	\$9,166,095.00
4860	M S D of New Durham Township	\$4,756,246.00	\$568,531.00	\$402,744.00	\$141,350.00	\$12,100.00	\$5,880,971.00
5340	M S D of New Burnam Township M S D Perry Township	\$85,947,264.00	\$15,522,666.00	\$8,997,004.00	\$752,750.00	\$359,500.00	\$111,579,184.00
5340 5350					. ,		. , ,
	M S D Pike Township	\$59,015,416.00	\$10,353,607.00	\$5,390,856.00	\$1,048,750.00	\$174,700.00	\$75,983,329.00
2960	M S D Shakamak Schools	\$4,081,302.00	\$718,489.00	\$378,996.00	\$92,650.00	\$32,400.00	\$5,303,837.00
125	MSD Southwest Allen County	\$38,709,093.00	\$1,371,739.00	\$3,000,304.00	\$598,500.00	\$286,500.00	\$43,966,136.00
7615	MSD Steuben County	\$14,432,201.00	\$1,535,265.00	\$1,601,148.00	\$271,250.00	\$68,600.00	\$17,908,464.00
8050	M S D Wabash County Schools	\$11,139,213.00	\$1,390,553.00	\$934,516.00	\$380,600.00	\$51,800.00	\$13,896,682.00
8115	MSD Warren County	\$7,002,544.00	\$786,269.00	\$648,870.00	\$225,350.00	\$36,700.00	\$8,699,733.00
5360	M S D Warren Township	\$63,318,184.00	\$14,814,270.00	\$6,831,222.00	\$1,823,700.00	\$163,800.00	\$86,951,176.00
5370	M S D Washington Township	\$59,271,209.00	\$9,595,012.00	\$6,660,506.00	\$1,116,800.00	\$360,300.00	\$77,003,827.00
5375	M S D Wayne Township	\$86,035,692.00	\$18,749,189.00	\$9,807,698.00	\$1,781,750.00	\$450,400.00	\$116,824,729.00
5615	Maconaquah School Corp	\$11,590,054.00	\$1,842,781.00	\$1,126,640.00	\$228,350.00	\$46,300.00	\$14,834,125.00
3995	Madison Consolidated Schools	\$14,047,694.00	\$2,047,798.00	\$1,437,416.00	\$387,450.00	\$82,700.00	\$18,003,058.00
2825	Madison-Grant United Sch Corp	\$6,100,861.00	\$894,268.00	\$670,908.00	\$135,250.00	\$41,500.00	\$7,842,787.00
8045	Manchester Community Schools	\$8,357,705.00	\$856,550.00	\$754,668.00	\$264,850.00	\$44,800.00	\$10,278,573.00
9915	Marion Academy	\$1,276,066.00	\$382,914.00	\$459,140.00	\$0.00	\$0.00	\$2,118,120.00

000=	M : Q : Q1 1	#10 ¥ 00 000 00	A¥ 004 5 00 00	#0.000.0¥0.00	AF01 0F0 00	400,000,00	#0.0 OFF 0F1 00
2865	Marion Community Schools	\$18,508,230.00	\$5,804,733.00	\$2,063,958.00	\$501,250.00	\$98,900.00	\$26,977,071.00
9955	Mays Community Academy	\$954,413.00	\$174,361.00	\$323,276.00	\$0.00	\$0.00	\$1,452,050.00
3640	Medora Community School Corp	\$922,775.00	\$233,053.00	\$110,252.00	\$24,350.00	\$6,600.00	\$1,297,030.00
4600	Merrillville Community School	\$33,693,468.00	\$6,107,892.00	\$3,341,566.00	\$1,088,100.00	\$120,000.00	\$44,351,026.00
4925	Michigan City Area Schools	\$28,706,212.00	\$8,525,358.00	\$3,855,350.00	\$580,250.00	\$102,000.00	\$41,769,170.00
2275	Middlebury Community Schools	\$24,117,120.00	\$1,053,735.00	\$1,816,668.00	\$476,500.00	\$132,800.00	\$27,596,823.00
6910	Milan Community Schools	\$6,106,134.00	\$695,460.00	\$585,350.00	\$138,650.00	\$31,200.00	\$7,556,794.00
3335	Mill Creek Community Sch Corp	\$8,020,233.00	\$483,921.00	\$890,768.00	\$132,350.00	\$61,700.00	\$9,588,972.00
2855	Mississinewa Community School Corp	\$12,576,105.00	\$2,482,356.00	\$1,593,048.00	\$232,650.00	\$58,900.00	\$16,943,059.00
5085	Mitchell Community Schools	\$8,357,705.00	\$1,245,826.00	\$1,045,846.00	\$83,250.00	\$37,800.00	\$10,770,427.00
6820	Monroe Central School Corp	\$5,584,107.00	\$796,781.00	\$547,152.00	\$128,950.00	\$18,000.00	\$7,074,990.00
5740	Monroe County Com Sch Corp	\$56,784,937.00	\$6,509,430.00	\$6,217,098.00	\$823,500.00	\$467,900.00	\$70,802,865.00
	Monroe-Gregg School District				. ,		
5900		\$7,856,770.00	\$727,165.00	\$975,116.00	\$201,850.00	\$48,500.00	\$9,809,401.00
5930	Mooresville Con School Corp	\$23,027,191.00	\$2,499,059.00	\$2,342,256.00	\$550,000.00	\$153,500.00	\$28,572,006.00
3135	Mt Vernon Community Sch Corp	\$20,997,086.00	\$1,140,086.00	\$2,240,102.00	\$470,300.00	\$108,200.00	\$24,955,774.00
1970	Muncie Community Schools	\$26,966,122.00	\$8,705,358.00	\$3,706,970.00	\$333,850.00	\$94,400.00	\$39,806,700.00
9730	Neighbors New Vista High School	\$1,028,235.00	\$171,077.00	\$140,456.00	\$27,300.00	\$0.00	\$1,367,068.00
8305	Nettle Creek School Corp	\$5,681,974.00	\$563,251.00	\$630,406.00	\$164,150.00	\$45,500.00	\$7,085,281.00
2400	New Albany-Floyd Co Con Sch	\$60,394,675.00	\$7,738,032.00	\$6,986,470.00	\$1,072,300.00	\$380,000.00	\$76,571,477.00
3445	New Castle Community Sch Corp	\$16,393,757.00	\$3,223,815.00	\$1,840,074.00	\$358,600.00	\$102,500.00	\$21,918,746.00
4805	New Prairie United School Corp	\$15,838,194.00	\$1,390,385.00	\$1,526,104.00	\$316,300.00	\$93,400.00	\$19,164,383.00
9930	Nexus Academy of Indianapolis	\$94,914.00	\$17,149.00	\$6,900.00	\$0.00	\$7,700.00	\$126,663.00
4255	Nineveh-Hensley-Jackson United	\$9,665,409.00	\$646,756.00	\$875,734.00	\$288,450.00	\$54,000.00	\$11,530,349.00
3070	Noblesville Schools	\$54,949,775.00	\$2,681,211.00	\$6,256,446.00	\$903,450.00	\$300,100.00	\$65,090,982.00
25	North Adams Community Schools	\$9,074,833.00	\$1,258,929.00	\$871,118.00	\$220,000.00	\$76,500.00	\$11,501,380.00
6375	North Central Parke Con Sch Corp	\$6,306,508.00	\$1,100,487.00	\$678,524.00	\$251,100.00	\$37,500.00	\$8,374,119.00
1375	North Daviess Com Schools	\$6,380,330.00	\$580,231.00	\$535,042.00	\$122,950.00	\$28,600.00	\$7,647,153.00
2735						' /	' ' '
	North Gibson School Corp	\$10,610,647.00	\$1,796,023.00	\$1,696,112.00	\$135,350.00	\$34,900.00	\$14,273,032.00
3180	North Harrison Com School Corp	\$11,595,011.00	\$1,331,502.00	\$1,236,796.00	\$285,600.00	\$60,200.00	\$14,509,109.00
7515	North Judson-San Pierre Sch Corp	\$5,422,015.00	\$986,173.00	\$535,146.00	\$138,500.00	\$22,800.00	\$7,104,634.00
4315	North Knox School Corp	\$7,097,458.00	\$1,280,907.00	\$471,012.00	\$153,450.00	\$29,000.00	\$9,031,827.00
5075	North Lawrence Com Schools	\$25,528,122.00	\$3,241,631.00	\$3,374,478.00	\$706,900.00	\$137,400.00	\$32,988,531.00
5620	North Miami Community Schools	\$4,687,697.00	\$415,928.00	\$425,662.00	\$165,900.00	\$33,400.00	\$5,728,587.00
5835	North Montgomery Com Sch Corp	\$9,850,544.00	\$819,801.00	\$1,076,116.00	\$301,650.00	\$78,900.00	\$12,127,011.00
5945	North Newton School Corp	\$7,255,648.00	\$950,555.00	\$692,456.00	\$178,200.00	\$28,700.00	\$9,105,559.00
6715	North Putnam Community Schools	\$7,250,375.00	\$818,964.00	\$1,068,392.00	\$256,700.00	\$50,000.00	\$9,444,431.00
7385	North Spencer County Sch Corp	\$10,095,211.00	\$633,511.00	\$1,057,422.00	\$247,450.00	\$69,400.00	\$12,102,994.00
8010	North Vermillion Com Sch Corp	\$4,023,299.00	\$616,199.00	\$247,008.00	\$133,150.00	\$19,900.00	\$5,039,556.00
3295	North West Hendricks Schools	\$10,013,427.00	\$340,738.00	\$905,656.00	\$187,200.00	\$61,700.00	\$11,508,721.00
8515	North White School Corp	\$4,650,786.00	\$563,413.00	\$371,388.00	\$76,900.00	\$17,600.00	\$5,680,087.00
2040	Northeast Dubois Co Sch Corp	\$4,392,409.00	\$142,976.00	\$703,548.00	\$129,100.00	\$20,600.00	\$5,388,633.00
7645	Northeast School Corp	\$4,497,869.00	\$727,225.00	\$568,332.00	\$148,400.00	\$22,500.00	\$5,964,326.00
8375	Northeast School Corp Northeastern Wayne Schools	\$6,670,345.00	\$588,250.00	\$660,656.00	\$104,500.00	\$48,100.00	\$8,071,851.00
8435	Northern Wells Com Schools				\$258,700.00	\$78,500.00	
		\$12,989,614.00	\$845,643.00	\$1,098,206.00	' '	' /	\$15,270,663.00
225	Northwest Allen County Schools	\$39,763,482.00	\$1,128,882.00	\$3,147,558.00	\$877,350.00	\$301,900.00	\$45,219,172.00
7350	Northwestern Con School Corp	\$7,698,580.00	\$651,029.00	\$725,764.00	\$171,000.00	\$45,900.00	\$9,292,273.00
3470	Northwestern School Corp	\$9,644,475.00	\$600,690.00	\$666,326.00	\$127,200.00	\$94,300.00	\$11,132,991.00

5625	Oak Hill United School Corp	\$9,049,312.00	\$993,022.00	\$833,584.00	\$155,150.00	\$27,600.00	\$11,058,668.00
9640	Options Charter Sch - Noblesville	\$1,481,713.00	\$136,538.00	\$726,516.00	\$10,900.00	\$2,200.00	\$2,357,867.00
9325	Options Charter School - Carmel	\$943,867.00	\$43,203.00	\$229,044.00	\$15,000.00	\$0.00	\$1,231,114.00
7495	Oregon-Davis School Corp	\$2,926,515.00	\$492,807.00	\$289,286.00	\$77,700.00	\$14,000.00	\$3,800,308.00
6145	Orleans Community Schools		\$510,905.00	\$422,114.00	\$89,800.00	\$26,500.00	
9030		\$4,344,952.00	' '	' '	' /	' '	\$5,394,271.00
	Otwell Miller Academy Charter School	\$305,834.00	\$65,006.00	\$36,476.00	\$0.00	\$0.00	\$407,316.00
6155	Paoli Community School Corp	\$7,467,992.00	\$1,193,406.00	\$884,670.00	\$308,850.00	\$37,500.00	\$9,892,418.00
9680	Paramount School of Excellence Inc	\$4,018,026.00	\$1,387,732.00	\$352,590.00	\$0.00	\$0.00	\$5,758,348.00
7175	Penn-Harris-Madison Sch Corp	\$58,785,355.00	\$3,606,052.00	\$5,228,360.00	\$1,892,750.00	\$428,600.00	\$69,941,117.00
6325	Perry Central Com Schools Corp	\$6,248,505.00	\$595,925.00	\$658,884.00	\$306,550.00	\$46,600.00	\$7,856,464.00
5635	Peru Community Schools	\$10,713,576.00	\$2,027,716.00	\$1,117,288.00	\$323,500.00	\$51,100.00	\$14,233,180.00
9045	Phalen Academy MS Charter School	\$632,760.00	\$231,960.00	\$66,176.00	\$0.00	\$0.00	\$930,896.00
9925	Phalen Ldrshp Acad - IN Inc	\$1,436,893.00	\$401,278.00	\$42,352.00	\$0.00	\$0.00	\$1,880,523.00
6445	Pike County School Corp	\$9,238,296.00	\$1,037,307.00	\$1,099,524.00	\$377,800.00	\$71,000.00	\$11,823,927.00
775	Pioneer Regional School Corp	\$5,059,549.00	\$424,808.00	\$341,162.00	\$128,600.00	\$13,200.00	\$5,967,319.00
3330	Plainfield Community Sch Corp	\$28,584,933.00	\$1,857,126.00	\$2,888,710.00	\$610,600.00	\$214,500.00	\$34,155,869.00
5485	Plymouth Community School Corp	\$18,516,878.00	\$1,886,523.00	\$1,499,742.00	\$684,450.00	\$55,100.00	\$22,642,693.00
6550	Portage Township Schools	\$40,370,088.00	\$6,061,026.00	\$4,660,350.00	\$810,700.00	\$187,900.00	\$52,090,064.00
6520	Porter Township School Corp	\$7,318,924.00	\$318,796.00	\$919,302.00	\$148,600.00	\$42,200.00	\$8,747,822.00
4515	Prairie Heights Com Sch Corp	\$6,849,627.00	\$648,656.00	\$867,776.00	\$196,200.00	\$34,100.00	\$8,596,359.00
6825	Randolph Central School Corp	\$7,772,402.00	\$1,189,356.00	\$842,186.00	\$88,350.00	\$34,200.00	\$9,926,494.00
6835	Randolph Eastern School Corp	\$4,587,510.00	\$832,547.00	\$386,912.00	\$132,400.00	\$23,100.00	\$5,962,469.00
6805	Randolph Southern School Corp	\$2,857,966.00	\$438,489.00	\$232,310.00	\$56,150.00	\$15,800.00	\$3,600,715.00
9690	Renaissance Academy Charter School	\$1,360,434.00	\$85,006.00	\$59,952.00	\$0.00	\$0.00	\$1,505,392.00
3815	Rensselaer Central School Corp	\$8,184,540.00	\$1,150,259.00	\$961,228.00	\$272,600.00	\$53,300.00	\$10,621,927.00
5705	Richland-Bean Blossom C S C	\$14,424,292.00	\$1,386,297.00	\$1,659,972.00	\$144,050.00	\$77,500.00	\$17,692,111.00
8385	Richmond Community Schools	\$24,735,643.00	\$6,627,304.00	\$3,606,424.00	\$529,300.00	\$101,800.00	\$35,600,471.00
6080	Rising Sun-Ohio Co Com	\$4,197,308.00	\$366,216.00	\$409,990.00	\$103,700.00	\$19,100.00	\$5,096,314.00
4590	River Forest Community Sch Corp	\$8,605,536.00	\$2,398,044.00	\$743,406.00	\$121,400.00	\$21,800.00	\$11,890,186.00
2645	Rochester Community Sch Corp	\$9,276,473.00	\$1,322,386.00	\$902,246.00	\$275,100.00	\$51,800.00	\$11,828,005.00
9875	Rock Creek Community Academy	\$2,436,126.00	\$148,297.00	\$424,140.00	\$11,250.00	\$20,200.00	\$3,040,013.00
1180	Rossville Con School District	\$5,178,086.00	\$388,538.00	\$361,062.00	\$126,800.00	\$52,800.00	\$6,107,286.00
9465	Rural Community Schools Inc	\$928,048.00	\$181,690.00	\$256,092.00	\$0.00	\$0.00	\$1,365,830.00
6995	Rush County Schools	\$10,909,837.00	\$1,345,822.00	\$1,115,260.00	\$310,850.00	\$30,800.00	\$13,712,569.00
8205	Salem Community Schools	\$9,978,994.00	\$1,532,371.00	\$1,254,564.00	\$179,400.00	\$36,000.00	\$12,981,329.00
4670	School City of East Chicago	\$22,167,692.00	\$8,493,846.00	\$2,773,474.00	\$367,600.00	\$39,000.00	\$33,841,612.00
4710	School City of Hammond	\$68,886,472.00	\$18,169,803.00	\$7,212,520.00	\$980,650.00	\$150,800.00	\$95,400,245.00
4730	School City of Hahmilond School City of Hobart	\$21,120,632.00	\$2,473,593.00	\$1,987,854.00	\$1,607,800.00	\$92,600.00	\$27,282,479.00
7200	School City of Mishawaka	\$27,329,959.00	\$5,365,234.00	\$3,288,934.00	\$784,700.00	\$86,100.00	\$36,854,927.00
	School Town of Highland	. , ,			. ,		
4720	School Town of Highland School Town of Munster	\$17,095,066.00	\$1,618,893.00	\$1,367,274.00	\$354,850.00	\$88,100.00	\$20,524,183.00
4740		\$21,086,832.00	\$642,523.00	\$1,727,746.00	\$352,800.00	\$224,500.00	\$24,034,401.00
5400	School Town of Speedway	\$9,781,415.00	\$1,687,160.00	\$1,066,096.00	\$152,500.00	\$43,900.00	\$12,731,071.00
7230	Scott County School District 1	\$6,301,235.00	\$1,193,877.00	\$834,642.00	\$51,650.00	\$38,300.00	\$8,419,704.00
7255	Scott County School District 2	\$13,983,996.00	\$2,217,788.00	\$1,546,812.00	\$258,850.00	\$60,700.00	\$18,068,146.00
9485	SE Neighborhood Sch of Excellence	\$3,142,708.00	\$1,093,642.00	\$177,306.00	\$0.00	\$0.00	\$4,413,656.00
9985	Seven Oaks Classical School	\$1,175,879.00	\$147,028.00	\$184,888.00	\$0.00	\$0.00	\$1,507,795.00
3675	Seymour Community Schools	\$24,598,545.00	\$3,060,846.00	\$2,918,838.00	\$538,300.00	\$122,200.00	\$31,238,729.00

7285	Challer Fastour Calcala	PE OCC 400 00	¢507.701.00	¢701 110 00	\$137,850.00	\$24,600.00	¢7 227 727 00
	Shelby Eastern Schools	\$5,966,400.00	\$507,761.00	\$701,116.00	' '	' '	\$7,337,727.00
7365	Shelbyville Central Schools	\$20,185,044.00	\$2,850,367.00	\$2,229,026.00	\$625,500.00	\$133,000.00	\$26,022,937.00
3435	Shenandoah School Corporation	\$7,419,111.00	\$683,661.00	\$587,816.00	\$233,950.00	\$40,800.00	\$8,965,338.00
3055	Sheridan Community Schools	\$5,710,659.00	\$486,754.00	\$856,926.00	\$103,350.00	\$29,400.00	\$7,187,089.00
5520	Shoals Community School Corp	\$3,016,156.00	\$442,110.00	\$484,096.00	\$41,200.00	\$13,600.00	\$3,997,162.00
9315	Signature School Inc	\$1,929,918.00	\$365,916.00	\$31,528.00	\$0.00	\$85,200.00	\$2,412,562.00
9760	Smith Academy for Excellence	\$395,475.00	\$140,091.00	\$66,252.00	\$0.00	\$0.00	\$601,818.00
8625	Smith-Green Community Schools	\$6,232,686.00	\$289,886.00	\$571,130.00	\$102,750.00	\$40,000.00	\$7,236,452.00
35	South Adams Schools	\$6,453,045.00	\$698,588.00	\$631,036.00	\$120,400.00	\$33,400.00	\$7,936,469.00
7205	South Bend Community Sch Corp	\$88,595,522.00	\$22,958,052.00	\$11,363,814.00	\$1,470,700.00	\$323,300.00	\$124,711,388.00
4940	South Central Com School Corp	\$4,845,887.00	\$348,972.00	\$404,392.00	\$176,800.00	\$47,700.00	\$5,823,751.00
1600	South Dearborn Com School Corp	\$12,913,577.00	\$1,836,530.00	\$1,416,924.00	\$290,800.00	\$49,300.00	\$16,507,131.00
2765	South Gibson School Corp	\$10,596,304.00	\$722,550.00	\$1,093,954.00	\$153,950.00	\$73,700.00	\$12,640,458.00
3190	South Harrison Com Schools	\$15,928,467.00	\$1,938,180.00	\$1,760,056.00	\$378,750.00	\$55,100.00	\$20,060,553.00
3415	South Henry School Corp	\$4,292,222.00	\$480,219.00	\$403,220.00	\$181,700.00	\$40,100.00	\$5,397,461.00
4325	South Knox School Corp	\$6,601,796.00	\$499,798.00	\$431,596.00	\$123,150.00	\$41,500.00	\$7,697,840.00
5255	South Madison Com Sch Corp	\$23,549,218.00	\$1,572,613.00	\$2,478,914.00	\$322,300.00	\$122,900.00	\$28,045,945.00
5255 5845	South Montgomery Com Sch Corp		. , ,	\$1,014,974.00		' '	\$10,837,228.00
5995	South Newton School Corp	\$8,642,447.00	\$852,657.00	\$571,606.00	\$287,450.00	\$39,700.00 \$15,400.00	
		\$4,646,937.00	\$746,956.00	. ,	\$155,150.00	' '	\$6,136,049.00
6705	South Putnam Community Schools	\$5,921,579.00	\$579,850.00	\$644,960.00	\$238,600.00	\$25,700.00	\$7,410,689.00
6865	South Ripley Com Sch Corp	\$6,232,686.00	\$1,022,773.00	\$651,696.00	\$245,900.00	\$27,900.00	\$8,180,955.00
7445	South Spencer County Sch Corp	\$6,401,158.00	\$808,114.00	\$819,362.00	\$144,600.00	\$42,300.00	\$8,215,534.00
8020	South Vermillion Com Sch Corp	\$9,001,011.00	\$1,495,161.00	\$917,568.00	\$300,850.00	\$54,400.00	\$11,768,990.00
2100	Southeast Dubois Co Sch Corp	\$6,738,894.00	\$181,361.00	\$663,138.00	\$231,100.00	\$57,200.00	\$7,871,693.00
2455	Southeast Fountain School Corp	\$5,452,282.00	\$857,010.00	\$418,766.00	\$163,700.00	\$46,400.00	\$6,938,158.00
3115	Southern Hancock Co Com Sch Corp	\$18,908,978.00	\$1,012,722.00	\$1,854,574.00	\$265,350.00	\$126,600.00	\$22,168,224.00
8425	Southern Wells Com Schools	\$4,630,274.00	\$403,685.00	\$311,836.00	\$96,500.00	\$28,300.00	\$5,470,595.00
2110	Southwest Dubois Co Sch Corp	\$9,106,471.00	\$705,307.00	\$823,968.00	\$144,450.00	\$37,900.00	\$10,818,096.00
6260	Southwest Parke Com Sch Corp	\$5,273,000.00	\$977,830.00	\$515,368.00	\$256,800.00	\$29,400.00	\$7,052,398.00
7715	Southwest School Corp	\$8,953,554.00	\$1,217,466.00	\$813,142.00	\$280,700.00	\$49,600.00	\$11,314,462.00
7360	Southwestern Con Sch Shelby Co	\$3,079,432.00	\$277,569.00	\$252,088.00	\$86,200.00	\$32,400.00	\$3,727,689.00
4000	Southwestern-Jefferson Co Con	\$7,028,909.00	\$1,181,265.00	\$738,394.00	\$149,300.00	\$27,200.00	\$9,125,068.00
6195	Spencer-Owen Community Schools	\$12,932,823.00	\$1,978,160.00	\$1,784,540.00	\$527,950.00	\$71,700.00	\$17,295,173.00
6160	Springs Valley Com School Corp	\$4,524,234.00	\$645,860.00	\$467,470.00	\$142,400.00	\$14,700.00	\$5,794,664.00
9980	Steel City Academy/Global Leadership Acad	\$1,587,173.00	\$623,696.00	\$128,576.00	\$0.00	\$0.00	\$2,339,445.00
9960	Success Academy Primary School	\$3,411,631.00	\$1,055,794.00	\$427,504.00	\$0.00	\$0.00	\$4,894,929.00
1560	Sunman-Dearborn Com Sch Corp	\$20,000,489.00	\$955,760.00	\$1,946,784.00	\$562,650.00	\$179,000.00	\$23,644,683.00
7775	Switzerland County School Corp	\$7,693,307.00	\$1,197,387.00	\$889,964.00	\$269,700.00	\$27,900.00	\$10,078,258.00
3460	Taylor Community School Corp	\$6,686,164.00	\$1,324,692.00	\$716,848.00	\$105,550.00	\$24,700.00	\$8,857,954.00
	Tell City-Troy Twp School Corp						. , ,
$6350 \\ 9835$		\$7,508,067.00	\$975,565.00	\$1,019,182.00	\$274,050.00	\$30,800.00	\$9,807,664.00
	The Bloomington Project School	\$1,471,167.00	\$95,876.00	\$271,344.00	\$0.00	\$0.00	\$1,838,387.00
9460	Thea Bowman Leadership Academy	\$5,795,027.00	\$1,829,560.00	\$360,516.00	\$4,800.00	\$17,700.00	\$8,007,603.00
9740	Thurgood Marshall Leadership Academy	\$822,588.00	\$412,297.00	\$51,428.00	\$0.00	\$0.00	\$1,286,313.00
9350	Timothy L Johnson Academy	\$1,655,722.00	\$763,092.00	\$71,904.00	\$0.00	\$0.00	\$2,490,718.00
9940	Tindley Collegiate Academy	\$1,128,422.00	\$236,519.00	\$47,276.00	\$0.00	\$0.00	\$1,412,217.00
9425	Tindley Genesis Academy	\$1,334,069.00	\$331,645.00	\$60,904.00	\$0.00	\$0.00	\$1,726,618.00
9745	Tindley Preparatory Academy	\$759,312.00	\$148,298.00	\$56,452.00	\$0.00	\$0.00	\$964,062.00

9945	Tindley Renaissance Academy	\$2,625,954.00	\$638,172.00	\$127,932.00	\$0.00	\$0.00	\$3,392,058.00
9430	Tindley Summit Academy	\$1,471,167.00	\$474,239.00	\$72,928.00	\$0.00	\$0.00	\$2,018,334.00
7865	Tippecanoe School Corp	\$71,313,950.00	\$5,834,409.00	\$8,036,432.00	\$947,300.00	\$348,600.00	\$86,480,691.00
4445	Tippecanoe Valley School Corp	\$9,735,171.00	\$1,029,735.00	\$1,040,752.00	\$260,300.00	\$59,200.00	\$12,125,158.00
7945	Tippecanoe vaney School Corp	\$8,183,696.00	\$748,638.00	\$672,402.00	\$272,200.00	\$51,700.00	\$9,928,636.00
$7945 \\ 7935$	Tri-Central Community Schools	\$3,960,708.00	\$349,824.00	\$325,714.00	\$50,750.00	\$37,100.00	\$4,724,096.00
	-	' ' '	. /		' '	' '	
8535	Tri-County School Corp	\$3,796,560.00	\$407,441.00	\$390,366.00	\$186,200.00	\$23,200.00	\$4,803,767.00
4645	Tri-Creek School Corporation	\$17,341,737.00	\$1,203,463.00	\$1,396,914.00	\$928,350.00	\$117,200.00	\$20,987,664.00
5495	Triton School Corporation	\$4,793,842.00	\$487,112.00	\$374,672.00	\$101,500.00	\$22,400.00	\$5,779,526.00
4915	Tri-Township Cons School Corp	\$1,935,191.00	\$205,601.00	\$187,632.00	\$32,250.00	\$5,900.00	\$2,366,574.00
8565	Twin Lakes School Corp	\$12,607,743.00	\$1,240,499.00	\$950,918.00	\$451,650.00	\$72,800.00	\$15,323,610.00
7950	Union Co/Clg Corner Joint Sch Dist	\$7,144,915.00	\$726,009.00	\$728,052.00	\$165,500.00	\$34,900.00	\$8,799,376.00
6795	Union School Corporation	\$4,239,492.00	\$933,565.00	\$622,580.00	\$40,600.00	\$13,300.00	\$5,849,537.00
6530	Union Township School Corp	\$7,656,396.00	\$522,604.00	\$773,532.00	\$164,200.00	\$57,700.00	\$9,174,432.00
7215	Union-North United School Corp	\$6,227,413.00	\$751,069.00	\$576,956.00	\$132,300.00	\$33,900.00	\$7,721,638.00
6560	Valparaiso Community Schools	\$33,105,212.00	\$2,359,617.00	\$3,613,922.00	\$454,000.00	\$248,500.00	\$39,781,251.00
8030	Vigo County School Corp	\$76,321,402.00	\$14,624,240.00	\$8,818,654.00	\$2,164,650.00	\$394,100.00	\$102,323,046.00
4335	Vincennes Community Sch Corp	\$14,200,189.00	\$2,965,909.00	\$1,379,328.00	\$216,900.00	\$70,600.00	\$18,832,926.00
9935	Vision Academy	\$2,351,758.00	\$848,546.00	\$198,930.00	\$0.00	\$0.00	\$3,399,234.00
8060	Wabash City Schools	\$8,014,960.00	\$1,334,606.00	\$972,478.00	\$196,700.00	\$27,600.00	\$10,546,344.00
2285	Wa-Nee Community Schools	\$16,132,427.00	\$797,963.00	\$1,419,680.00	\$456,750.00	\$81,500.00	\$18,888,320.00
8130	Warrick County School Corp	\$53,771,470.00	\$3,720,765.00	\$5,931,142.00	\$862,100.00	\$293,600.00	\$64,579,077.00
4415	Warsaw Community Schools	\$36,759,138.00	\$3,779,576.00	\$3,897,460.00	\$1,225,350.00	\$260,800.00	\$45,922,324.00
1405	Washington Com Schools	\$13,720,662.00	\$2,469,771.00	\$1,833,184.00	\$293,300.00	\$60,300.00	\$18,377,217.00
4345	Wawasee Community School Corp	\$15,961,898.00	\$1,597,280.00	\$1,943,608.00	\$589,800.00	\$92,800.00	\$20,185,386.00
1885	Wes-Del Community Schools	\$4,666,605.00	\$648,015.00	\$432,496.00	\$47,300.00	\$36,500.00	\$5,830,916.00
6630	West Central School Corp	\$4,086,575.00	\$536,478.00	\$434,592.00	\$175,350.00	\$26,100.00	\$5,259,095.00
940	West Clark Community Schools	\$24,693,459.00	\$1,559,533.00	\$2,575,450.00	\$630,700.00	\$177,600.00	\$29,636,742.00
7875	West Lafayette Com School Corp	\$12,220,178.00	\$583,964.00	\$1,013,190.00	\$108,050.00	\$126,900.00	\$14,052,282.00
6065	West Noble School Corporation	\$12,536,399.00	\$1,525,171.00	\$993,036.00	\$237,400.00	\$63,300.00	\$15,355,306.00
8220	West Washington School Corp	\$4,192,035.00	\$634,442.00	\$420,420.00	\$136,550.00	\$22,400.00	\$5,405,847.00
615	Western Boone Co Com Sch Dist	\$8,779,545.00	\$688,827.00	\$887,466.00	\$202,100.00	\$72,700.00	\$10,630,638.00
3490	Western School Corp	\$13,862,717.00	\$1,299,778.00	\$993,010.00	\$161,250.00	\$106,600.00	\$16,423,355.00
8355	Western Wayne Schools	\$5,025,169.00	\$649,241.00	\$482,724.00	\$171,600.00	\$39,400.00	\$6,368,134.00
3030	Westfield-Washington Schools	\$41,308,946.00	\$1,372,369.00	\$4,299,344.00	\$1,125,700.00	\$294,100.00	\$48,400,459.00
4525	Westview School Corporation	\$11,637,511.00	\$676,159.00	\$1,134,036.00	\$160,950.00	\$44,400.00	\$13,653,056.00
2980	White River Valley Sch Dist	\$4,054,937.00	\$659,963.00	\$351,438.00	\$172,500.00	\$25,800.00	\$5,264,638.00
4760	Whiting School City	\$6,127,226.00	\$1,052,342.00	\$615,512.00	\$155,400.00	\$40,400.00	\$7,990,880.00
4455	Whitko Community School Corp	\$7,108,004.00	\$720,358.00	\$1,155,976.00	\$152,550.00	\$61,300.00	\$9,198,188.00
8665	Whitley Co Cons Schools	\$18,650,601.00	\$1,255,494.00	\$2,053,700.00	\$842,050.00	\$116,700.00	\$22,918,545.00
9845	Xavier School of Excellence	\$1,007,143.00	\$325,334.00	\$87,304.00	\$0.00	\$0.00	\$1,419,781.00
1910	Yorktown Community Schools	\$13,693,981.00	\$1,520,154.00	\$907,588.00	\$228,000.00	\$103,200.00	\$16,452,923.00
630	Zionsville Community Schools	\$35,835,413.00	\$283,802.00	\$3,528,616.00	\$198,100.00	\$327,500.00	\$40,173,431.00
000		\$5,428,623,210.00			/		\$6,906,170,566.00
	Statewide	ψο, τΔο, οΔο, Δτο. ο	ψ100,022,110.00	φοσο,τοι, ισο.σο	Ψ110,000,000.00	ΨΔ0,010,200.00	ψ0,000,170,000.00

					FY2017 Basic +	
Corp	Corp Name	Complexity per ADM	Complexity per ADM	Complexity per ADM	Complexity per ADM	Complexity per ADM
9545	21st Century Charter Sch of Gary	\$7,396.74	\$7,562.85	\$7,186.00	\$7,483.90	\$7,496.91
9970	Ace Preparatory Academy	-	-	-	\$6,464.33	\$6,452.56
0015	Adams Central Community Schools	\$5,189.93	\$5,192.48	\$5,370.68	\$5,439.78	\$5,518.96
5265	Alexandria Com School Corp	\$6,103.88	\$6,061.98	\$5,892.28	\$6,018.76	\$6,075.65
$5275 \\ 9790$	Anderson Community School Corp	\$6,717.55	\$6,658.06 \$6,030.07	\$6,540.54 \$6,074.76	\$6,749.56 \$6,221.90	\$6,844.32 \$6,314.53
9790 9715	Anderson Preparatory Academy Andrew Academy	\$6,073.11 \$7,259.35	\$6,030.07 \$7,485.59	\$6,074.76	\$6,221.90	\$6,314.33
9615	Andrew J Brown Academy	\$7,255.55	\$7,033.71	\$6,848.62	\$7,017.82	\$6,881.48
5470	Argos Community Schools	\$5,626.72	\$5,696.14	\$5,700.74	\$5,720.77	\$5,701.57
9685	Aspire Charter Academy	\$7,993.39	\$7,845.81	\$7,181.04	\$7,265.19	\$7,330.22
2435	Attica Consolidated Sch Corp	\$5,829.83	\$5,956.10	\$5,867.86	\$5,938.07	\$5,927.72
3315	Avon Community School Corp	\$5,120.94	\$5,182.39	\$5,373.12	\$5,452.52	\$5,525.68
9645	Avondale Meadows Academy	\$6,786.79	\$6,303.46	\$6,389.81	\$6,650.47	\$6,682.23
$1315 \\ 0365$	Barr-Reeve Com Schools Inc Bartholomew Con School Corp	\$5,000.77 \$5,525.29	\$5,178.72 \$5,535.13	\$5,330.55 \$5,647.70	\$5,369.00 \$5,737.41	\$5,458.44 \$5,816.94
6895	Batesville Community Sch Corp	\$5,162.06	\$5,195.24	\$5,412.89	\$5,523.30	\$5,620.53
2260	Baugo Community Schools	\$5,510.21	\$5,551.19	\$5,647.01	\$5,723.60	\$5,686.36
9830	Beacon Academy	\$5,907.84	\$6,352.39	\$6,142.43	ψο,20.00	ψο,οσοίσο
5380	Beech Grove City Schools	\$6,056.21	\$6,122.73	\$6,137.21	\$6,277.46	\$6,377.88
0395	Benton Community School Corp	\$5,684.39	\$5,687.37	\$5,737.37	\$5,821.28	\$5,984.34
0515	Blackford County Schools	\$5,960.89	\$5,888.49	\$5,934.85	\$6,106.52	\$6,263.57
2920	Bloomfield School District	\$5,562.07	\$5,615.25	\$5,740.16	\$5,879.67	\$5,905.77
9835	Bloomington Project School	\$5,418.38	\$5,377.34	\$5,483.72	\$5,526.13	\$5,616.64
3405	Blue River Valley Schools	\$5,507.94	\$5,553.81	\$5,679.10	\$5,810.66	\$5,909.67
5480	Bremen Public Schools	\$5,527.58	\$5,512.66	\$5,551.06	\$5,558.69	\$5,653.44
$0670 \\ 3305$	Brown County School Corporation Brownsburg Community Sch Corp	\$5,755.57 \$5,097.63	\$5,798.89 \$5,101.20	\$5,831.23 \$5,319.39	\$5,905.86 \$5,406.16	\$5,936.92 \$5,526.39
3695	Brownstown Cnt Com Sch Corp	\$5,547.68	\$5,557.61	\$5,672.48	\$5,770.32	\$5,720.33
9620	Burris Laboratory School	\$5,400.44	\$5,291.06	\$5,335.09	\$5,414.30	\$5,608.14
3455	C A Beard Memorial School Corp	\$5,758.39	\$5,724.30	\$5,793.20	\$5,947.62	\$5,981.51
9725	Canaan Community Academy	\$5,580.21	\$6,055.76	\$5,931.36	\$5,910.82	\$6,147.84
6340	Cannelton City Schools	\$6,922.78	\$7,046.98	\$6,550.08	\$6,664.27	\$6,583.14
9880	Career Academy at South Bend	\$6,047.53	\$6,114.01	\$6,091.50	\$6,191.11	\$5,999.56
9965	Career Academy Middle School			\$6,281.31	\$6,421.14	\$6,310.63
3060	Carmel Clay Schools	\$4,799.28	\$4,813.14	\$5,118.07	\$5,220.00	\$5,367.14
$9755 \\ 9710$	Carpe Diem - Meridian Campus Carpe Diem Northwest	\$6,694.87	\$6,346.14	\$6,181.49 \$7,311.26	\$6,419.36	\$6,513.77
9630	Carpe Diem Northwest Carpe Diem Shadeland			\$6,837.79	\$7,465.85 \$6,985.61	ф0,915.77
0750	Carroll Consolidated Sch Corp	\$5,458.18	\$5,577.59	\$5,670.38	\$5,771.73	\$5,715.38
2650	Caston School Corporation	\$5,714.87	\$5,642.61	\$5,615.61	\$5,687.86	\$5,796.77
4205	Center Grove Com Sch Corp	\$5,002.60	\$5,041.57	\$5,277.52	\$5,367.23	\$5,487.46
8360	Centerville-Abington Com Schs	\$5,498.79	\$5,541.10	\$5,659.22	\$5,756.16	\$5,839.24
6055	Central Noble Com School Corp	\$5,637.86	\$5,581.28	\$5,581.06	\$5,579.57	\$5,737.67
9445	Charles A Tindley Accelerated Schl	\$6,106.17	\$6,034.11	\$5,939.04	\$5,980.18	\$5,986.11
9310	Charter School of the Dunes	\$6,837.47	\$7,038.26	\$6,687.51	\$6,949.51	\$7,405.60
9380	Christel House Academy South	\$7,187.44	\$7,200.86	\$6,692.66	\$6,589.95	\$6,382.12
9395 9150	Christel House Academy West Circle City Preparatory Academy		\$6,895.21	\$6,659.86	\$6,929.70	\$6,808.93 \$7,404.88
4145	Clark-Pleasant Com School Corp	\$5,607.99	\$5,628.25	\$5,670.73	\$5,712.28	\$5,754.30
1000	Clarksville Com School Corp	\$6,262.34	\$6,648.56	\$6,279.21	\$6,224.73	\$6,090.86
1125	Clay Community Schools	\$5,755.57	\$5,775.49	\$5,883.91	\$6,031.50	\$6,113.16
1150	Clinton Central School Corp	\$5,503.82	\$5,619.53	\$5,695.15	\$5,768.20	\$5,888.43
1160	Clinton Prairie School Corp	\$5,720.90	\$5,702.47	\$5,688.18	\$5,802.17	\$5,875.34
6750	Cloverdale Community Schools	\$6,381.45	\$6,450.02	\$6,056.61	\$6,135.54	\$6,134.39
9320	Community Montessori Inc	\$5,285.42	\$5,441.56	\$5,505.00	\$5,519.76	\$5,462.34
1170	Community Schools of Frankfort	\$6,456.91	\$6,382.35	\$6,234.20	\$6,273.57	\$6,186.42
2270	Concord Community Schools	\$5,881.67	\$5,900.26	\$5,875.54	\$5,917.90	\$5,878.17
2440 1900	Covington Community Sch Corp Cowan Community School Corp	\$5,454.93 \$5,303.24	\$5,510.82 \$5,325.97	\$5,631.65 \$5,549.31	\$5,723.25 \$5,699.19	\$5,720.68 \$5,984.34
1300	Crawford Co Com School Corp	\$6,136.04	\$6,149.94	\$5,984.04	\$6,050.61	\$6,080.25
5855	Crawfordsville Com Schools	\$5,955.23	\$6,004.84	\$6,027.66	\$6,145.81	\$6,155.98
3710	Crothersville Community Schools	\$6,212.09	\$6,132.85	\$5,805.24	\$5,871.53	\$6,033.18
4660	Crown Point Community Sch Corp	\$5,081.64	\$5,115.42	\$5,352.53	\$5,462.07	\$5,560.72

					FY2017 Basic +	
C	C N				Complexity per	
Corp 5455	Corp Name Culver Community Schools Corp	ADM \$6,423.20	ADM \$6,348.38	ADM \$5,980.21	ADM \$6,070.43	*6,095.11
1940	Daleville Community Schools	\$5,381.25	\$5,537.13	\$5,637.93	\$5,728.56	\$5,870.38
9920	Damar Charter Academy	\$7,287.56	\$7,425.44	\$6,970.04	\$6,961.55	\$6,912.97
3325	Danville Community School Corp	\$5,218.25	\$5,247.53	\$5,429.64	\$5,516.57	\$5,598.94
1655	Decatur County Com Schools	\$5,627.64	\$5,654.39	\$5,731.09	\$5,814.20	\$5,872.15
1835	DeKalb Co Ctl United Sch Dist	\$5,482.34	\$5,555.32	\$5,629.56	\$5,685.03	\$5,777.66
1805	DeKalb Co Eastern Com Sch Dist	\$5,674.56	\$5,814.28	\$5,779.24	\$5,828.00	\$5,837.47
1875	Delaware Community School Corp	\$5,504.73	\$5,528.71	\$5,656.43	\$5,760.06	\$5,826.50
0755	Delphi Community School Corp	\$5,749.17	\$5,778.24	\$5,759.35	\$5,775.98	\$5,800.31
9870	Discovery Charter School	\$5,040.98	\$5,126.89	\$5,338.58	\$5,425.27	\$5,539.49
9795	Dr Robert H Faulkner Academy	\$6,999.07	\$6,799.33	\$6,433.54	\$6,640.56	\$6,924.65
9950	Dugger Ch Sch		4 2 4 2 2 2	\$5,933.80	\$6,068.66	\$6,475.91
6470	Duneland School Corporation	\$5,200.89	\$5,210.83	\$5,433.48	\$5,553.02	\$5,658.40
9405	Early Career Academy	#F COD 10	ФF ПЛАПС	\$5,714.72	# F 000 00	ФС 110 <i>4</i> 7
0255	East Allen County Schools East Chicago Lighthouse Charter	\$5,680.18	\$5,744.76	\$5,853.21 \$6,906.54	\$5,992.92 \$7,060.64	\$6,118.47 \$7,380.47
9595 9555	East Chicago Urban Enterprise Acad	\$7,419.22 \$7,562.84	\$7,274.22 \$7,201.12	\$6,758.25	\$6,916.60	\$6,906.96
2725	East Gibson School Corporation	\$5,826.70	\$5,676.77	\$5,578.97	\$5,684.68	\$5,878.17
6060	East Noble School Corp	\$5,676.53	\$5,667.24	\$5,731.79	\$5,805.71	\$5,895.16
6510	East Porter County School Corp	\$5,013.56	\$5,043.41	\$5,279.61	\$5,370.06	\$5,511.17
8215	East Washington School Corp	\$5,858.16	\$5,885.30	\$5,831.23	\$5,926.74	\$5,967.00
2815	Eastbrook Community Sch Corp	\$5,429.80	\$5,468.16	\$5,615.26	\$5,723.25	\$5,808.45
2940	Eastern Greene Schools	\$6,034.04	\$6,043.66	\$5,830.53	\$5,912.94	\$5,928.42
3145	Eastern Hancock Co Com Sch Corp	\$5,228.76	\$5,313.58	\$5,485.47	\$5,579.21	\$5,714.31
3480	Eastern Howard School Corp	\$5,281.31	\$5,281.01	\$5,504.31	\$5,642.92	\$5,738.02
6620	Eastern Pulaski Com Sch Corp	\$5,852.22	\$5,771.87	\$5,664.80	\$5,790.85	\$5,931.25
4215	Edinburgh Community Sch Corp	\$6,401.17	\$6,490.44	\$6,086.62	\$6,098.74	\$6,124.84
2305	Elkhart Community Schools	\$6,130.68	\$6,215.39	\$6,158.84	\$6,249.50	\$6,224.99
5280	Elwood Community School Corp	\$6,077.86	\$6,175.81	\$6,180.82	\$6,327.00	\$6,364.78
5910	Eminence Community School Corp	\$5,697.89	\$5,730.84	\$5,760.05	\$5,891.00	\$5,990.71
9365	Enlace Academy	\$7,852.61	\$7,732.23	#4.01 . 7.00	\$7,152.30	## 0 5 0 55
7995	Evansville Vanderburgh Sch Corp Fairfield Community Schools	\$5,882.59 \$5,141.50	\$5,936.50 \$5,117.72	\$6,017.89 \$5,318.69	\$6,178.72 \$5,391.65	\$6,272.77
$2155 \\ 9370$	Fairneid Community Schools Fall Creek Academy	\$5,141.50 \$7,166.02	\$5,117.72 \$7,314.43	\$5,518.69	\$5,391.65	\$5,483.57
2395	Fayette County School Corp	\$6,021.94	\$6,107.59	\$6,128.84	\$6,271.80	\$6,294.71
9390	Flanner House Elementary School	\$7,210.47	\$3,032.22	ψ0,120.04	ψ0,271.00	φ0,234.71
0370	Flat Rock-Hawcreek School Corp	\$5,763.63	\$5,715.56	\$5,674.22	\$5,725.73	\$5,863.66
0235	Fort Wayne Community Schools	\$6,282.38	\$6,275.02	\$6,270.49	\$6,430.34	\$6,478.03
4225	Franklin Community School Corp	\$5,583.77	\$5,553.94	\$5,667.94	\$5,763.95	\$5,807.39
2475	Franklin County Com Sch Corp	\$5,649.57	\$5,671.37	\$5,773.66	\$5,887.46	\$5,860.12
5310	Franklin Township Com Sch Corp	\$5,430.71	\$5,462.66	\$5,578.62	\$5,652.82	\$5,692.02
5245	Frankton-Lapel Community Schs	\$5,355.78	\$5,384.68	\$5,550.71	\$5,656.72	\$5,734.84
7605	Fremont Community Schools	\$5,748.01	\$5,777.53	\$5,737.37	\$5,806.06	\$5,795.36
8525	Frontier School Corporation	\$5,216.88	\$5,231.47	\$5,388.47	\$5,445.44	\$5,613.45
1820	Garrett-Keyser-Butler Com	\$5,718.56	\$5,784.67	\$5,805.76	\$5,865.52	\$5,866.49
4690	Gary Community School Corp	\$7,387.08	\$7,194.40	\$6,872.93	\$7,185.92	\$7,455.15
9535	Gary Lighthouse Charter School	\$7,428.33	\$7,167.75	\$6,811.06	\$7,127.88	\$7,375.52
9885	Gary Middle College	\$7,960.74	\$8,611.71	\$7,370.93	\$6,562.35	\$6,377.88 \$5,508.34
$9665 \\ 2315$	Geist Montessori Academy Goshen Community Schools	\$4,845.75 \$6,169.06	\$5,343.86 \$6,237.40	\$5,401.38 \$6,168.96	\$5,385.28 \$6,158.19	\$5,508.34 \$5,919.82
1010	Greater Clark County Schools	\$5,896.75	\$5,850.26	\$5,873.09	\$5,951.52	\$5,968.41
2120	Greater Jasper Con Schs	\$5,226.48	\$5,286.52	\$5,408.36	\$5,443.67	\$5,533.12
6755	Greencastle Community Sch Corp	\$5,619.41	\$5,813.56	\$5,826.69	\$5,885.69	\$5,956.73
3125	Greenfield-Central Com Schools	\$5,374.51	\$5,410.37	\$5,574.43	\$5,685.03	\$5,782.97
1730	Greensburg Community Schools	\$5,705.77	\$5,786.04	\$5,867.16	\$5,988.68	\$5,953.20
4245	Greenwood Community Sch Corp	\$5,636.78	\$5,681.92	\$5,763.19	\$5,858.44	\$5,904.00
4700	Griffith Public Schools	\$5,734.10	\$5,691.55	\$5,789.01	\$5,903.39	\$6,049.10
7610	Hamilton Community Schools	\$5,884.27	\$5,803.10	\$5,605.14	\$5,672.29	\$5,683.17
3025	Hamilton Heights School Corp	\$5,265.32	\$5,319.54	\$5,467.67	\$5,538.16	\$5,656.27
3005	Hamilton Southeastern Schools	\$4,901.17	\$4,898.00	\$5,175.64	\$5,271.32	\$5,399.34
9705	Hammond Academy of Science & Tech	\$5,660.40	\$6,131.06	\$5,892.98	\$6,007.43	\$6,033.53
4580	Hanover Community School Corp	\$5,203.63	\$5,153.95	\$5,376.26	\$5,480.83	\$5,559.31
9990	Heritage Inst of Arts and Tech	-	-	-	\$6,499.00	\$6,776.37

Corp	Corp Name				FY2017 Basic + Complexity per ADM	
9650	Herron Charter	\$5,899.12	\$5,767.68	\$5,524.89	\$5,590.54	IIII
9865	Hoosier Acad Virtual Charter	\$4,738.97	\$4,875.98	\$5,199.50	\$5,481.65	\$5,823.33
9805	Hoosier Academy - Indianapolis	\$5,210.79	\$5,344.04	\$5,468.72	\$5,597.26	\$6,032.47
9655	Hope Academy	\$4,754.50	\$5,088.84	\$5,327.08	\$5,431.28	\$5,980.81
3625	Huntington Co Com Sch Corp	\$5,610.73	\$5,637.88	\$5,751.33	\$5,868.35	\$5,906.13
9850	Imagine Life Sciences Acad - West	\$7,325.93	\$6,743.81	\$6,698.59	φυ,000.00	ψο,ουυ.15
9625	IN Acad for Sci Math Humanities	\$5,416.13	\$5,324.04	\$5,266.36	\$5,326.17	\$5,434.02
9035	IN Connections Career Academy HS Virtual Charter School	φυ,410.10	ψ0,024.04	φυ,200.50	φυ,υ20.17	\$5,286.47
9435	Indiana Achievement Academy		\$4,707.69			ψθ,200.47
9490	Indiana College Preparatory School		φ4,707.03	\$7,011.21	\$7,161.50	\$7,137.70
9905	Indiana Connections Academy	\$5,244.76	\$5,275.05	\$5,281.14	\$5,339.38	\$5,382.01
9765	Indiana Cyber Charter Sch Inc	\$4,854.56	\$4,518.20	φυ,201.14	φυ,υυυ.υυ	ψθ,502.01
9375	Indiana Math and Science Acad South	\$7,211.78	\$6,817.47	\$6,784.07	\$7,243.25	
9785	Indiana Math and Science Academy	\$6,912.90	\$6,736.47	\$6,607.18	\$6,757.35	\$6,617.47
9895	Indiana Math Science Academy North	\$5,911.83	\$6,767.07	\$6,605.09	\$6,733.64	\$6,599.42
9155	Indiana Virtual Pathways Academy	φυ,υ11.00	φο, το τ. σ τ	φο,οοσ.οσ	φυ, 100.04	\$5,528.17
9890	Indiana Virtual Fathways Academy	\$4,112.10	\$5,963.10	\$5,797.86	\$5,856.78	\$5,518.97
9780	Indianapolis Acad of Excel -Chlng Fnd Aca	φ4,112.10	\$7,338.17	\$6,982.26	\$7,265.20	\$7,155.39
9770	Indianapolis Lighthouse East		φ1,336.11	\$7,309.17	\$7,463.73	\$7,155.59 \$7,259.44
9670	Indianapolis Metropolitan High School	\$6,719.49	¢7 €0.4 00			\$7,239.44
5385	Indianapolis Metropolitan Filgh School Indianapolis Public Schools	' '	\$7,594.82 \$7,058.37	\$7,104.36	\$7,123.63	
9575	•	\$7,265.43 \$7,787.81	' '	\$6,731.74	\$6,971.81	\$6,934.56
9120	Indpls Lighthouse Charter School	Ф1,101.01	\$7,491.47	\$6,999.86	\$7,238.65	\$7,262.27 \$5,773.78
	Insight School of Indiana Inspire Academy	ec 740 fo	ec =70.49	ec 520.07	\$5,620.02	
9735 9860	International School of Columbus	\$6,746.59	\$6,570.42	\$6,530.07	\$6,729.03	\$7,001.80
	Irvington Community School	\$3,689.01	ቀ <i>ሮ</i> ዓዓሮ በዓ	ΦE 070 70	ቀ ሮ በበበ ሮበ	¢¢ 000 90
9330 6900	· ·	\$6,276.99	\$6,236.92	\$5,970.79 \$5,717.14	\$6,090.60	\$6,098.29 \$5,875.69
	Jac-Cen-Del Community Sch Corp	\$5,617.34	\$5,656.85		\$5,823.40	
3945	Jay School Corp	\$5,803.09	\$5,858.06	\$5,866.12	\$5,931.34	\$5,930.55 \$6,105.02
4015	Jennings County Schools John Glenn School Corporation	\$5,909.09	\$6,067.22	\$6,037.08	\$6,116.79	\$5,690.96
7150	*	\$5,543.11	\$5,653.02	\$5,698.64	\$5,749.79	
9495	Joshua Academy	\$7,045.40	\$7,057.56	\$6,817.91	\$6,936.77	\$6,860.24
3785	Kankakee Valley School Corp	\$5,407.41	\$5,451.19	\$5,585.95	\$5,676.89	\$5,776.25
9400	KIPP Indpls College Preparatory KIPP Indy Unite Elementary	\$7,290.30	\$7,109.85		\$7,212.46	\$7,473.20
$9410 \\ 7525$	· ·	¢¢ 007 40	\$7,353.96	ФС 027 09	\$7,363.22	\$7,512.48
3500	Knox Community School Corp Kokomo School Corporation	\$6,027.42 \$6,207.44	\$6,012.64 \$6,156.67	\$6,037.08 \$6,244.32	\$6,158.90 \$6,468.56	\$6,225.34 \$6,615.70
7855	Lafayette School Corporation	\$6,232.12	\$6,161.72	\$6,171.05	\$6,315.68	\$6,376.46
4615	Lake Central School Corp	\$5,024.99	\$5,050.29	\$5,286.94		\$5,518.25
4650	Lake Ridge Schools	\$7,160.02	\$7,053.39	\$6,797.68	\$5,379.61 \$7,006.14	\$7,066.92
4680	Lake Station Community Schools	\$6,732.18	\$6,636.97	\$6,450.17	\$6,536.16	\$6,626.67
4535	Lake Station Community Schools Lakeland School Corporation	\$5,826.85	\$5,894.30	\$5,839.60	\$5,849.59	\$5,751.12
3160	Lanesville Community School Corp	\$5,000.31	\$4,995.24	\$5,254.84	\$5,356.61	\$5,751.12 \$5,424.47
4945	LaPorte Community School Corp	\$5,726.33	\$5,810.81	\$5,889.84	\$6,015.57	\$6,125.19
$\frac{4945}{1620}$	Lawrenceburg Com School Corp	\$5,833.07	\$5,781.26			\$5,993.54
0665	Lebanon Community School Corp	\$5,564.59	\$5,626.41	\$5,773.66 \$5,704.92	\$5,947.27 \$5,783.06	\$5,843.84
1895	Liberty-Perry Com School Corp	\$5,716.91	\$5,749.40	\$5,826.69	\$5,763.06	\$6,059.72
2950	Linton-Stockton School Corp	\$5,720.39	\$5,779.16	\$5,865.77	\$5,991.51	\$5,961.69
0875	Logansport Community Sch Corp	\$5,720.39	\$5,779.10	\$5,999.74	\$6,149.70	\$6,123.78
5525	Logansport Community Sch Corp Logootee Community Sch Corp	\$5,846.79	\$5,841.59	\$5,643.87	\$5,726.08	\$5,787.92
	M S D Bluffton-Harrison				\$5,850.30	
$8445 \\ 6460$	M S D Boone Township	\$5,781.01 \$5,314.84	\$5,758.93 \$5,320.85	\$5,752.72 \$5,491.40	\$5,599.39	\$5,851.27 \$5,730.95
5300	M S D Decatur Township	\$6,022.86	\$6,058.05	\$6,051.38	\$6,152.89	\$6,207.65
	M S D Decatur Township M S D Lawrence Township					
5330	-	\$5,915.48	\$5,987.41	\$6,017.89	\$6,139.44	\$6,203.40
5925	M S D Martinsville Schools M S D Mount Vernon	\$5,718.56	\$5,725.49	\$5,820.76	\$5,941.25	\$5,992.83 \$6,065.74
6590	M S D Mount Vernon M S D North Posey Co Schools	\$5,856.26	\$5,799.33	\$5,668.99 \$5,468.09	\$5,825.88	\$6,065.74
6600 4860	· · · · · · · · · · · · · · · · · · ·	\$5,521.28	\$5,463.05	\$5,468.02	\$5,587.35	\$5,711.13
4860	M S D of New Durham Township	\$5,489.23	\$5,448.02	\$5,603.04	\$5,730.33	\$5,903.30
5340	M S D Perry Township	\$5,961.63	\$5,980.99 \$6,064.47	\$6,024.17	\$6,156.78	\$6,225.34
5350	M S D Pike Township	\$6,062.61	\$6,064.47	\$6,076.50	\$6,198.54	\$6,198.09
2960	M S D Shakamak Schools	\$6,258.49	\$6,189.42	\$5,932.76	\$6,044.95	\$6,201.28
0125	M S D Southwest Allen County Schools M S D Steuben County	\$4,912.59	\$4,931.94 \$5,652.10	\$5,209.14	\$5,313.08	\$5,459.86
$7615 \\ 8050$	M S D Steuben County M S D Wabash County Schools	\$5,680.64 \$5,461.78	\$5,652.10 \$5,571.37	\$5,735.63 \$5,672.82	\$5,825.53 \$5,760.41	\$5,833.93 \$5,931.25
0000	M 5 D Wabash County Schools	φυ,401.70	φυ,υ11.51	φυ,012.82	φυ, 100.41	φυ,συ1.20

Comp	Corp Name				FY2017 Basic + Complexity per ADM	Complexity per
Corp 8115	M S D Warren County	\$5,521.48	\$5,608.23	\$5,674.22	\$5,742.72	*5,865.07
5360	M S D Warren Township	\$6,192.82	\$6,397.95	\$6,342.36	\$6,480.60	\$6,506.70
5370	M S D Warren Township	\$5,871.62	\$5,950.26	\$5,982.30	\$6,095.91	\$6,126.61
5375	M S D Washington Township	\$6,437.72	\$6,500.70	\$6,375.51	\$6,468.92	\$6,422.11
5615	Maconaquah School Corp	\$6,325.55	\$6,200.45	\$5,928.92	\$6,076.44	\$6,111.39
3995	Madison Consolidated Schools	\$5,752.37	\$5,836.50	\$5,879.72	\$5,975.58	\$6,041.67
2825	Madison-Grant United Sch Corp	\$5,661.66	\$5,675.14	\$5,765.98	\$5,874.37	\$6,045.92
8045	Manchester Community Schools	\$5,825.25	\$5,855.88	\$5,797.38	\$5,868.70	\$5,813.41
9915	Marion Academy	φο,020.20	ψθ,0θθ.00	\$6,711.50	\$6,857.50	\$6,855.29
2865	Marion Community Schools	\$7,006.34	\$6,746.36	\$6,434.73	\$6,691.87	\$6,926.77
9955	Mays Community Academy	ψ1,000.01	ψο, ι 10.00	\$5,634.45	\$5,765.01	\$6,236.32
3640	Medora Community School Corp	\$6,424.09	\$6,315.79	\$6,197.57	\$6,358.15	\$6,604.73
4600	Merrillville Community School	\$5,917.77	\$6,009.89	\$6,022.42	\$6,130.94	\$6,228.88
4925	Michigan City Area Schools	\$6,400.26	\$6,339.23	\$6,395.40	\$6,634.19	\$6,839.01
2275	Middlebury Community Schools	\$5,317.86	\$5,276.43	\$5,404.87	\$5,444.38	\$5,503.39
6910	Milan Community Schools	\$5,553.16	\$5,570.91	\$5,680.85	\$5,777.04	\$5,873.57
3335	Mill Creek Community Sch Corp	\$5,290.26	\$5,354.41	\$5,505.70	\$5,588.77	\$5,591.16
2855	Mississinewa Community School Corp	\$5,967.57	\$6,039.24	\$6,073.71	\$6,213.05	\$6,313.82
5085	Mitchell Community Schools	\$5,720.39	\$5,869.53	\$5,911.12	\$6,013.80	\$6,059.01
6820	Monroe Central School Corp	\$5,773.39	\$5,822.28	\$5,864.37	\$5,955.41	\$6,025.39
5740	Monroe County Com Sch Corp	\$5,415.64	\$5,433.30	\$5,612.47	\$5,744.84	\$5,877.46
5900	Monroe-Gregg School District	\$5,374.51	\$5,390.64	\$5,542.34	\$5,634.78	\$5,761.03
9590	Monument Lighthouse Charter School	\$7,813.91				
5930	Mooresville Con School Corp	\$5,452.64	\$5,506.69	\$5,653.98	\$5,771.73	\$5,845.26
3135	Mt Vernon Community Sch Corp	\$5,149.72	\$5,159.46	\$5,366.84	\$5,457.47	\$5,559.31
1970	Muncie Community Schools	\$6,400.26	\$6,397.95	\$6,480.53	\$6,761.24	\$6,975.26
9730	Neighbors New Vista High School	\$5,377.15	\$6,762.14	\$6,250.34	\$6,182.97	\$6,150.32
8305	Nettle Creek School Corp	\$5,493.77	\$5,624.58	\$5,683.29	\$5,740.59	\$5,795.71
2400	New Albany-Floyd Co Con Sch	\$5,577.38	\$5,598.89	\$5,731.44	\$5,858.09	\$5,948.60
3445	New Castle Community Sch Corp	\$5,928.28	\$5,959.89	\$6,078.94	\$6,284.54	\$6,309.93
9340	New Community School	\$5,777.78	\$5,846.97	\$5,813.08	\$5,906.93	
4805	New Prairie United School Corp	\$5,407.87	\$5,462.66	\$5,593.28	\$5,682.55	\$5,735.90
9930	Nexus Academy of Indianapolis	\$6,178.61	\$5,994.93	\$5,926.83	\$6,061.94	\$6,225.72
4255	Nineveh-Hensley-Jackson United	\$5,285.42	\$5,358.07	\$5,514.42	\$5,603.63	\$5,625.84
3070	Noblesville Schools	\$5,128.70	\$5,142.03	\$5,357.77	\$5,452.16	\$5,530.29
0025	North Adams Community Schools	\$5,698.91	\$5,663.57	\$5,777.84	\$5,902.32	\$6,004.51
6375	North Central Parke Con Sch Corp	\$5,975.10	\$5,942.29	\$5,910.77	\$6,039.99	\$6,193.14
1375	North Daviess Com Schools	\$5,750.64	\$5,725.65	\$5,651.89	\$5,734.93	\$5,752.53
2735	North Gibson School Corp	\$5,691.15	\$5,733.29	\$5,853.21	\$6,001.42	\$6,165.54
3180	North Harrison Com School Corp	\$5,585.60	\$5,573.21	\$5,709.81	\$5,834.02	\$5,878.52
7515	North Judson-San Pierre Sch Corp	\$6,307.02	\$6,178.53	\$5,907.60	\$6,048.13	\$6,232.07
$4315 \\ 5075$	North Knox School Corp North Lawrence Com Schools	\$6,287.81 \$5,700.28	\$6,193.02 \$5,721.37	\$5,875.15 \$5,803.66	\$5,975.58 \$5,910.11	\$6,224.64 \$5,942.58
5620	North Lawrence Com Schools North Miami Community Schools	\$5,700.28 \$5,915.18				\$5,740.86
5835	North Montgomery Com Sch Corp	\$5,421.58	\$5,861.75 \$5,456.70	\$5,610.37 \$5,583.16	\$5,691.75 \$5,666.98	\$5,711.84
5945	North Newton School Corp	\$5,713.85	\$5,701.60	\$5,722.02	\$5,788.01	\$5,963.81
6715	North Putnam Community Schools	\$5,564.59	\$5,681.92	\$5,753.07	\$5,837.56	\$5,868.61
7385	North Spencer County Sch Corp	\$5,406.86	\$5,363.55	\$5,397.54	\$5,463.13	\$5,603.90
8010	North Vermillion Com Sch Corp	\$6,037.38	\$6,015.56	\$5,783.08	\$5,858.79	\$6,080.60
3295	North West Hendricks Schools	\$5,062.00	\$5,056.71	\$5,289.03	\$5,378.55	\$5,452.43
8515	North White School Corp	\$6,471.81	\$6,325.49	\$6,021.03	\$6,008.49	\$5,911.79
2040	Northeast Dubois Co Sch Corp	\$5,256.90	\$5,321.45	\$5,397.54	\$5,436.59	\$5,444.64
7645	Northeast School Corp	\$6,099.03	\$6,082.79	\$5,885.65	\$5,983.72	\$6,125.55
8375	Northeastern Wayne Schools	\$5,422.95	\$5,526.88	\$5,629.91	\$5,707.33	\$5,738.02
8435	Northern Wells Com Schools	\$5,278.11	\$5,286.06	\$5,446.04	\$5,520.11	\$5,616.28
0225	Northwest Allen County Schools	\$4,960.11	\$4,958.09	\$5,211.93	\$5,298.22	\$5,422.70
7350	Northwestern Con School Corp	\$5,377.26	\$5,418.62	\$5,566.41	\$5,662.38	\$5,718.91
3470	Northwestern School Corp	\$5,337.96	\$5,357.22	\$5,456.51	\$5,559.39	\$5,601.42
5625	Oak Hill United School Corp	\$5,477.34	\$5,499.78	\$5,633.40	\$5,761.47	\$5,851.63
9640	Options Charter Sch - Noblesville	\$5,618.04	\$5,710.82	\$5,751.68	\$5,812.79	\$5,758.90
9325	Options Charter School - Carmel	\$5,425.70	\$5,596.14	\$5,659.92	\$5,715.11	\$5,514.36
7495	Oregon-Davis School Corp	\$6,052.60	\$5,954.06	\$5,895.42	\$6,051.32	\$6,160.94
6145	Orleans Community Schools	\$5,798.77	\$5,869.06	\$5,846.93	\$5,918.60	\$5,893.03

					FY2017 Basic + Complexity per	
Corp	Corp Name	ADM	ADM	ADM	ADM	ADM
9030	Otwell Miller Academy Charter School	-	-	-	-	\$6,393.79
9720	Padua Academy	\$7,740.15	\$7,633.61			
6155	Paoli Community School Corp	\$6,101.29	\$6,076.92	\$5,995.21	\$6,167.04	\$6,115.64
9680	Paramount School of Excellence Inc	\$7,127.64	\$6,977.74	\$6,872.34	\$7,108.77	\$7,094.17
7175	Penn-Harris-Madison Sch Corp	\$5,215.06	\$5,215.42	\$5,410.10	\$5,502.06	\$5,596.46
6325	Perry Central Com Schools Corp	\$5,749.69	\$5,757.54	\$5,594.67	\$5,633.36	\$5,775.89
5635	Peru Community Schools	\$5,956.61	\$6,118.14	\$6,138.61	\$6,283.47	\$6,271.00
9045	Phalen Academy MS Charter School Phalen Ldrshp Acad - IN Inc	- Ф7 919 00	\$6,986.82	ес соз 71	ተር በጀር በ2	\$7,206.00 \$6,745.58
9925 6445	Pike County School Corp	\$7,313.86 \$5,513.87	\$5,620.91	\$6,693.71 \$5,724.11	\$6,950.93 \$5,826.24	\$5,865.07
0775	Pioneer Regional School Corp	\$5,474.58	\$5,549.35	\$5,629.21	\$5,688.92	\$5,715.73
3330	Plainfield Community Sch Corp	\$5,239.73	\$5,282.39	\$5,456.51	\$5,544.53	\$5,615.58
5485	Plymouth Community School Corp	\$5,842.38	\$5,894.30	\$5,842.04	\$5,854.55	\$5,810.22
6550	Portage Township Schools	\$5,844.66	\$5,825.03	\$5,882.51	\$5,990.09	\$6,064.67
6520	Porter Township School Corp	\$5,084.84	\$5,081.02	\$5,294.97	\$5,372.18	\$5,502.68
4515	Prairie Heights Com Sch Corp	\$6,015.27	\$5,854.84	\$5,644.21	\$5,710.51	\$5,772.35
6825	Randolph Central School Corp	\$5,841.91	\$5,903.90	\$5,948.80	\$6,064.41	\$6,079.89
6835	Randolph Eastern School Corp	\$6,364.63	\$6,360.17	\$6,086.27	\$6,178.72	\$6,229.95
6805	Randolph Southern School Corp	\$5,969.42	\$5,869.01	\$5,839.60	\$6,014.16	\$6,082.02
9690	Renaissance Academy Charter	\$5,583.92	\$5,332.75	\$5,405.57	\$5,572.84	\$5,602.48
3815	Rensselaer Central School Corp	\$5,608.90	\$5,682.38	\$5,775.75	\$5,883.57	\$6,014.07
5705	Richland-Bean Blossom C S C	\$5,394.62	\$5,420.92	\$5,603.74	\$5,736.34	\$5,779.78
8385	Richmond Community Schools	\$6,441.38	\$6,429.14	\$6,399.23	\$6,572.61	\$6,685.77
6080	Rising Sun-Ohio Co Com	\$5,613.29	\$5,577.69	\$5,587.00	\$5,682.20	\$5,733.07
4590	River Forest Community Sch Corp	\$6,760.85	\$6,606.67	\$6,422.61	\$6,602.69	\$6,742.39
2645	Rochester Community Sch Corp	\$5,748.26	\$5,794.76	\$5,839.60	\$5,926.04	\$6,024.68
9875	Rock Creek Community Academy	\$5,189.47	\$5,129.75	\$5,325.67	\$5,463.13	\$5,593.99
1180	Rossville Con School District	\$5,148.81	\$5,164.50	\$5,370.68	\$5,461.01	\$5,668.66
9465	Rural Community Schools Inc	\$6,007.31	\$5,947.05 \$5,670.45	\$6,041.62 \$5,776.45	\$6,219.06	\$6,305.33 \$5,002.47
6995 8205	Rush County Schools Salem Community Schools	\$5,660.99 \$5,743.69	\$5,670.45 \$5,790.17	\$5,776.45 \$5,871.00	\$5,894.18 \$5,993.63	\$5,923.47 \$6,082.72
4670	School City of East Chicago	\$7,668.32	\$7,526.70	\$7,089.71	\$7,280.06	\$7,293.42
4710	School City of Hammond	\$6,789.53	\$6,905.27	\$6,651.84	\$6,717.00	\$6,663.83
4730	School City of Hobart	\$5,568.70	\$5,632.38	\$5,717.48	\$5,803.59	\$5,890.56
7200	School City of Mishawaka	\$6,042.96	\$6,036.95	\$6,076.85	\$6,221.19	\$6,308.16
4720	School Town of Highland	\$5,374.51	\$5,409.45	\$5,558.04	\$5,652.47	\$5,772.35
4740	School Town of Munster	\$4,988.43	\$5,013.13	\$5,251.00	\$5,335.02	\$5,433.67
5400	School Town of Speedway	\$6,115.77	\$6,111.59	\$5,984.04	\$6,108.65	\$6,182.52
7230	Scott County School District 1	\$6,536.65	\$6,602.94	\$6,267.70	\$6,344.70	\$6,272.06
7255	Scott County School District 2	\$5,723.13	\$5,897.96	\$5,921.24	\$6,012.39	\$6,109.27
9485	SE Neighborhood Sch of Excellence	\$7,338.73	\$7,202.51	\$6,928.86	\$7,050.02	\$7,107.97
9985	Seven Oaks Classical School	-	-	-	\$5,681.49	\$5,932.32
3675	Seymour Community Schools	\$5,820.45	\$5,848.43	\$5,859.49	\$5,925.33	\$5,929.13
7285	Shelby Eastern Schools	\$5,754.85	\$5,680.62	\$5,605.49	\$5,751.56	\$5,721.75
7365	Shelbyville Central Schools	\$5,829.13	\$5,844.76	\$5,896.82	\$6,003.54	\$6,017.61
3435	Shenandoah School Corporation Sheridan Community Schools	\$5,467.27	\$5,487.43 \$5,424.22	\$5,663.40 \$5,566.41	\$5,806.06	\$5,758.90 \$5,722.45
3055	· · · · · · · · · · · · · · · · · · ·	\$5,498.65			\$5,660.26	
5520 9315	Shoals Community School Corp Signature School Inc	\$6,452.58 \$6,219.53	\$6,447.84 \$6,175.71	\$6,041.20 \$6,017.89	\$6,119.26 \$6,178.72	\$6,045.92 \$6,272.77
9760	Smith Academy for Excellence	\$6,769.44	\$6,705.29	\$6,557.98	\$6,681.26	\$7,140.88
8625	Smith-Green Community Schools	\$5,395.80	\$5,360.30	\$5,411.85	\$5,487.20	\$5,518.25
0035	South Adams Schools	\$5,738.13	\$5,765.93	\$5,717.14	\$5,761.12	\$5,843.84
7205	South Bend Community Sch Corp	\$6,383.81	\$6,351.16	\$6,343.06	\$6,518.46	\$6,639.41
4940	South Central Com School Corp	\$5,184.44	\$5,237.90	\$5,435.22	\$5,535.68	\$5,652.73
1600	South Dearborn Com School Corp	\$5,591.54	\$5,620.45	\$5,791.45	\$5,963.19	\$6,022.91
2765	South Gibson School Corp	\$5,167.54	\$5,164.96	\$5,384.98	\$5,489.68	\$5,632.56
3190	South Harrison Com Schools	\$5,665.10	\$5,633.75	\$5,748.54	\$5,865.52	\$5,914.62
3415	South Henry School Corp	\$5,643.17	\$5,675.50	\$5,770.17	\$5,877.20	\$5,862.95
4325	South Knox School Corp	\$5,139.21	\$5,288.35	\$5,451.62	\$5,529.67	\$5,672.20
5255	South Madison Com Sch Corp	\$5,247.04	\$5,370.46	\$5,525.24	\$5,616.02	\$5,625.13
5845	South Montgomery Com Sch Corp	\$5,469.09	\$5,481.92	\$5,636.54	\$5,755.81	\$5,793.23
5995	South Newton School Corp	\$6,139.84	\$6,194.61	\$5,990.32	\$6,060.52	\$6,120.59
6705	South Putnam Community Schools	\$5,612.09	\$5,678.18	\$5,708.41	\$5,757.22	\$5,789.34

C.	g. v	Complexity per	Complexity per	Complexity per	FY2017 Basic + Complexity per	Complexity per
Corp	Corp Name	ADM	ADM	ADM	ADM	ADM
6865	South Ripley Com Sch Corp	\$5,921.96	\$5,891.24	\$5,856.70	\$5,977.00	\$6,138.29
7445	South Spencer County Sch Corp	\$5,603.88	\$5,643.84	\$5,752.72	\$5,866.58	\$5,938.69
8020	South Vermillion Com Sch Corp	\$5,713.99	\$5,741.09	\$5,851.81	\$5,992.57	\$6,148.90
2100	Southeast Dubois Co Sch Corp	\$5,151.04	\$5,195.43	\$5,309.62	\$5,332.54	\$5,414.91
2455	Southeast Fountain School Corp	\$5,637.23	\$5,701.18	\$5,835.06	\$5,989.74	\$6,101.83
0815	Southeastern School Corp	\$5,597.77	\$5,512.59	\$5,577.92	\$5,731.74	\$5,851.98
3115	Southern Hancock Co Com Sch Corp	\$4,980.21	\$5,026.43	\$5,287.29	\$5,398.72	\$5,555.41 \$5,732.72
8425	Southern Wells Com Schools	\$5,321.00	\$5,347.65	\$5,530.47	\$5,652.47	' '
2110	Southwest Dubois Co Sch Corp	\$5,593.37	\$5,697.05	\$5,676.31	\$5,670.17	\$5,681.40
6260	Southwest Parke Com Sch Corp	\$6,322.08 \$6,039.98	\$6,223.72	\$6,044.75	\$6,211.63	\$6,250.83 \$5,990.00
7715 7360	Southwest School Corp	1 /	\$6,096.02 \$5,553.00	\$5,866.81	\$5,953.29	
	Southwestern Con Sch Shelby Co Southwestern-Jefferson Co Con	\$5,625.47 \$6,276.33	\$6,327.43	\$5,590.83 \$5,979.16	\$5,692.46	\$5,748.29 \$6,159.17
$4000 \\ 6195$	Spencer-Owen Community Schools	\$5,813.41	\$5,821.21	\$5,897.52	\$6,070.43 \$6,044.95	\$6,079.54
6160	Springs Valley Com School Corp	\$5,830.80	\$5,754.30	\$5,827.74	\$5,969.56	\$6,025.75
9980	Steel City Academy/Global Leadership Acad	Ф 0,030.00	φ ₀ , 104.30	Φ0,041.14	\$7,113.72	\$7,345.08
9960	Success Academy Primary School	•	•	\$6,817.91	\$6,965.44	\$6,904.83
1560	Sunman-Dearborn Com Sch Corp	\$5,126.87	\$5,145.70	\$5,347.30	\$5,428.45	\$5,524.98
7775	Switzerland County School Corp	\$6,178.32	\$6,061.05	\$5,913.57	\$6,037.51	\$6,093.69
3460	Taylor Community School Corp	\$6,011.69	\$5,995.97	\$5,958.57	\$6,142.98	\$6,317.71
6350	Tell City-Troy Twp School Corp	\$5,834.70	\$5,797.02	\$5,784.82	\$5,917.90	\$5,958.15
9460	Thea Bowman Leadership Academy	\$6,988.95	\$7,017.65	\$6,580.75	\$6,776.81	\$6,937.75
9740	Thurgood Marshall Leadership Academy	\$7,519.66	\$7,017.05 \$7,348.38	\$7,105.42	\$7,295.97	\$7,915.93
9350	Timothy L Johnson Academy	\$7,519.00	\$7,493.32	\$7,105.42 \$7,314.05	\$7,607.41	\$7,703.23
9940	Tindley Collegiate Academy	\$6,448.23	\$6,196.00	\$6,098.83	\$6,229.33	\$6,378.23
9425	Tindley Genesis Academy	φ0,440.25	φ0,130.00	\$6,960.61	\$7,110.18	\$6,583.85
9745	Tindley Preparatory Academy	\$6,393.14	\$6,361.26	\$6,116.64	\$6,253.04	\$6,302.85
9945	Tindley Renaissance Academy	\$6,612.66	\$6,492.33	\$6,295.96	\$6,434.59	\$6,554.47
9430	Tindley Summit Academy	φ0,012.00	\$6,335.13	\$6,390.86	\$6,738.24	\$6,972.78
7865	Tippecanoe School Corp	\$5,409.70	\$5,429.63	\$5,560.13	\$5,641.15	\$5,704.40
4445	Tippecanoe Valley School Corp	\$5,860.66	\$5,923.65	\$5,874.49	\$5,897.72	\$5,830.75
7945	Tipton Community School Corp	\$5,380.45	\$5,496.60	\$5,644.91	\$5,761.47	\$5,755.37
7935	Tri-Central Community Schools	\$5,695.14	\$5,693.00	\$5,629.91	\$5,702.02	\$5,738.73
8535	Tri-County School Corp	\$6,048.75	\$5,908.52	\$5,631.95	\$5,697.77	\$5,838.89
4645	Tri-Creek School Corp	\$5,136.93	\$5,152.12	\$5,380.45	\$5,490.74	\$5,638.93
5495	Triton School Corporation	\$5,548.59	\$5,529.17	\$5,634.10	\$5,714.40	\$5,808.80
4915	Tri-Township Cons School Corp	\$5,703.46	\$5,742.48	\$5,587.34	\$5,669.81	\$5,833.22
8565	Twin Lakes School Corp	\$5,694.34	\$5,717.70	\$5,736.32	\$5,776.34	\$5,791.82
7950	Union Co-Clg Corner Joint Sch Dist	\$5,607.99	\$5,714.48	\$5,757.61	\$5,821.99	\$5,808.80
6795	Union School Corporation	\$6,270.68	\$6,134.07	\$5,968.69	\$6,175.53	\$6,434.15
6530	Union Township School Corp	\$5,039.15	\$5,075.97	\$5,340.67	\$5,469.15	\$5,632.92
7215	Union-North United School Corp	\$5,639.06	\$5,713.57	\$5,762.14	\$5,831.54	\$5,908.96
9480	University Heights Preparatory Acd	\$7,294.87	\$7,130.03	, . ,	, , , , , , ,	, -,
6560	Valparaiso Community Schools	\$5,206.83	\$5,292.94	\$5,483.37	\$5,590.89	\$5,648.84
9360	Veritas Academy	\$6,274.15	\$6,355.75	\$6,371.67	\$6,572.96	. ,
8030	Vigo County School Corp	\$5,822.28	\$5,837.42	\$5,978.81	\$6,175.89	\$6,283.38
4335	Vincennes Community Sch Corp	\$5,958.43	\$5,991.54	\$6,061.15	\$6,224.02	\$6,374.34
9935	Vision Academy		\$7,380.55	\$6,939.68	\$7,143.45	\$7,175.57
8060	Wabash City Schools	\$6,516.18	\$6,375.39	\$5,983.35	\$6,055.92	\$6,151.03
2285	Wa-Nee Community Schools	\$5,449.90	\$5,399.36	\$5,479.19	\$5,500.29	\$5,533.82
8130	Warrick County School Corp	\$5,284.96	\$5,301.20	\$5,467.67	\$5,552.67	\$5,637.87
4415	Warsaw Community Schools	\$5,706.68	\$5,732.37	\$5,736.67	\$5,765.72	\$5,815.17
1405	Washington Com Schools	\$5,957.52	\$6,123.19	\$6,079.99	\$6,160.67	\$6,222.16
4345	Wawasee Community School Corp	\$5,656.88	\$5,614.95	\$5,666.89	\$5,714.40	\$5,800.66
1885	Wes-Del Community Schools	\$5,557.02	\$5,663.57	\$5,767.38	\$5,881.09	\$6,005.22
6630	West Central School Corp	\$6,153.17	\$6,017.66	\$5,829.13	\$5,904.45	\$5,965.23
0940	West Clark Community Schools	\$5,381.37	\$5,386.06	\$5,502.91	\$5,558.33	\$5,606.02
7875	West Lafayette Com School Corp	\$5,309.75	\$5,202.95	\$5,201.11	\$5,318.74	\$5,524.98
6065	West Noble School Corporation	\$6,229.37	\$6,152.54	\$6,106.51	\$6,100.86	\$5,914.51
8220	West Washington School Corp	\$6,404.28	\$6,269.00	\$5,954.95	\$6,060.52	\$6,071.04
0615	Western Boone Co Com Sch Dist	\$5,400.56	\$5,475.96	\$5,554.20	\$5,593.37	\$5,686.71
3490	Western School Corp	\$5,262.57	\$5,275.05	\$5,495.93	\$5,630.53	\$5,767.40
8355	Western Wayne Schools	\$5,895.57	\$5,952.50	\$5,877.28	\$5,936.30	\$5,954.26

		FY2014 Basic +	FY2015 Basic +	FY2016 Basic +	FY2017 Basic +	FY2018 Basic +
		Complexity per				
Corp	Corp Name	ADM	ADM	ADM	ADM	ADM
3030	Westfield-Washington Schools	\$4,963.76	\$4,961.76	\$5,217.16	\$5,306.36	\$5,448.18
4525	Westview School Corporation	\$5,566.41	\$5,386.51	\$5,542.69	\$5,580.98	\$5,579.37
2980	White River Valley Sch Dist	\$6,274.86	\$6,216.01	\$5,916.28	\$6,032.91	\$6,131.21
4760	Whiting School City	\$6,734.91	\$6,551.75	\$6,140.96	\$6,179.43	\$6,178.63
4455	Whitko Community School Corp	\$5,576.01	\$5,613.11	\$5,673.17	\$5,728.91	\$5,807.39
8665	Whitley Co Cons Schools	\$5,429.38	\$5,418.82	\$5,513.03	\$5,607.53	\$5,627.96
9845	Xavier School of Excellence	\$6,152.62	\$6,542.90	\$6,561.82	\$6,814.32	\$6,976.32
1910	Yorktown Community Schools	\$5,248.41	\$5,328.72	\$5,543.73	\$5,685.74	\$5,858.35
0630	Zionsville Community Schools	\$5,044.27	\$4,960.82	\$5,045.85	\$5,152.76	\$5,314.76
	Statewide	\$5,783.75	\$5,791.18	\$5,835.31	\$5,948.13	\$6,011.68