DEPARTMENT OF EDUCATION

Working Together for Student Success

Indiana K-12 State Tuition Support Annual Report

Prepared by the Indiana Department of Education Office of School Finance
May 2017

FY 2014 to FY 2017

INDIANA K-12 STATE TUITION SUPPORT

School funding follows a statutory formula created and revised by the Indiana General Assembly as part of the biennium budget process, located at Indiana Code 20-43. The purpose of this report is to provide an overview of the State Tuition Support formula from FY2014-2017. It is important to keep in mind that when the Indiana General Assembly appropriates funds for state tuition support, the appropriation supports three different programs: 1) state tuition support; 2) Choice Scholarship program; and 3) the Mitch Daniels Early Graduation Scholarship program. The school funding formula only applies to state tuition support while the other two programs operate under different parameters. References throughout this report to school funding, state tuition support and school formula apply to the same.

Recent History

The school funding formula was originally designed on a calendar year basis and transitioned to a fiscal year basis during the 2012-13 school year and then operated solely a fiscal year basis beginning with the 2013-2014 school year. The state fiscal year runs from July 1 to June 30. Prior to calendar 2009, state tuition support for every school corporation was divided into a state portion and a local portion, with the local portion being funded by property taxes and the state portion being funded by the state general fund. School corporations that had a higher assessed value raised the majority of tuition support funds through property tax dollars with less financial support from the state while school corporations with a lower assessed value received greater financial support funding from the state and less funds raised through local property taxes. However, school corporations can still raise general fund operating funds through a referendum process. In fiscal years 2009 and 2010, federal ARRA Stimulus funding supplemented state tuition support.

Special education preschool was included in the school formula beginning in calendar year 2009. Prior to 2009, special education preschool was funded by a mixture of a state appropriation and local property taxes. The full day kindergarten grant was included as part of the school funding formula rather than as a separate appropriation beginning in fiscal year 2014.

Turnaround school payments were based on the applicable public school corporations state tuition support grant amounts beginning in fiscal year 2013. School choice scholarships and Mitch Daniels early graduation scholarships were not part of the state tuition support formula but were paid from the tuition support appropriation beginning in fiscal year 2012. Calculations for tuition for adult charter schools were removed from the state tuition support formula in fiscal year 2014 and given a separate appropriation.

State Tuition Support Cap

State tuition support funding was required to fit within the calendar year caps when the school formula was on a calendar year basis, as well as within the fiscal year appropriation. If state tuition support, combined with school choice scholarships and the Mitch Daniels early graduation scholarships, exceeded the cap or appropriation, the law required each school corporation be reduced proportionally according to the percentage of state tuition support they received compared to the total state tuition support for all school corporations in the state. State law requires the Department of Education (Department) to distribute state tuition support funds in a schedule that provides at least twelve payments with one payment made at least every 40 days. (I.C. 20-43-2-1) The payment schedule was set by the State Budget Agency and the Governor's office. Beginning in fiscal year 2014, legislation allowed up to \$25 million to be transferred to tuition support from the state tuition reserve account if tuition support exceeded the appropriation and the amount of choice scholarship distributions exceeded the amount estimated for choice scholarship distributions during the legislative session. (I.C. 20-43-2-7.5)

The state tuition support formula has been based for many years on a foundation amount for every student. There have been several types of transition, or smoothing, methods used in the school formula. In FY2017, all school corporations received the foundation amount for each student as part of the basic tuition support grant.

INDIANA K-12 STATE TUITION SUPPORT FUNDING

Since 2003, a variety of grants have been part of the school formula: a honors diploma grant, a career and technical grant, a special education grant, a complexity index grant, an at-risk index grant, a growing enrollment grant, a remediation grant, a primetime grant, a restoration grant, a small schools grant, and a kindergarten grant.

In fiscal year 2017, there were six types of schools funded through the tuition support formula: traditional public schools, charter schools, virtual charter schools, turnaround schools, innovation network schools, and innovation network charter schools. With the exception of three innovation network charter schools, the students attending turnaround schools, innovation network schools, and innovation network charter schools were included in the funding formula as part of the calculations of the original traditional public school corporation. Funding for the turnaround school students was then withheld and transferred to the turnaround schools by the Department of Education. Funding for the innovation network schools and the innovation network charter schools was distributed by the traditional public school corporation to which they

belonged per their agreement. For purposes of this report, the funding for turnaround schools, innovation network schools, and innovation network charter schools was not reported separately but included in the funding of the original public school corporation unless the calculations for the school were performed separately as part of the school funding formula.

Average Daily Membership (ADM)

The school funding formula used **Average Daily Membership (ADM)** for the student counts. The Average Daily Membership was a count of students enrolled and expected to be in attendance for Kindergarten through Grade 12 in Indiana public school corporations and all charter schools on a particular day. For public school corporations that did not offer a full-day kindergarten students were counted as one-half (1/2) for membership. For public school corporations that offered a full-day kindergarten program, kindergarten students counted as one (1) for membership. The change in the manner in which full-day kindergarten students were counted in the ADM began with the FY2016 school funding formula. Enrollment differed from ADM for fiscal years 2014 to 2017 in that enrollment counted all students as 1 while ADM dual enrollment was on a full time equivalent basis. The Department pulls Pupil Enrollment from the Real Time data collection while ADM is collected through the Membership data collection.

A single student count, taken in the fall, was used for the school formula prior to fiscal year 2014. Beginning in fiscal year 2013, two student counts were taken: one in the fall and one in the spring. Although the February 2013 count was not used for funding purposes, it was a required count. Both count dates annually required approval of the State Board of Education.

The ADM was the sum of the following:

• Resident Enrollment

• Resident enrollment for a school corporation included those students with legal settlement in, and who enrolled and attended school in the school corporation. For a charter school, resident enrollment included Indiana students who enrolled and attended an individual charter school, regardless of legal settlement. Foreign exchange students, who resided in, and attended the school corporation were also considered for resident enrollment.

• Transfers Out

- Transfers out for a school corporation were resident students who, for various reasons, were transferred out to another school corporation or out of State. This term did not apply to charter schools. Reasons include:
 - An agreement between the corporation of legal settlement and the servicing corporation;

- A "better accommodation" student transfer agreement under I.C. 20-26-11-5 between the corporation of legal settlement and the student's parent(s);
- A "better accommodation" order by the State Board of Education;

The student was served by a public or private school under a contract for residential or alternative services through the State Superintendent of Public Instruction.

Cash transfers

• Cash transfers for a school corporation included students with legal settlement in another school corporation who enrolled and attended school another school corporation based on an agreement between the parent(s) and the school corporation the student attended. Cash transfers may or may not have included students whose parent(s) paid tuition to the school corporation the student attended. This term did not apply to charter schools.

• State Obligations

- State obligations for a school corporation included any student placed into the school corporation as a result of State action and included:
 - State placement into an institution located within the corporation that is operated by the Division of Disability, Aging, and Rehabilitative Services, or the Division of Mental Health.
 - State placement by either of the above agencies into an institution, public or private facility, a home, group home, or alternative family setting within the school corporation.
 - Student who enrolled and attended the school corporation and who were children of State employees living on State property.
- State obligations for a charter school included students who enrolled and attended the charter school and who were children of State employees living on State property.

• Placements In

• For a school corporation, this included a student who enrolled and attended the school corporation as a result of placement by Indiana county welfare, Indiana courts, Indiana licensed child-placing agencies, or by a parent or guardian in a State licensed private or public health care facility, child care facility, or foster home located in the school corporation. This placement into the school corporation was for non-educational reasons. This term did not apply to charter schools.

• Dual Enrollment

• For a school corporation or charter school, this included any student who enrolled in a public school and a nonpublic or home school, who had legal settlement in the school corporation and who received instructional services from the

school corporation. These students were counted on a full-time equivalency basis, based on the number of periods served in the day by the public school and must have received 180 days of instruction.

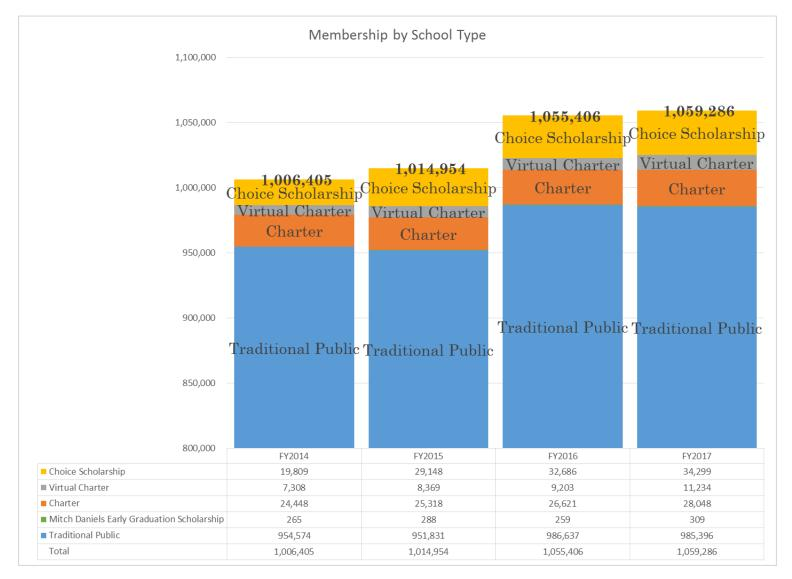
For funding purposes, the ADM count was taken two times a year. The first count date was the second Friday after Labor Day, as established by the State Board of Education and reflected in the Board's rule, which can be found in 511 IAC 1-3-1. This was referred to as the "fall" count and provided basic tuition support and complexity grant funding for July through December. A second ADM count was taken on a date established by the State Board of Education for some time in February. This was referred to as the "spring" count and provided basic tuition support and complexity grant funding for January through July. Indiana code 20-43-1-23 defined a charter school as a school corporation.

State tuition support amounts varied by school corporation based on student counts. The state tuition support formula was set by law but the grant amounts distributed to a school corporations varied based on that school's data and the grant parameters. Current data was often collected the same year of the tuition support distribution. Estimated data was used when necessary until actual data was available. As actual data became available, the Department adjusted the five grants so that the amount the school corporation received was the same amount that would have been received if the actual data had been available immediately. This reconciliation process occurred periodically throughout the school year as new current year student data was collected. The Department recalculated and reconciled basic and complexity grant funding in November and April, special education funding in February, and Career and Technical Education and Honors grant funding in December. The statewide distribution of funds were required to fit within the tuition support appropriation.

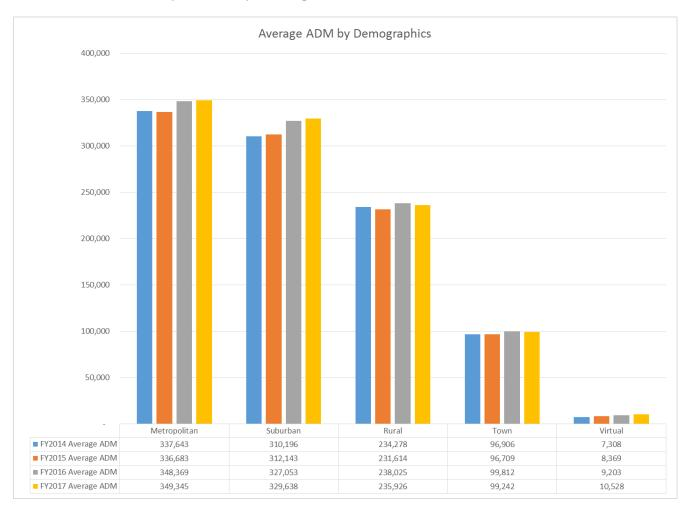
Table 1 below show statewide membership counts for FY2014-FY2016.

Table 1: Average Daily Membership (ADM) and Scholarship Totals					
	FY2014	FY2015	FY2016	FY2017	
School Corporation Fall ADM	989,696.28	988,647.02	1,024,916.24	1,027,134.65	
School Corporation Spring ADM	982,965.11	982,388.84	1,020,006.00	1,022,221.38	
Choice Scholarships	19,809.00	29,148.00	32,686.00	34,299.00	
Mitch Daniels Early Graduation Scholarship	265.00	288.00	259.00	309.00	

The following chart shows the average of the fall and spring ADM and the scholarship counts.



The following chart shows the average of the fall and spring ADM by Metropolitan, Suburban, Rural, Town, and Virtual Charter, as traditionally defined by the Department.



Appendix A provides a breakdown of the statewide totals for membership by school corporation from FY2014 through FY2017.

State Tuition Support Grants

In fiscal years 2014 and 2015, the state tuition support formula was comprised of six grants. Beginning with fiscal year 2016, the full day kindergarten grant was removed when the student count for kindergarteners was moved from ½ to 1 ADM, which resulted in five grants. All state tuition support grants were deposited in the school corporations' general fund.

The fiscal year appropriations for state tuition support are shown in Table 2 below:

Table 2: State Tuition Support Appropriations				
FY2014 FY2015 FY2016 FY2017				
\$6,622,800,000	\$6,691,600,000	\$6,820,300,000	\$6,980,500,000	

Appendix B provides a breakdown of the state tuition support totals by school corporation from FY2014 through FY2017.

1. Basic Grant. The Basic Grant for fiscal year 2014 to fiscal year 2016 was comprised of a base amount per student, which consisted of the foundation amount plus a transition to foundation amount. The base amount per student was multiplied by the number of students to calculate the Basic Grant, based on the fall and spring ADM counts. Virtual charter schools received 90% of the foundation amount per student without a transition to foundation as part of the calculation. Charter schools were funded identically to traditional public schools with the exception of new charter schools. New charter schools were funded at the foundation amount per student beginning fiscal year 2016. The fiscal year 2017 basic grant was the same for all school corporations and was set at the foundation amount with the exception of virtual charter schools who received 90% of the foundation amount. Table 3 below shows the foundation amount for fiscal years 2014 to 2017.

Table 3: Foundation Amounts					
FY2014 FY2015 FY2016 FY201					
\$4,569	\$4,587	\$4,967	\$5,088		

Table 4 shows the amounts distributed for the Basic Grant for fiscal years 2014 to 2017.

Table 4: Basic Grant Totals					
FY2014	FY2015	FY2016	FY2017		
\$4,560,189,077	\$4,555,903,176	\$5,074,826,228	\$5,207,854,356		

The Department reconciles the Basic grant in November for the fall count and in April for the spring count. Specific data collection requirements for membership counts were provided in the DOE-ME Membership Report layout.

- 2. <u>Complexity Grant.</u> The Complexity Grant utilizes demographic factors to provide additional funding based on the school corporation's percentage of students who met certain criteria as described for fiscal years 2014 2017. In fiscal year 2014, additional funding was based on the school corporation percentages of students who qualified for a free or reduced lunch in fiscal year 2013, with an additional augmentation for those school corporations with a percentage of at least 33%. In fiscal year 2015, complexity funding was based on the percentage of students eligible for free textbooks in 2014, with an additional augmentation for those school corporations with a percentage of at least 25%. The complexity index for fiscal years 2016 and 2017 used the sum of the following data:
 - a. The percentage of students who qualified for Supplemental Nutrition Assistance Program (SNAP), Temporary Assistance for Needy Families (TANF), or who received foster care services in FY 2015; plus
 - b. A transitional percentage based on the FY 2015 year complexity index; plus
 - c. An augmentation for traditional public school corporations whose complexity percentage decreased by more than one tenth from the previous year and whose fiscal year 2015 percentage of English Language Learners was at least 25%.

The calculation results were multiplied by \$3,489 to determine the fiscal year 2016 complexity grant and by \$3,539 to determine the fiscal year 2017 complexity grant. Table 5 shows the amounts distributed for the Complexity Grant for fiscal years 2014 to 2017.

Table 5: Complexity Grant Totals					
FY2014	FY2015	FY2016	FY2017		
\$1,144,499,350	\$1,151,408,366	\$891,554,291	\$887,063,363		

As previously stated, the complexity grant reconciliation occurred at the same time as the reconciliation of the basic grant.

3. Honors Diploma Grant. The Honors Diploma Grant was based on the number of students in the previous school year who received an academic honors diploma or a Core 40 diploma with technical honors. In fiscal years 2014 and 2015, the Honors Grant provided \$1,000 per honors diploma. For fiscal years 2016 and 2017, the grant provided \$1,400 for each student who, in the previous school year, received an academic honors diploma or a Core 40 diploma with technical honors and who also qualified for Supplemental Nutrition Assistance Program (SNAP), Temporary Assistance for Needy Families (TANF), or who received foster care services. The 2017 Honors Grant also provided \$1,000 for students who received an honors diploma and did not qualify for SNAP, TANF, or receive foster care services. Indiana Code 20-43-10-2 limited use of Honors Diploma Award monies for: (1) staff training, program development, equipment and supply expenditures or other expenses related to the school's honors diploma program; or (2) programs for high ability students.

Table 6 shows the amounts distributed for the Honors Grant for fiscal years 2014 to 2017.

Table 6: Honors Grant Totals					
FY2014 FY2015 FY2016 FY2					
\$22,033,000	\$23,227,000	\$24,234,800	\$24,711,200		

The Department reconciles the Honors grant in December based on students who graduated with a Core 40 with Technical Honors or Academic Honors diploma in the prior school year. Specific data collection requirements were found in the DOE-GR Graduate Report layout.

4. Special Education Grant. The Special Education Grant was based on the number of special education students being served on December 1. The special education data collection was used to gather information on students receiving Special Education services on December 1 for the first required collection window and in April for the second required collection window for the school year. Although the second count was required, the Department did not use the count for funding purposes but provides a count summary to the State Budget Committee by law. Schools reported the information on students with an Individualized Education Program (IEP) or Individual Service Plan (ISP) for a non-public school student. In fiscal years 2014 and 2015, the Special Education Grant provided:

- \$8,350 for students in programs for severe disabilities
- \$2,265 for students in programs for mild and moderate disabilities
- \$533 for students in programs for communication disorders or in homebound programs
- \$2,750 for students in special education preschool programs

The Department reconciles the Special Education grant in February based on the number of students and type of exceptionality reported in December. The reconciliation schedule, set by law, adjusted the February payment for any underpayment of special education funds. For an overpayment of special education funds, the Department adjusted the February through May special education grant payments. Specific data collection requirements were found in the DOE-SE Special Education and DOE-HB Homebound layouts.

In fiscal years 2016 and 2017, the Special Education Grant provided:

- \$8,800 for students in programs for severe disabilities
- \$2,300 for students in programs for mild and moderate disabilities
- \$500 for students in programs for communication disorders or in homebound programs
- \$2,750 for students in special education preschool programs

Table 7 shows the amounts distributed for the Special Education Grant for fiscal years 2014 to 2017.

FY2014	FY2017		
\$516,903,719	\$523,795,979	\$544,217,100	\$550,956,483

5. <u>Career and Technical Education Grant.</u> The Career and Technical Education Grant provided additional funding for career and technical courses. Grant amounts were based on the number of students, number of credit hours, and the rating given to the courses. The ratings consisted of high/moderate/low need and high/moderate/low wage. For fiscal years 2014 and 2015, the grant amount was also based on number of students in other vocational programs and the

number of students participating in a career and technical program in which students from multiple schools were served at a common location. In fiscal years 2016, and 2017, the "other vocational programs" category of funding was divided into three categories: the number of students enrolled in an introductory career and technical course, the number of students enrolled in a foundational career and technical course, and the number of students enrolled in: an apprenticeship, a cooperative education program, or a work-based learning course.

In fiscal years 2014 and 2015, the Career and Technical Education Grant provided:

- \$450 for students enrolled in programs determined to be more than moderate labor market need and more than moderate wage
- \$375 for students enrolled in programs determined to be more than moderate labor market need and moderate wage or for students enrolled in programs determined to be moderate labor market need and more than moderate wage
- \$300 for students enrolled in programs determined to be more than more than moderate labor market need and
 less than moderate wage or for students enrolled in programs determined to be moderate labor market need and
 moderate wage or for students enrolled in programs determined to be less than moderate labor market need and
 more than moderate wage
- \$225 for students enrolled in programs determined to be moderate labor market need and less than moderate wage or for students enrolled in programs determined to be less than moderate labor market need and moderate wage
- \$150 for students participating in a program in which students from multiple schools were served at a common location
- \$250 for students enrolled in all other career and technical programs

In FY 2016, and continuing for FY 2017, the Career and Technical Education Grant provided:

- \$500 for students enrolled in programs determined to be more than moderate labor market need and more than moderate wage
- \$450 for students enrolled in programs determined to be more than moderate labor market need and moderate wage or for students enrolled in programs determined to be moderate labor market need and more than moderate wage

- \$300 for students enrolled in programs determined to be more than moderate labor market need and less than
 moderate wage or for students enrolled in programs determined to be moderate labor market need and moderate
 wage or for students enrolled in programs determined to be less than moderate labor market need and more than
 moderate wage
- \$225 for students enrolled in programs determined to be moderate labor market need and less than moderate wage or for students enrolled in programs determined to be less than moderate labor market need and moderate wage
- \$150 for students enrolled in programs determined to be less than moderate labor market need and less than moderate wage
- \$150 for students participating in a program in which students from multiple schools were served at a common location
- \$300 for students enrolled in an introductory career and technical course
- \$150 for students enrolled in a foundational career and technical course
- \$300 for students participating in an apprenticeship, cooperative education program or work based learning

The Department reconciled the Career and Technical Education grant in November for any over or underpayment of funds. Information concerning the collection of career and technical education data was based on guidance provided by staff in the Department of Workforce Development and the Department's Division of College and Career Readiness.

Table 8 shows the amounts distributed for the Career and Technical Education Grant for fiscal years 2014 to 2017.

Table 8: Career and Technical Education Grant Totals						
FY2014	FY2015	FY2016	FY2017			
\$98,579,175	\$97,091,350	\$105,821,750	\$109,641,000			

6. Full Day Kindergarten (FDK) Grant. In fiscal year 2009, the appropriation for FDK increased to \$58,500,000. In fiscal year 2012, the appropriation was increased to \$81,900,000 and up to \$1,234.48 per student (in addition to other grants received for the student as part of state tuition support) and a jump to \$2,400 per student in FY2013. Table 9 below shows the historical amounts per student for the FDK Grant.

ſ	Table 9: Full Day Kindergarten Grant Totals					
	FY2014	FY2015	FY2016	FY2017		
	\$196,482,600	\$193,933,035	Part of Tuition Support	Part of Tuition Support		

The Full Day Kindergarten Grant (fiscal years 2014 and 2015 only) was based on the number of full day kindergarten students. In fiscal years 2014 and 2015, all kindergarten students, whether full day or half day, counted as one half of a student for the Basic Grant and Complexity Grant. In fiscal year 2014, the grant amount per student was \$2,448, while in fiscal year 2015, the grant amount was \$2,472. In fiscal year 2016, the grant was removed and full day kindergarten students were counted as one student. Students not participating in a full day kindergarten program were counted as one-half (1/2) for both the Basic and Complexity Grants. Since the Basic and Complexity Grants were based on the number of students, the change in the method of counting full day kindergarten students caused an increase in those grant amounts beginning with fiscal year 2016.

Table 10 shows the amounts distributed for the Full Day Kindergarten Grant for fiscal years 2014 to 2017.

Table 10: Full Day Kindergarten Amounts					
FY2014	FY2015	FY2016	FY2017		
\$2,448	\$2,472	Part of Tuition Support	Part of Tuition Support		

<u>State Tuition Support.</u> State tuition support was the sum of all of the grants: the Basic Grant, the Complexity Grant, the Honors Diploma Grant, the Career and Technical Education Grant, and the Special Education Grant. State tuition support was not a predetermined amount, but varied by a school corporation's formula results based on actual data counts.

An accredited nonpublic alternative school that entered into a contract with a school corporation to provide alternative education services for students who had:

- a. dropped out of high school;
- b. been expelled; or
- c. been sent to the nonpublic alternative school due to the students' lack of success in the public school environment

received the higher of the state tuition support per student received by the school corporation where the student legally resides or the school corporation in which the student was enrolled.

Lastly, a discussion regarding state tuition support funding would not be complete without mentioning "other adjustments." Other adjustments are monthly adjustments made to the gross state tuition support payment to a school corporation or charter school that increases or decreases the payment. An "other adjustment" is specific to a school corporation or charter school based on the type of adjustment. It is important to note that not every school corporation has an adjusted payment. General adjustment types include:

- d. Repayment of common school or veteran loans;
- e. Medicaid recovery;
- f. Adjustments to correct incorrect data; or
- g. Other statutorily or contractually required adjustments.

The total funding as well as the funding per student for the Basic Grant and the Complexity Grant is shown in Tables 11 through 18 below:

Table 11: FY201	4 Basic Grant and Complexity Grant by School Corp. Type				
	No. of	FY2014 Basic	FY2014 Complexity		
	Corps	Grant	Grant		
Traditional Public	289	\$4,412,176,091	\$1,094,219,304		
Charter	67	\$117,960,731	\$44,226,142		
Virtual Charter	4	\$30,052,255	\$6,053,904		
Total	360	\$4,560,189,077	\$1,144,499,350		

Table 12: FY2014 Basic Grant and Complexity Grant per Average ADM by School Corp. Type				
		FY2014 Basic	FY2014	FY2014 Basic
	No. of	Grant per Avg	Complexity Grant	Plus
	\mathbf{Corps}	ADM	per Avg ADM	Complexity
Traditional Public	289	\$4,622	\$1,146	\$5,768
Charter	73	\$4,825	\$1,809	\$6,634
Virtual Charter	3	\$4,112	\$828	\$4,940
Total	365	\$4,623	\$1,160	\$5,784

Table 13: FY2015 Basic Grant and Complexity Grant by School Corp. Type				
	No. of Corps	FY2015 Basic Grant	FY2015 Complexity Grant	
Traditional Public	289	\$4,400,793,483	\$1,097,237,777	
Charter	71	\$120,558,917	\$46,389,098	
Virtual Charter	4	\$34,550,776	\$7,781,491	
Total	364	\$4,555,903,176	\$1,151,408,366	

Table 14: FY2015 Basic Grant and Complexity Grant per Average ADM by School Corp. Type				
		FY2015 Basic FY2015		
	No. of	Grant per Avg	Complexity Grant	Plus
	Corps	ADM	per Avg ADM	Complexity
Traditional Public	289	\$4,624	\$1,153	\$5,776
Charter	73	\$4,762	\$1,832	\$6,594
Virtual Charter	3	\$4,128	\$930	\$5,058
Total	365	\$4,623	\$1,168	\$5,791

Table 15: FY2016	able 15: FY2016 Basic Grant and Complexity Grant by School Corp. Type				
	No. of	FY2016 Basic	FY2016 Complexity		
	Corps	Grant	Grant		
Traditional Public	289	\$4,901,192,668	\$845,754,470		
Charter	73	\$132,493,389	\$37,817,384		
Virtual Charter	3	\$41,140,171	\$7,982,437		
Total	365	\$5,074,826,228	\$891,554,291		

Table 16: FY2016 Basic Grant and Complexity Grant per Average ADM by School Corp. Type					
		FY2016 Basic FY2016 FY201			
	No. of	Grant per Avg	Complexity Grant	Plus	
	Corps	ADM	per Avg ADM	Complexity	
Traditional Public	289	\$4,968	\$857	\$5,825	
Charter	73	\$4,977	\$1,421	\$6,398	
Virtual Charter	3	\$4,470	\$867	\$5,338	
Total	365	\$4,963	\$872	\$5,835	

Table 17: FY2017 Basic Grant and Complexity Grant by School Type				
	No. of	FY2017 Basic	FY2017 Complexity	
	Corps	Grant	Grant	
Traditional Public	289	\$5,013,693,061	\$834,547,403	
Charter	78	\$142,718,561	\$41,620,829	
Virtual Charter	4	\$51,442,734	\$10,895,131	
Total	371	\$5,207,854,356	\$887,063,363	

Table 18: FY20	17 Basic	Grant and Complexity	y Grant per ADM by S	School Type
FY2017 Basic FY2017 FY2017 B				
	No. of	Grant per Avg	Complexity Grant	Plus
	Corps	ADM	per Avg ADM	Complexity
Traditional Public	289	\$5,088	\$847	\$5,935
Charter	78	\$5,088	\$1,484	\$6,572
Virtual Charter	4	\$4,579	\$970	\$5,549
Total	371	\$5,082	\$866	\$5,948

Statewide, the breakdown of State Tuition Support is shown by grant/scholarship amount and percentage in Tables 19 and 20

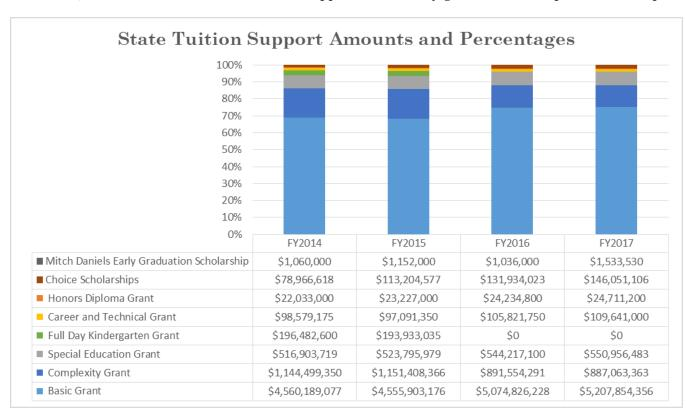


Table 19: State Tuition Support Totals				
	FY2014	FY2015	FY2016	FY2017
Basic Grant	\$4,560,189,077	\$4,555,903,176	\$5,074,826,228	\$5,207,854,356
Honors Diploma Grant	\$22,033,000	\$23,227,000	\$24,234,800	\$24,711,200
Special Education Grant	\$516,903,719	\$523,795,979	\$544,217,100	\$550,956,483
Career and Technical Grant	\$98,579,175	\$97,091,350	\$105,821,750	\$109,641,000
Complexity Grant	\$1,144,499,350	\$1,151,408,366	\$891,554,291	\$887,063,363
Full Day Kindergarten Grant	\$196,482,600	\$193,933,035	\$0	\$0
Subtotal: State Tuition Support	\$6,538,686,921	\$6,545,358,906	\$6,640,654,169	\$6,780,226,402
Choice Scholarships	\$78,966,618	\$113,204,577	\$131,934,023	\$146,051,106
Mitch Daniels Early Graduation Scholarship	\$1,060,000	\$1,152,000	\$1,036,000	\$1,533,530
Grand Total	\$6,618,713,540	\$6,659,715,483	\$6,773,624,192	\$6,927,811,038

Table 20: State Tuition Support Percentages				
	FY2014	FY2015	FY2016	FY2017
Basic Grant	68.90%	68.41%	74.92%	75.17%
Honors Diploma Grant	0.33%	0.35%	0.36%	0.36%
Special Education Grant	7.81%	7.87%	8.03%	7.95%
Career and Technical Grant	1.49%	1.46%	1.56%	1.58%
Complexity Grant	17.29%	17.29%	13.16%	12.80%
Full Day Kindergarten Grant	2.97%	2.91%	0.00%	0.00%
Choice Scholarships	1.19%	1.70%	1.95%	2.11%
Mitch Daniels Early Graduation Scholarship	0.02%	0.02%	0.02%	0.02%
	100.00%	100.00%	100.00%	100.00%

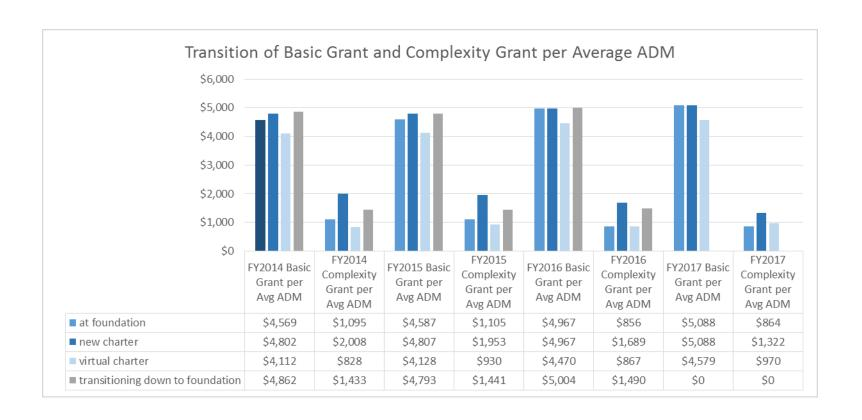
In fiscal years FY2014 and FY2015, many school corporations were transitioning to the foundation basic grant amount per student. The distribution of basic grants and complexity grants for the school corporations in the various stages of transition are shown in Table 21 to Table 24:

Table 21: FY2014 Basic Grant and Complexity Grant by Transition Type					
	EN2014 D C	EW2014 C 1 14 C			
	FY2014 Basic Grant	FY2014 Complexity Grant			
at foundation	\$3,584,020,937	\$859,035,701			
new charter	\$5,289,404	\$2,212,218			
transitioning down to foundation	\$940,826,481	\$277,197,527			
virtual charter	\$30,052,255	\$6,053,904			
Total	\$4,560,189,077	\$1,144,499,350			

Table 22: FY2015 Basic Grant and Complexity Grant by Transition Type				
	FY2015 Basic Grant	FY2015 Complexity Grant		
at foundation	\$3,610,757,909	\$869,610,619		
new charter	\$3,176,002	\$1,290,462		
transitioning down to foundation	\$907,418,489	\$272,725,794		
virtual charter	\$34,550,776	\$7,781,491		
Total	\$4,555,903,176	\$1,151,408,366		

Table 23: FY2016 Basic Grant and Complexity Grant by Transition Type				
	FY2016 Basic Grant	FY2016 Complexity Grant		
at foundation	\$4,909,478,453	\$846,128,146		
new charter (at foundation)	\$10,842,964	\$3,688,094		
transitioning down to foundation	\$113,364,640	\$33,755,614		
virtual charter	\$41,140,171	\$7,982,437		
Total	\$5,074,826,228	\$891,554,291		

Table 24: FY2017 Basic Grant and Complexity Grant by Transition Type				
FY2017 Basic Grant FY2017 Complexity Gra				
at foundation	\$5,153,839,638	\$875,500,046		
new charter (at foundation)	\$2,571,984	\$668,186		
transitioning down to foundation	\$0	\$0		
virtual charter	\$51,442,734	\$10,895,131		
Total	\$5,207,854,356	\$887,063,363		



In the following table, the complexity percentages of school corporations were divided into 3 categories. In order to obtain the three categories, the school corporations were divided into four equal parts. The first part/quartile, those with the top 25% highest complexity percentages, was labeled "High Complexity". The middle two parts/quartiles, i.e. the middle 50%, were combined and labeled "Mid Complexity". The school corporations with the lowest 25% of complexity percentages were labeled "Low Complexity" as shown in Tables 25 to 32:

Table 25: FY2014 Basic Grant and Complexity Grant by Complexity											
			FY2014								
	No. of	FY2014 Basic	Complexity	FY2014							
	Corps	Grant	Grant	Avg ADM							
High Complexity	90	\$1,316,510,228	\$513,772,949	281,719							
Mid Complexity	180	\$1,996,854,694	\$480,867,907	432,796							
Low Complexity	90	\$1,246,824,155	\$149,858,494	271,815							
Total	360	\$4,560,189,077	\$1,144,499,350	986,331							

Table 26: FY2014 Basic Grant and Complexity Grant per Average ADM by Complexity											
		FY2014 Basic									
	No. of	Grant per Avg	FY2014 Complexity	FY2014 Basic							
	\mathbf{Corps}	ADM	Grant per Avg ADM	Plus Complexity							
High Complexity	90	\$4,673	\$1,824	\$6,497							
Mid Complexity	180	\$4,614	\$1,111	\$5,725							
Low Complexity	90	\$4,587	\$551	\$5,138							
Total	360	\$4,623	\$1,160	\$5,784							

Table 27: FY2015 Basic Grant and Complexity Grant by Complexity												
			FY2015									
	No. of	FY2015 Basic	Complexity	FY2015								
	\mathbf{Corps}	Grant	Grant	Avg ADM								
High Complexity	91	\$1,208,989,016	\$479,557,412	259,239								
Mid Complexity	182	\$1,991,392,237	\$501,066,330	431,339								
Low Complexity	91	\$1,355,521,923	\$170,784,624	294,940								
Total	364	\$4,555,903,176	\$1,151,408,366	985,518								

Table 28: FY2015 Basic Grant and Complexity Grant per Average ADM by Complexity													
		FY2015 Basic FY2015 Complexity											
	No. of	Grant per Avg	Grant per Avg	FY2015 Basic									
	Corps	ADM	ADM	Plus Complexity									
High Complexity	91	\$4,664	\$1,850	\$6,513									
Mid Complexity	182	\$4,617	\$1,162	\$5,778									
Low Complexity	91	\$4,596	\$579	\$5,175									
Total	364	\$4,623	\$1,168	\$5,791									

Table 29: FY2016 Basic Grant and Complexity Grant by Complexity												
			FY2016									
	No. of	FY2016 Basic	Complexity	FY2016								
	\mathbf{Corps}	Grant	Grant	Avg ADM								
High Complexity	92	\$1,341,556,717	\$384,654,848	270,105								
Mid Complexity	182	\$2,206,918,482	\$381,648,897	445,058								
Low Complexity	91	\$1,526,351,029	\$125,250,546	307,298								
Total	365	\$5,074,826,228	\$891,554,291	1,022,461								

Table 30: FY2016 Basic Grant and Complexity Grant per Average ADM by Complexity												
FY2016 Basic												
	No. of	Grant per Avg	FY2016 Complexity	FY2016 Basic								
	Corps	ADM	Grant per Avg ADM	Plus Complexity								
High Complexity	92	\$4,967	\$1,424	\$6,391								
Mid Complexity	182	\$4,959	\$858	\$5,816								
Low Complexity	91	\$4,967	\$408	\$5,375								
Total	365	\$4,963	\$872	\$5,835								

Table 31: FY20	Table 31: FY2017 Basic Grant and Complexity Grant by Complexity												
	No. of	FY2017 Basic	FY2017	FY2017									
	Corps	Grant	Complexity Grant	Avg ADM									
High Complexity	93	\$1,388,958,748	\$398,870,098	273,317									
Mid Complexity	186	\$2,253,795,621	\$373,437,444	443,755									
Low Complexity	92	\$1,565,099,987	\$114,755,821	307,606									
Total	371	\$5,207,854,356	\$887,063,363	1,024,678									

Table 32: FY2017 Basic Grant and Complexity Grant per Average ADM by Complexity											
	No. of	FY2017 Basic Grant	FY2017 Complexity	FY2017 Basic							
	Corps	per Avg ADM	Grant per Avg ADM	Plus Complexity							
High Complexity	93	\$5,082	\$1,459	\$6,541							
Mid Complexity	186	\$5,079	\$842	\$5,920							
Low Complexity	92	\$5,088	\$373	\$5,461							
Total	371	\$5,082	\$866	\$5,948							

Additional Information

Every biennium budget session, the state tuition support formula is updated and members of the Indiana General Assembly appropriate funds for the ensuing two fiscal years. The Office of School Finance will annually update this report to reflect actual spend based on the preceding fiscal year formula output as a result of legislative changes. Because it provides the primary operating revenue for school corporations, the state tuition support formula provides the school governing body the majority of its operating funds to implement programs and services it feels provide the greatest benefit to students.

Data used in this report was pulled from the STN Application Center and the State Aid Application Center. For additional information related to state tuition support and other school finance topics, please join the School Finance Community of the Learning Connection at https://learningconnection.doe.in.gov/ArticleViewer.aspx?art=8 For questions concerning this report, please contact Melissa Ambre at mambre@doe.in.gov or Amy Pattison at apattison@doe.in.gov.

		FY2014	FY2014	FY2014	FY2015 Fall	FY2015	FY2015	FY2016 Fall	FY2016	FY2016	FY2017 Fall	FY2017 Spring	FY2017
Corp	Corp Name	Fall ADM	Spring ADM		ADM		Average ADM	ADM		Average ADM	ADM		Average ADM
9545	21st Century Charter Sch of Gary	604.50	580.00	592.25	688.00	648.50	668.25	739.00	750.00	744.50	896.00	895.00	895.50
9970	Ace Preparatory Academy	-	-	-	-	-	-	-	-	-	35.00	32.00	33.50
0015	Adams Central Community Schools	1,175.50	1,166.13	1,170.82	1,174.00	1,168.50	1,171.25	1,236.00	1,234.00	1,235.00	1,257.50	1,237.10	1,247.30
5265	Alexandria Com School Corp	1,476.00	1,434.00	1,455.00	1,536.00	1,407.00	1,471.50	1,526.00	1,465.00	1,495.50	1,569.82	1,484.82	1,527.32
5275	Anderson Community School Corp	6,520.50	6,408.50	6,464.50	6,482.00	6,413.50	6,447.75	6,679.00	6,683.00	6,681.00	6,796.00	6,725.00	6,760.50
9790	Anderson Preparatory Academy	878.50	863.50	871.00	834.00	806.00	820.00	846.00	819.00	832.50	812.00	807.00	809.50
9715 9615	Andrew Academy Andrew J Brown Academy	202.00 642.50	194.00 602.50	198.00 622.50	205.50 586.00	201.00 582.50	203.25 584.25	650.00	649.00	649.50	655.00	640.00	647.50
5470	Argos Community Schools	590.50	587.34	588.92	585.17	592.17	588.67	636.75	610.72	623.74	575.60	583.60	579.60
9685	Aspire Charter Academy	651.00	648.00	649.50	660.00	647.50	653.75	701.00	683.00	692.00	707.00	681.00	694.00
2435	Attica Consolidated Sch Corp	750.00	744.00	747.00	728.50	722.50	725.50	706.00	686.00	696.00	674.00	674.00	674.00
3315	Avon Community School Corp	8,546.00	8,584.00	8,565.00	8,746.50	8,698.50	8,722.50	9,235.50	9,221.50	9,228.50	9,392.00	9,372.00	9,382.00
9645	Avondale Meadows Academy	448.00	434.50	441.25	447.00	433.50	440.25	469.00	463.00	466.00	457.00	444.00	450.50
1315	Barr-Reeve Com Schools Inc	723.50	727.00	725.25	742.50	761.50	752.00	807.00	811.00	809.00	827.00	834.00	830.50
0365	Bartholomew Con School Corp	10,683.38	10,740.02	10,711.70	10,756.55	10,656.79	10,706.67	11,250.64	11,164.54	11,207.59	11,250.70	11,201.54	11,226.12
6895	Batesville Community Sch Corp	2,086.89	2,057.64	2,072.27	2,076.86	2,060.00	2,068.43	2,174.13	2,137.13	2,155.63	2,137.00	2,112.00	2,124.50
2260	Baugo Community Schools	1,882.00	1,874.50	1,878.25	1,850.50	1,818.50	1,834.50	1,930.25	1,907.13	1,918.69	1,911.00	1,878.00	1,894.50
9830	Beacon Academy	27.00	35.00	31.00	28.00	34.00	31.00	28.00	-	14.00	-	-	-
5380	Beech Grove City Schools	2,776.50	2,789.50	2,783.00	2,896.14	2,899.14	2,897.64	3,086.26	3,068.26	3,077.26	3,170.58	3,176.15	3,173.37
0395	Benton Community School Corp	1,818.50	1,803.26	1,810.88	1,806.50	1,786.50	1,796.50	1,856.00	1,824.01	1,840.01	1,862.00	1,829.00	1,845.50
0515	Blackford County Schools	1,736.00	1,716.50	1,726.25	1,687.50	1,692.00	1,689.75	1,730.00	1,727.00	1,728.50	1,696.00	1,702.00	1,699.00
2920	Bloomfield School District	877.92	884.28	881.10	877.73	858.23	867.98	856.00	853.50	854.75	829.00	827.12	828.06
9835	Bloomington Project School	255.50	254.50	255.00	259.50	260.50	260.00	277.00	276.00	276.50	278.00	278.00	278.00
3405	Blue River Valley Schools	581.00	596.50	588.75	599.00	594.00	596.50	630.00	615.00	622.50	624.00	624.00	624.00
5480	Bremen Public Schools	1,419.75	1,419.16	1,419.46	1,436.24	1,452.74	1,444.49	1,514.17	1,502.42	1,508.30	1,488.67	1,473.55	1,481.11
0670	Brown County School Corporation	1,967.67	1,949.65	1,958.66	1,925.50	1,902.50	1,914.00	1,971.79	1,928.14	1,949.97	1,867.53	1,878.53	1,873.03
3305	Brownsburg Community Sch Corp	7,497.00	7,496.50	7,496.75	7,717.00	7,702.00	7,709.50	8,198.00	8,163.00	8,180.50	8,408.00	8,388.00	8,398.00
3695	Brownstown Cnt Com Sch Corp	1,594.00	1,590.50	1,592.25	1,609.50	1,610.50	1,610.00	1,671.00	1,672.00	1,671.50	1,585.12	1,574.12	1,579.62
9620 3455	Burris Laboratory School C A Beard Memorial School Corp	597.00 $1,222.50$	597.00 1,208.50	597.00 1,215.50	599.00	599.50 1,156.00	599.25 1,151.25	630.00 1,165.00	630.00 1,170.00	630.00 1,167.50	644.00 1,138.00	635.00 1,111.00	639.50 1,124.50
9725	Canaan Community Academy	111.50	1,208.50	1,215.50	1,146.50 99.00	95.50	97.25	110.00	107.00	1,167.50	87.00	88.00	1,124.50 87.50
6340	Cannelton City Schools	217.50	214.50	216.00	223.50	216.00	219.75	236.00	236.00	236.00	244.00	242.00	243.00
9880	Career Academy at South Bend	376.00	375.00	375.50	523.00	479.00	501.00	252.00	246.00	249.00	266.00	266.23	266.12
9965	Career Academy Middle School	570.00	575.00	-	525.00		501.00	380.00	378.00	379.00	401.00	404.00	402.50
3060	Carmel Clay Schools	15,336.09	15,320.00	15,328.05	15,337.19	15,288.19	15,312.69	15,854.67	15,841.49	15,848.08	15,941.51	15,935.51	15,938.51
9755	Carpe Diem - Meridian Campus	169.00	187.00	178.00	234.00	251.00	242.50	198.00	172.00	185.00	132.00	123.00	127.50
9710	Carpe Diem Northwest	-	-	-				60.00	108.00	84.00	161.00	148.00	154.50
9630	Carpe Diem Shadeland	-	-	-	-	-	-	68.00	88.00	78.00	72.00	47.00	59.50
0750	Carroll Consolidated Sch Corp	1,086.00	1,097.00	1,091.50	1,122.00	1,112.50	1,117.25	1,133.00	1,124.00	1,128.50	1,121.00	1,114.00	1,117.50
2650	Caston School Corporation	733.50	744.00	738.75	721.00	712.00	716.50	721.00	706.00	713.50	693.00	693.00	693.00
4205	Center Grove Com Sch Corp	7,439.08	7,427.58	7,433.33	7,482.08	7,484.58	7,483.33	7,924.00	7,921.00	7,922.50	8,083.00	8,038.00	8,060.50
8360	Centerville-Abington Com Schs	1,669.00	1,665.00	1,667.00	1,683.00	1,641.50	1,662.25	1,715.00	1,693.00	1,704.00	1,687.00	1,681.00	1,684.00
6055	Central Noble Com School Corp	1,202.42	1,215.78	1,209.10	1,213.14	1,206.64	1,209.89	1,232.14	1,236.14	1,234.14	1,223.00	1,198.00	1,210.50
9445	Charles A Tindley Accelerated Schl	220.00	208.00	214.00	286.00	264.00	275.00	260.00	249.00	254.50	274.00	272.00	273.00
9310	Charter School of the Dunes	525.00	482.50	503.75	600.50	556.50	578.50	502.00	463.00	482.50	465.00	472.00	468.50
9380	Christel House Academy South	624.50	599.50	612.00	611.00	580.00	595.50	641.00	630.00	635.50	719.00	697.00	708.00
9395	Christel House Academy West	-	-	-	100.00	100.00	100.00	198.00	190.00	194.00	266.00	260.00	263.00
4145	Clark-Pleasant Com School Corp	5,973.95	5,948.81	5,961.38	6,017.59	5,979.09	5,998.34	6,372.43	6,387.65	6,380.04	6,454.59	6,389.59	6,422.09
1000	Clarksville Com School Corp	1,278.50	1,273.00	1,275.75	1,298.00	1,310.50	1,304.25	1,385.30	1,333.84	1,359.57	1,394.39	1,363.00	1,378.70
1125	Clay Community Schools	4,126.01	4,083.79	4,104.90	4,083.40	4,050.37	4,066.89	4,216.75	4,200.26	4,208.51	4,159.08	4,115.52	4,137.30
1150	Clinton Central School Corp	994.00	1,007.00	1,000.50	962.00	951.50	956.75	972.00	968.00	970.00	929.00	937.00	933.00
1160	Clinton Prairie School Corp	1,016.00	1,012.50	1,014.25	1,042.00	1,041.00	1,041.50	1,120.00	1,107.00	1,113.50	1,188.00	1,170.00	1,179.00
6750	Cloverdale Community Schools	1,164.00	1,137.50	1,150.75	1,158.00	1,150.00	1,154.00	1,168.00	1,153.00	1,160.50	1,176.00	1,157.00	1,166.50
9320 1170	Community Montessori Inc Community Schools of Frankfort	502.00 3,013.00	497.00 3,002.50	499.50 3,007.75	519.00 3,041.00	517.50 2,995.00	518.25 3,018.00	545.00 3,129.00	541.50 3,156.00	543.25 3,142.50	541.00 3,144.00	543.00 3,078.10	542.00 3,111.05
2270	Concord Community Schools	4,984.50	3,002.50 4,961.00	3,007.75 4,972.75	5,124.88	2,995.00 5,094.38	5,109.63	5,306.35	5,345.35	5,142.50 5,325.85	5,371.94	5,324.94	5,348.44
2440	Covington Community Sch Corp	4,984.50 886.50	4,961.00 884.50	4,972.75 885.50	5,124.88 893.50	5,094.38 885.50	5,109.65 889.50	905.00	902.00	903.50	5,371.94 889.00	5,524.94 883.00	5,348.44 886.00
1900	Cowan Community School Corp	735.50	743.50	739.50	763.00	754.50	758.75	769.00	762.00	765.50	796.00	794.00	795.00
1000	Cowan Community School Corp	100.00	740.00	100.00	105.00	104.00	190.19	103.00	102.00	100.00	100.00	134.00	199.00

Corp	Corp Name	FY2014 Fall ADM	FY2014 Spring ADM	FY2014 Average ADM	FY2015 Fall ADM	FY2015 Spring ADM	FY2015 Average ADM	FY2016 Fall ADM	FY2016 Spring ADM	FY2016 Average ADM	FY2017 Fall ADM	FY2017 Spring ADM	FY2017 Average ADM
1300	Crawford Co Com School Corp	1,499.00	1,482.00	1,490.50	1,519.14	1,515.14	1,517.14	1,522.86	1,503.07	1,512.97	1,469.86	1,481.00	1,475.43
5855	Crawfordsville Com Schools	2,215.50	2,214.50	2,215.00	2,218.53	2,201.53	2,210.03	2,365.03	2,350.03	2,357.53	2,423.03	2,388.03	2,405.53
3710	Crothersville Community Schools	510.00	510.00	510.00	482.50	468.00	475.25	488.00	470.00	479.00	466.00	464.00	465.00
4660	Crown Point Community Sch Corp	7,704.54	7,671.04	7,687.79	7,734.76	7,733.27	7,734.02	8,285.00	8,249.00	8,267.00	8,363.81	8,308.81	8,336.31
5455	Culver Community Schools Corp	854.02	851.52	852.77	822.61	815.11	818.86	832.10	827.10	829.60	778.10	766.22	772.16
1940	Daleville Community Schools	812.00	805.50	808.75	875.00	875.00	875.00	941.00	933.00	937.00	934.00	943.00	938.50
9920	Damar Charter Academy	164.00	149.50	156.75	161.00	163.00	162.00	165.00	163.00	164.00	165.00	165.00	165.00
3325	Danville Community School Corp	2,477.80	2,463.20	2,470.50	2,449.44	2,412.94	2,431.19	2,508.34	2,492.27	2,500.31	2,463.24	2,475.56	2,469.40
1655	Decatur County Com Schools	2,059.50	2,055.00	2,057.25	2,067.00	2,025.00	2,046.00	2,026.00	2,032.00	2,029.00	1,970.00	1,967.00	1,968.50
1835	DeKalb Co Ctl United Sch Dist	3,589.00	3,601.00	3,595.00	3,558.50	3,537.50	3,548.00	3,629.00	3,609.00	3,619.00	3,609.00	3,570.00	3,589.50
1805	DeKalb Co Eastern Com Sch Dist	1,432.50	1,407.50	1,420.00	1,453.00	1,461.00	1,457.00	1,531.00	1,530.00	1,530.50	1,397.00	1,375.00	1,386.00
1875	Delaware Community School Corp	2,503.50	2,488.50	2,496.00	2,490.50	2,487.50	2,489.00	2,564.00	2,566.00	2,565.00	2,624.00	2,636.00	2,630.00
0755	Delphi Community School Corp	1,443.91	1,406.88	1,425.40	1,402.85	1,369.85	1,386.35	1,441.94	1,430.44	1,436.19	1,423.96	1,405.46	1,414.71
9870	Discovery Charter School	460.00	457.00	458.50	478.00	470.50	474.25	506.00	502.00	504.00	515.00	509.00	512.00
9795 9950	Dr Robert H Faulkner Academy	170.50	162.00	166.25	136.00	128.00	132.00	130.00	124.00 238.00	127.00	120.00	112.00	116.00
6470	Dugger Ch Sch Duneland School Corporation	- # 710 40	- # 79# 10	5,721.75		E 649.00	5,663.58	231.00 5,861.00	5,823.00	234.50 5,842.00	307.00 5,858.00	315.00 5,809.00	311.00 5,833.50
9405	Early Career Academy	5,718.40	5,725.10	5,721.75	5,684.15	5,643.00	9,663.38	15.00	10.00	5,842.00 12.50	9,898.00	5,809.00	9,833.30
0255	East Allen County Schools	8,710.99	8,609.62	8,660.31	8,668.20	8,619.60	8,643.90	9,347.16	9,306.14	9,326.65	9.451.62	9,425.39	9,438.51
9595	East Chicago Lighthouse Charter	402.00	398.50	400.25	404.00	402.50	403.25	432.00	433.00	432.50	450.00	441.00	9,450.51 445.50
9555	East Chicago Urban Enterprise Acad	397.50	391.00	394.25	402.00	396.00	399.00	423.00	421.00	422.00	433.00	416.00	424.50
2725	East Gibson School Corporation	892.50	871.50	882.00	888.00	875.50	881.75	927.50	923.00	925.25	895.00	871.00	883.00
6060	East Noble School Corp	3,612.00	3,581.00	3,596.50	3,555.00	3,533.00	3,544.00	3,630.00	3,635.00	3,632.50	3,669.00	3,675.00	3,672.00
6510	East Porter County School Corp	2.394.50	2.347.00	2.370.75	2.354.50	2.332.50	2.343.50	2,459.00	2.467.00	2.463.00	2,500.00	2.499.00	2.499.50
8215	East Washington School Corp	1,506.47	1,511.97	1,509.22	1,446.99	1,424.49	1,435.74	1,463.49	1,473.49	1,468.49	1,440.00	1,424.00	1,432.00
2815	Eastbrook Community Sch Corp	1,519.00	1,511.50	1,515.25	1,483.00	1,464.00	1,473.50	1,552.00	1,539.00	1,545.50	1,586.00	1,569.00	1,577.50
2940	Eastern Greene Schools	1,220.68	1,194.18	1,207.43	1,184.84	1,174.14	1,179.49	1,250.05	1,212.55	1,231.30	1,172.00	1,164.00	1,168.00
3145	Eastern Hancock Co Com Sch Corp	1,122.50	1,125.50	1,124.00	1,156.00	1,155.00	1,155.50	1,190.00	1,190.00	1,190.00	1,208.00	1,224.00	1,216.00
3480	Eastern Howard School Corp	1,390.50	1,394.50	1,392.50	1,404.50	1,400.50	1,402.50	1,504.00	1,478.00	1,491.00	1,487.00	1,489.00	1,488.00
6620	Eastern Pulaski Com Sch Corp	1,233.00	1,202.50	1,217.75	1,231.50	1,198.00	1,214.75	1,275.00	1,265.00	1,270.00	1,262.00	1,225.00	1,243.50
4215	Edinburgh Community Sch Corp	876.50	864.00	870.25	885.00	868.00	876.50	904.00	879.00	891.50	866.00	852.00	859.00
2305	Elkhart Community Schools	12,219.78	12,057.75	12,138.77	12,284.12	12,223.69	12,253.91	12,771.75	12,831.58	12,801.67	12,584.52	12,563.03	12,573.78
5280	Elwood Community School Corp	1,512.00	1,453.00	1,482.50	1,408.00	1,380.00	1,394.00	1,512.00	1,482.50	1,497.25	1,501.00	1,449.00	1,475.00
5910	Eminence Community School Corp	397.00	397.50	397.25	379.00	380.50	379.75	362.00	373.00	367.50	357.00	372.00	364.50
9365	Enlace Academy	75.00	79.00	77.00	173.50	173.00	173.25	-	-	-	366.00	364.00	365.00
7995	Evansville Vanderburgh Sch Corp	21,491.68	21,249.18	21,370.43	21,416.09	21,145.09	21,280.59	22,235.66	22,057.49	22,146.58	22,214.68	21,930.18	22,072.43
2155	Fairfield Community Schools	1,987.37	1,987.37	1,987.37	1,993.36	1,961.36	1,977.36	2,115.64	2,110.75	2,113.20	2,141.41	2,140.56	2,140.99
9370	Fall Creek Academy	468.50	432.00	450.25	188.00	194.00	191.00	-	-	-	-	-	-
2395	Fayette County School Corp	3,522.15	3,420.28	3,471.22	3,452.70	3,364.64	3,408.67	3,454.83	3,402.36	3,428.60	3,410.18	3,348.18	3,379.18
9390	Flanner House Elementary School	167.50	163.50	165.50	171.00	-	85.50	-	-	-	-	-	-
0370	Flat Rock-Hawcreek School Corp	878.00	871.50	874.75	839.00	825.00	832.00	840.00	842.00	841.00	858.00	861.00	859.50
0235	Fort Wayne Community Schools	28,626.54	28,412.54	28,519.54	28,343.12	28,146.84	28,244.98	28,603.88	28,392.40	28,498.14	28,505.32	28,442.84	28,474.08
4225	Franklin Community School Corp	4,862.85	4,863.35	4,863.10	4,920.28	4,839.52	4,879.90	5,071.58	5,038.87	5,055.23	5,078.87	4,999.44	5,039.16
2475	Franklin County Com Sch Corp	2,634.50	2,579.00	2,606.75	2,585.00	2,523.00	2,554.00	2,522.96	2,477.66	2,500.31	2,451.78	2,384.32	2,418.05
5310	Franklin Township Com Sch Corp	8,248.65	8,239.65	8,244.15	8,354.50	8,336.50	8,345.50	8,993.00	8,993.00	8,993.00	9,098.00	9,051.00	9,074.50
5245	Frankton-Lapel Community Schs	2,783.00	2,765.00	2,774.00	2,819.50	2,825.50	2,822.50	3,032.00	3,041.00	3,036.50	3,042.55	3,011.55	3,027.05
7605	Fremont Community Schools	949.50	957.35	953.43	956.25	930.41	943.33	924.44	929.22	926.83	924.10	923.12	923.61
8525	Frontier School Corporation	698.00	705.00	701.50	719.00	726.50	722.75	712.00	715.00	713.50	671.00	668.00	669.50
1820	Garrett-Keyser-Butler Com	1,715.50	1,707.50	1,711.50	1,713.00	1,709.50	1,711.25	1,798.00	1,789.00	1,793.50	1,794.24	1,772.24	1,783.24
4690	Gary Community School Corp	8,023.50	7,979.00	8,001.25	7,106.50	6,996.00	7,051.25	6,566.00	6,493.00	6,529.50	5,856.00	5,951.00	5,903.50
9535	Gary Lighthouse Charter School	1,502.50	1,497.50	1,500.00	1,438.50	1,422.50	1,430.50	1,498.00	1,504.00	1,501.00	1,507.00	1,497.00	1,502.00
9885	Gary Middle College	184.00	134.00	159.00	134.00	135.00	134.50	167.00	121.00	144.00	157.00	143.00	150.00
9665	Geist Montessori Academy	302.50	311.00	306.75	339.50	331.00	335.25	352.00	360.00	356.00	379.00	369.00	374.00
2315 1010	Goshen Community Schools Greater Clark County Schools	6,190.28 10,001.22	6,165.87 9,873.72	6,178.08 9,937.47	6,287.66 10,012.80	6,248.16 9,868.35	6,267.91 9,940.58	6,570.12 $10,223.95$	6,547.53 10,193.05	6,558.83 10,208.50	6,514.82 10,272.30	6,471.82 10,221.20	6,493.32 10,246.75
2120	Greater Clark County Schools Greater Jasper Con Schs	3,081.50	9,873.72 3,090.00		3,072.50	3,066.00	9,940.58 3,069.25	3,200.00	3,197.00	3,198.50	3,167.00	3,139.00	3,153.00
6755	Greater Jasper Con Scns Greencastle Community Sch Corp	1,897.21	1,859.30	3,085.75 1,878.26	3,072.50 1,857.63	1,836.81	3,069.25 1,847.22	1,932.00	1,917.00	3,198.50 1,924.50	1,864.26	3,139.00 1,841.26	3,153.00 1,852.76
6755 3125	Greenfield-Central Com Schools	4,397.62	4,381.12	4,389.37	4,328.62	4,320.06	4,324.34	4,499.06	4,496.06	1,924.50 4,497.56	4,491.22	4,479.24	4,485.23
0120	Greenheid-Central Com Schools	4,001.02	7,001.12	4,000.01	4,020.02	4,020.00	4,024.04	4,400.00	4,400.00	4,401.00	7,431.22	7,413.24	4,400.20

		FY2014	FY2014	FY2014	FY2015 Fall	FY2015	FY2015	FY2016 Fall	FY2016	FY2016	FY2017 Fall	FY2017 Spring	FY2017
Corp	Corp Name			Average ADM			Average ADM			Average ADM	ADM		Average ADM
1730	Greensburg Community Schools	2,214.66	2,194.66	2,204.66	2,177.54	2,152.54	2,165.04	2,229.03	2,200.12	2,214.58	2,222.20	2,197.03	2,209.62
4245	Greenwood Community Sch Corp	3,602.50	3,542.00	3,572.25	3,628.50	3,617.00	3,622.75	3,797.00	3,772.00	3,784.50	3,856.00	3,904.00	3,880.00
4700	Griffith Public Schools	2,289.50	2,268.50	2,279.00	2,276.50	2,258.00	2,267.25	2,359.00	2,378.00	2,368.50	2,455.00	2,393.00	2,424.00
7610	Hamilton Community Schools	406.00	410.50	408.25	409.50	387.50	398.50	379.00	371.00	375.00	329.00	326.00	327.50
3025	Hamilton Heights School Corp	2,175.43	2,148.51	2,161.97	2,145.20	2,141.34	2,143.27	2,254.90	2,256.09	2,255.50	2,279.18	2,250.64	2,264.91
3005	Hamilton Southeastern Schools	19,354.00	19,302.50	19,328.25	19,848.00	19,854.50	19,851.25	20,830.00	20,776.29	20,803.15	21,114.46	21,144.60	21,129.53
9705	Hammond Academy of Science & Tech	558.00	546.00	552.00	531.00	544.00	537.50	553.00	539.00	546.00	553.00	538.00	545.50
4580 9990	Hanover Community School Corp	2,070.00	2,059.00	2,064.50	2,061.50	2,034.50	2,048.00	2,151.00	2,157.15	2,154.08	2,203.00	2,172.00	2,187.50
9650	Heritage Inst of Arts and Tech Herron Charter	701.00	701.00	701.00	744.00	755.00	749.50	764.00	768.00	766.00	148.00 831.00	177.00 835.00	162.50 833.00
9865	Hoosier Acad Virtual Charter	3,974.50	4,003.50	3,989.00	3,013.50	3,642.00	3,327.75	3,691.00	3,779.00	3,735.00	3,367.00	2,955.00	3,161.00
9805	Hoosier Academy - Indianapolis	444.50	419.50	432.00	274.50	246.00	260.25	244.00	254.00	249.00	247.00	2,955.00	228.50
9655	Hope Academy	32.00	40.00	36.00	29.00	33.00	31.00	26.00	22.00	24.00	25.00	39.00	32.00
3625	Huntington Co Com Sch Corp	5,295.50	5,234.50	5,265.00	5,169.23	5,138.86	5,154.05	5,300.88	5,247.88	5,274.38	5,175.36	5,135.36	5,155.36
9850	Imagine Life Sciences Acad - West	535.50	508.50	522.00	551.50	532.00	541.75	474.00	454.00	464.00	0,170.00	0,100.00	0,100.00
9625	IN Acad for Sci Math Humanities	307.00	295.00	301.00	309.00	295.00	302.00	315.00	310.00	312.50	334.00	317.00	325.50
9435	Indiana Achievement Academy	-			82.00	75.00	78.50	-	-		-	-	-
9490	Indiana College Preparatory School	-	_	_	-	-	-	304.00	296.00	300.00	262.00	198.00	230.00
9905	Indiana Connections Academy	3,001.50	2,996.50	2,999.00	3,317.00	3,336.50	3,326.75	3,733.00	4,009.00	3,871.00	4,028.00	4,106.00	4,067.00
9765	Indiana Cyber Charter Sch Inc	189.50	232.00	210.75	1,137.00	1,171.50	1,154.25	-	-	-	-	-	-
9375	Indiana Math and Science Acad South	201.00	176.00	188.50	258.00	233.50	245.75	284.00	253.00	268.50	198.00	202.00	200.00
9785	Indiana Math and Science Academy	557.50	523.50	540.50	525.50	483.00	504.25	524.50	540.00	532.25	596.00	574.50	585.25
9895	Indiana Math Science Academy North	568.50	521.00	544.75	733.00	658.50	695.75	677.00	666.00	671.50	559.00	546.00	552.50
9890	Indiana Virtual School	102.00	117.00	109.50	464.00	657.00	560.50	1,285.00	1,909.00	1,597.00	2,910.00	3,690.00	3,300.00
9780	Indianapolis Acad of Excel -Chlng Fnd Aca	-	-	-	53.50	58.00	55.75	92.00	80.00	86.00	94.00	95.00	94.50
9770	Indianapolis Lighthouse East	-	-	-	-	-	-	215.00	212.00	213.50	277.00	272.00	274.50
9670	Indianapolis Metropolitan High School	312.00	274.00	293.00	262.00	262.00	262.00	260.00	262.00	261.00	269.00	271.00	270.00
5385	Indianapolis Public Schools	30,782.00	30,469.00	30,625.50	29,969.50	29,651.00	29,810.25	30,979.00	31,071.00	31,025.00	29,947.00	30,067.00	30,007.00
9575	Indpls Lighthouse Charter School	690.00	686.00	688.00	1,072.00	1,007.50	1,039.75	921.00	917.00	919.00	908.00	899.00	903.50
9120	Insight School of Indiana	-	-	-	-	-	-	-	-	-	651.00	761.00	706.00
9735	Inspire Academy	108.50	103.00	105.75	151.50	146.00	148.75	181.00	174.00	177.50	176.00	172.50	174.25
9860	International School of Columbus	170.00	-	85.00	-	-	-	-	-	-	-	-	-
9330	Irvington Community School	973.00	976.00	974.50	989.00	969.00	979.00	1,045.00	1,020.00	1,032.50	1,029.00	1,011.00	1,020.00
6900	Jac-Cen-Del Community Sch Corp	848.50	834.00	841.25	828.50	833.50	831.00	858.00	857.00	857.50	857.00	849.00	853.00
3945	Jay School Corp	3,336.50	3,353.00	3,344.75	3,334.00	3,305.00	3,319.50	3,452.00	3,425.00	3,438.50	3,379.34	3,357.84	3,368.59
4015	Jennings County Schools	4,466.42	4,346.02	4,406.22	4,317.64	4,193.64	4,255.64	4,392.34	4,324.48	4,358.41	4,355.18	4,256.18	4,305.68
7150	John Glenn School Corporation	1,783.50	1,785.00	1,784.25	1,787.00	1,790.00	1,788.50	1,887.00	1,885.00	1,886.00	1,901.00	1,892.00	1,896.50
9495	Joshua Academy	231.50	223.00	227.25	221.50	217.00	219.25	226.00	225.00	225.50	167.00	166.00	166.50
3785	Kankakee Valley School Corp	3,385.00	3,379.00	3,382.00	3,359.50	3,336.00	3,347.75	3,438.00	3,408.00	3,423.00	3,405.00	3,376.00	3,390.50
9400	KIPP Indpls College Preparatory	298.00	272.00	285.00	347.00	318.00	332.50	-	-	-	306.00	304.00	305.00
9410	KIPP Indy Unite Elementary	-	-	-	50.50	49.50	50.00	-	-	-	302.00	297.00	299.50
7525	Knox Community School Corp	1,850.50	1,815.50	1,833.00	1,800.50	1,778.50	1,789.50	1,888.00	1,886.00	1,887.00	1,904.00	1,854.00	1,879.00
3500	Kokomo School Corporation	6,026.82	5,986.69	6,006.76	5,885.62	5,800.98	5,843.30	5,941.80	5,937.66	5,939.73	5,851.29	5,777.86	5,814.58
7855	Lafayette School Corporation	6,720.46	6,687.49	6,703.98	6,873.50	6,803.50	6,838.50	7,320.00	7,238.00	7,279.00	7,229.75	7,268.53	7,249.14
4615	Lake Central School Corp	9,337.50	9,244.00	9,290.75	9,226.08	9,183.50	9,204.79	9,456.58	9,388.50	9,422.54	9,414.00	9,389.50	9,401.75
4650 4680	Lake Ridge Schools	1,874.00	1,845.00	1,859.50	1,921.00	1,861.00	1,891.00 1,405.00	1,955.00	1,919.00	1,937.00 1,409.50	1,884.00 1,307.00	1,883.00 1,287.00	1,883.50 1,297.00
4535	Lake Station Community Schools Lakeland School Corporation	1,437.00	1,415.00	1,426.00	1,413.50	1,396.50	2,055.25	1,429.00	1,390.00	,		,	2,002.50
	-	2,079.00	2,064.00 662.00	2,071.50 663.25	2,044.00 683.00	2,066.50 678.00	2,055.25 680.50	2,128.00	2,080.00 727.12	2,104.00 726.55	2,015.00 750.02	1,990.00 745.00	
3160 4945	Lanesville Community School Corp LaPorte Community School Corp	664.50	6,041.00	6,044.75	6,103.50	6,045.50	6,074.50	725.98 6,224.00	6,167.00	6,195.50	6,180.00	6,143.00	747.51 6,161.50
4945 1620	Lawrenceburg Com School Corp	6,048.50 1,878.50	6,041.00 1,832.50	6,044.75 1,855.50	1,899.50	6,045.50 1,882.50	1,891.00	2,002.00	1,989.00	6,195.50 1,995.50	1,989.00	6,143.00 1,995.00	1,992.00
0665	Lawrenceburg Com School Corp Lebanon Community School Corp	3,393.00	3,412.50	3,402.75	3,449.06	3,389.52	3,419.29	3,525.92	3,508.46	3,517.19	3,457.23	3,448.00	3,452.62
1895	Liberty-Perry Com School Corp	1,051.50	1,089.50	1,070.50	1,121.00	3,389.52 1,111.00	3,419.29 1,116.00	1,173.00	1,173.00	1,173.00	1,208.00	1,195.00	3,452.62 1,201.50
2950	Linton-Stockton School Corp	1,309.50	1,307.00	1,308.25	1,351.65	1,335.15	1,343.40	1,440.14	1,175.00	1,175.00	1,423.50	1,401.00	1,412.25
0875	Logansport Community Sch Corp	3,960.50	3,935.00	3,947.75	3,976.87	3,909.96	3,943.42	4,145.15	4,080.65	4,112.90	4,142.26	4,099.15	4,120.71
5525	Loogootee Community Sch Corp	908.50	895.50	902.00	887.50	871.00	879.25	847.00	846.50	846.75	811.00	803.00	807.00
8445	M S D Bluffton-Harrison	1,405.73	1,397.42	1,401.58	1,454.46	1,450.19	1,452.33	1,569.46	1,558.46	1,563.96	1,571.69	1,545.46	1,558.58
6460	M S D Blanton-Harrison M S D Boone Township	1,136.00	1,156.00	1,146.00	1,150.50	1,151.00	1,150.75	1,197.00	1,207.00	1,202.00	1,162.00	1,145.00	1,153.50
0100	M & D Doone Township	1,100.00	1,100.00	1,1 10.00	1,100.00	1,101.00	1,100.10	1,1000	1,201.00	1,202.00	1,102.00	2,110.00	1,100.00

		FY2014	FY2014	FY2014	FY2015 Fall	FY2015	FY2015	FY2016 Fall	FY2016	FY2016	FY2017 Fall	FY2017 Spring	FY2017
Corp	Corp Name			Average ADM			Average ADM			Average ADM	ADM	ADM	
5300	M S D Decatur Township	5,890.50	5,959.50	5,925.00	5,960.50	5,943.00	5,951.75	6,135.00	6,138.00	6,136.50	6,351.00	6,421.00	6,386.00
5330	M S D Lawrence Township	14,045.87	13,965.37	14,005.62	14,320.16	14,290.25	14,305.21	15,250.81	15,274.81	15,262.81	15,485.11	15,554.25	15,519.68
5925	M S D Martinsville Schools	4,849.19	4,810.19	4,829.69	4,786.00	4,753.00	4,769.50	4,873.00	4,765.00	4,819.00	4,602.00	4,557.00	4,579.50
6590	M S D Mount Vernon	2,081.78	2,100.72	2,091.25	2,072.97	2,053.00	2,062.99	2,056.25	2,042.25	2,049.25	2,066.04	2,026.60	2,046.32
6600 4860	M S D North Posey Co Schools M S D of New Durham Township	1,362.50 878.00	1,363.00 879.50	1,362.75 878.75	1,340.50 906.00	1,350.50 890.50	1,345.50 898.25	1,417.13 972.00	1,415.13 960.50	1,416.13 966.25	1,409.13 893.00	1,388.13 878.00	1,398.63
5340	M S D of New Durnam Township	13,868.99	13,857.79	13,863.39	14,076.42	14,080.42	14,078.42	15,255.60	15,177.60	15,216.60	15,799.93	15,832.48	885.50 15,816.21
5350	M S D Pike Township	10,539.00	10,512.50	10,525.75	10,705.50	10,722.50	10,714.00	11,187.00	11,147.00	11,167.00	11,225.00	11,219.00	11,222.00
2960	M S D Shakamak Schools	796.00	782.00	789.00	793.50	801.50	797.50	842.00	812.00	827.00	823.00	815.00	819.00
0125	M S D Southwest Allen County Schools	6,742.50	6,686.50	6,714.50	6,798.50	6,718.00	6,758.25	7,056.00	7,012.00	7,034.00	7,166.00	7,152.50	7,159.25
7615	M S D Steuben County	2,882.00	2,834.50	2,858.25	2,813.00	2,762.00	2,787.50	2,780.02	2,774.00	2,777.01	2,775.00	2,769.00	2,772.00
8050	M S D Wabash County Schools	2,077.50	2,093.00	2,085.25	2,131.50	2,109.00	2,120.25	2,137.00	2,177.00	2,157.00	2,038.00	2,078.00	2,058.00
8115	M S D Warren County	1,104.00	1,105.50	1,104.75	1,109.50	1,112.50	1,111.00	1,162.00	1,154.00	1,158.00	1,246.00	1,238.00	1,242.00
5360	M S D Warren Township	11,415.00	11,297.50	11,356.25	11,415.00	11,328.00	11,371.50	12,034.00	12,007.00	12,020.50	11,963.00	12,032.00	11,997.50
5370	M S D Washington Township	10,565.38	10,522.00	10,543.69	10,799.16	10,710.66	10,754.91	11,212.61	11,110.14	11,161.38	11,416.53	11,349.65	11,383.09
5375	M S D Wayne Township	14,892.06	14,819.42	14,855.74	15,000.17	14,937.17	14,968.67	16,034.85	15,855.49	15,945.17	16,126.08	16,120.40	16,123.24
5615	Maconaquah School Corp	2,150.50	2,150.00	2,150.25	2,169.50	2,167.67	2,168.59	2,271.00	2,268.00	2,269.50	2,261.00	2,252.00	2,256.50
3995	Madison Consolidated Schools	2,897.50	2,856.00	2,876.75	2,782.00	2,757.78	2,769.89	2,787.02	2,776.22	2,781.62	2,771.45	2,746.38	2,758.92
2825	Madison-Grant United Sch Corp	1,287.50	1,275.50	1,281.50	1,222.50	1,218.00	1,220.25	1,252.00	1,233.00	1,242.50	1,191.00	1,180.00	1,185.50
8045	Manchester Community Schools	1,558.50	1,542.50	1,550.50	1,541.50	1,542.50	1,542.00	1,570.00	1,558.00	1,564.00	1,579.00	1,594.50	1,586.75
9915	Marion Academy	-	-	-	-	-	•	176.00	192.00	184.00	185.00	223.00	204.00
2865	Marion Community Schools	3,597.50	3,523.00	3,560.25	3,529.51	3,432.50	3,481.01	3,563.00	3,579.00	3,571.00	3,593.00	3,614.00	3,603.50
9955	Mays Community Academy	-		-	-	-		116.00	113.00	114.50	174.00	180.00	177.00
3640	Medora Community School Corp	251.50	258.00	254.75	239.50	234.50	237.00	214.00	229.00	221.50	192.00	200.00	196.00
4600	Merrillville Community School	6,540.83	6,472.09	6,506.46	6,388.88	6,455.81	6,422.35	6,697.66	6,677.86	6,687.76	6,499.22	6,559.85	6,529.54
4925	Michigan City Area Schools	5,684.00	5,613.50	5,648.75	5,468.50	5,437.00	5,452.75	5,599.00	5,558.00	5,578.50	5,560.00	5,515.00	5,537.50
2275	Middlebury Community Schools	4,225.25	4,187.04	4,206.15	4,296.35	4,249.81	4,273.08	4,554.52	4,529.04	4,541.78	4,580.66	4,528.05	4,554.36
6910 3335	Milan Community Schools Mill Creek Community Sch Corp	1,147.00 1,499.50	1,127.00 1,481.00	1,137.00 1,490.25	1,153.50 1,489.00	1,141.50 1,474.50	1,147.50 1,481.75	1,126.00 1,527.00	1,123.50 1,502.00	1,124.75 $1,514.50$	1,150.00 1,508.00	1,150.00 1,488.00	1,150.00 1,498.00
ээээ 2855	Mississinewa Community School Corp	2,354.50	2,379.00	2,366.75	2,399.50	2,369.50	2,384.50	2,413.00	2,435.00	2,424.00	2,420.00	2,402.00	2,411.00
5085	Mitchell Community Schools	1,629.00	1,579.50	1,604.25	1,573.00	1,576.50	1,574.75	1,654.00	1,619.00	1,636.50	1,586.00	1,560.00	1,573.00
6820	Monroe Central School Corp	948.63	951.13	949.88	965.90	966.40	966.15	1,026.00	1,013.00	1,019.50	1,042.00	1,035.00	1,038.50
5740	Monroe County Com Sch Corp	10,285.50	10,213.00	10,249.25	10,328.00	10,275.00	10,301.50	10,801.00	10,727.00	10,764.00	10,847.00	10,721.50	10,784.25
5900	Monroe-Gregg School District	1,441.50	1,433.50	1,437.50	1,419.50	1,420.00	1,419.75	1,504.00	1,499.00	1,501.50	1,514.00	1,531.00	1,522.50
9590	Monument Lighthouse Charter School	612.00	567.50	589.75	-,110.00		-,110.10	-,001.00	-,100.00	-,001.00	-,011.00	-,001.00	-,022.00
5930	Mooresville Con School Corp	4,377.50	4,305.00	4,341.25	4,265.50	4,239.00	4,252.25	4,487.00	4,434.00	4,460.50	4,442.00	4,426.00	4,434.00
3135	Mt Vernon Community Sch Corp	3,442.50	3,399.00	3,420.75	3,436.00	3,459.00	3,447.50	3,678.00	3,749.00	3,713.50	3,832.00	3,824.00	3,828.00
1970	Muncie Community Schools	6,254.50	6,100.50	6,177.50	5,821.00	5,748.00	5,784.50	5,865.00	5,760.00	5,812.50	5,620.00	5,553.00	5,586.50
9730	Neighbors New Vista High School	171.00	177.00	174.00	175.00	187.00	181.00	186.00	190.00	188.00	230.00	260.00	245.00
8305	Nettle Creek School Corp	1,095.50	1,087.00	1,091.25	1,061.00	1,067.00	1,064.00	1,115.76	1,098.88	1,107.32	1,106.56	1,088.14	1,097.35
2400	New Albany-Floyd Co Con Sch	10,826.92	10,872.04	10,849.48	10,904.94	10,886.17	10,895.56	11,339.02	11,326.18	11,332.60	11,363.33	11,303.45	11,333.39
3445	New Castle Community Sch Corp	3,345.50	3,307.50	3,326.50	3,313.50	3,292.50	3,303.00	3,321.00	3,293.00	3,307.00	3,244.00	3,215.00	3,229.50
9340	New Community School	189.50	200.00	194.75	225.00	220.50	222.75	212.00	202.00	207.00	147.00	-	73.50
4805	New Prairie United School Corp	2,812.00	2,837.50	2,824.75	2,911.00	2,873.00	2,892.00	2,986.00	2,956.00	2,971.00	3,053.00	3,019.00	3,036.00
9930	Nexus Academy of Indianapolis	74.00	78.00	76.00	114.00	103.00	108.50	133.00	125.00	129.00	128.00	94.00	111.00
4255	Nineveh-Hensley-Jackson United	1,766.00	1,741.00	1,753.50	1,747.00	1,721.00	1,734.00	1,785.00	1,797.00	1,791.00	1,805.00	1,793.00	1,799.00
3070	Noblesville Schools	9,354.50	9,293.50	9,324.00	9,495.50	9,448.00	9,471.75	10,059.00	10,046.00	10,052.50	10,289.00	10,203.00	10,246.00
0025	North Adams Community Schools	1,696.00	1,687.50	1,691.75	1,678.50	1,691.00	1,684.75	1,785.00	1,778.00	1,781.50	1,759.50	1,740.50	1,750.00
6375	North Central Parke Con Sch Corp	1,209.00	1,223.00	1,216.00	1,212.50	1,180.00	1,196.25	1,246.00	1,231.00	1,238.50	1,232.00	1,205.00	1,218.50
1375	North Daviess Com Schools	1,122.00	1,118.00	1,120.00	1,112.00	1,106.00	1,109.00	1,171.00	1,164.00	1,167.50	1,166.00	1,177.00	1,171.50
2735	North Gibson School Corp	1,990.50	1,956.00	1,973.25	1,978.89	1,973.89	1,976.39	2,055.89	2,022.26	2,039.08	2,024.26	2,005.52	2,014.89
3180	North Harrison Com School Corp	2,104.62	2,097.62	2,101.12	2,115.98	2,111.48	2,113.73	2,191.47	2,183.47	2,187.47	2,218.00	2,200.47	2,209.24
7515 4315	North Judson-San Pierre Sch Corp North Knox School Corp	1,157.09 1,289.00	1,149.86	1,153.48 1,276.75	1,117.50 1,301.00	1,120.50 1,284.50	1,119.00 1,292.75	1,056.00 1,309.00	1,036.00	1,046.00	1,023.00 1.334.50	1,050.50	1,036.75
4315 5075	North Knox School Corp North Lawrence Com Schools	1,289.00 4,917.41	1,264.50 4,843.28	4,880.35	1,301.00 4,828.52	1,284.50 4,758.86	1,292.75 4,793.69	4,946.17	1,298.50 4,928.18	1,303.75 4,937.18	1,334.50 4,869.90	1,321.00 4,863.66	1,327.75 4,866.78
5620	North Lawrence Com Schools North Miami Community Schools	925.00	4,843.28 933.00	4,880.35 929.00	4,828.52 915.50	4,758.86 888.50	902.00	910.00	4,928.18 907.00	4,937.18 908.50	4,869.90 914.00	909.00	4,866.78 911.50
5835	North Montgomery Com Sch Corp	1,851.05	1,853.55	1,852.30	1,859.00	1,853.60	1,856.30	1,881.05	1,870.00	1,875.53	1,861.00	1,905.00	1,883.00
5945	North Newton School Corp	1,410.00	1,388.50	1,399.25	1,369.50	1,357.14	1,363.32	1,349.00	1,341.00	1,345.00	1,404.00	1,385.00	1,394.50
5510	Tion fremion behoof outp	1,110.00	1,300.00	1,000.20	1,000.00	1,001.11	1,000.02	2,510.00	1,011.00	2,040.00	2,404.00	1,000.00	2,004.00

Com	Corp Name	FY2014	FY2014		FY2015 Fall ADM	FY2015		FY2016 Fall	FY2016	FY2016	FY2017 Fall ADM	FY2017 Spring ADM	FY2017 Average ADM
Corp 6715	North Putnam Community Schools	1,484.50	1,495.00	Average ADM 1,489.75	1,455.50	1,448.50	Average ADM 1,452.00	1,436.00	1,425.00	Average ADM 1,430.50	1,427.00	1,440.00	1,433.50
7385	North Spencer County Sch Corp	1,837.50	1,830.50	1,834.00	1,828.50	1,826.50	1,827.50	1,897.66	1,895.65	1,896.66	1,923.00	1,905.00	1,914.00
8010	North Vermillion Com Sch Corp	702.50	695.50	699.00	678.50	696.50	687.50	746.00	752.00	749.00	754.00	742.00	748.00
3295	North West Hendricks Schools	1,851.00	1,849.50	1,850.25	1,808.50	1,794.50	1,801.50	1,886.00	1,886.00	1,886.00	1,874.00	1,871.00	1,872.50
8515	North White School Corp	806.00	804.00	805.00	808.00	796.50	802.25	854.00	838.00	846.00	862.00	857.00	859.50
2040	Northeast Dubois Co Sch Corp	920.50	900.50	910.50	864.00	868.00	866.00	879.00	866.00	872.50	849.00	845.00	847.00
7645	Northeast School Corp	1,237.00	1,207.00	1,222.00	876.50	901.50	889.00	923.00	913.00	918.00	864.00	858.00	861.00
8375	Northeastern Wayne Schools	1,203.50	1,179.50	1,191.50	1,192.50	1,194.00	1,193.25	1,262.00	1,273.00	1,267.50	1,289.00	1,295.00	1,292.00
8435	Northern Wells Com Schools	2,295.22	2,257.38	2,276.30	2,291.86	2,247.61	2,269.74	2,398.30	2,376.85	2,387.58	2,418.66	2,409.77	2,414.22
0225	Northwest Allen County Schools	6,611.48	6,568.49	6,589.99	6,720.02	6,698.52	6,709.27	7,124.96	7,090.96	7,107.96	7,341.98	7,295.98	7,318.98
7350	Northwestern Con School Corp	1,349.50	1,357.00	1,353.25	1,321.00	1,328.50	1,324.75	1,413.00	1,409.00	1,411.00	1,424.00	1,440.00	1,432.00
3470	Northwestern School Corp	1,676.00	1,669.50	1,672.75	1,704.00	1,700.50	1,702.25	1,765.00	1,748.00	1,756.50	1,813.00	1,819.00	1,816.00
5625	Oak Hill United School Corp	1,563.00	1,557.89	1,560.45	1,592.27	1,593.27	1,592.77	1,681.24	1,670.27	1,675.76	1,703.43	1,673.86	1,688.65
9640	Options Charter Sch - Noblesville	165.00	168.00	166.50	180.00	192.00	186.00	203.00	210.00	206.50	200.00	224.00	212.00
9325	Options Charter School - Carmel	167.00	162.00	164.50	180.00	180.00	180.00	188.00	184.00	186.00	175.00	197.00	186.00
7495	Oregon-Davis School Corp	590.00	583.50	586.75	589.50	576.00	582.75	609.00	596.00	602.50	595.00	575.00	585.00
6145	Orleans Community Schools	818.00	834.50	826.25	809.00	799.50	804.25	827.00	808.00	817.50	810.00	800.00	805.00
9720	Padua Academy	220.00	212.00	216.00	229.00	223.00	226.00	-	-	-	-	-	-
6155	Paoli Community School Corp	1,556.00	1,523.00	1,539.50	1,525.00	1,504.50	1,514.75	1,489.00	1,419.00	1,454.00	1,443.00	1,427.00	1,435.00
9680	Paramount School of Excellence Inc	497.00	465.00	481.00	575.50	556.00	565.75	649.50	614.00	631.75	696.00	654.00	675.00
7175	Penn-Harris-Madison Sch Corp	10,189.27	10,128.63	10,158.95	10,224.57	10,214.53	10,219.55	10,667.77	10,685.19	10,676.48	10,716.06	10,707.59	10,711.83
6325 5635	Perry Central Com Schools Corp Peru Community Schools	1,107.00 2,050.62	1,102.50	1,104.75	1,109.50 2,044.68	1,116.00	1,112.75	1,183.00	1,178.00 2,063.00	1,180.50 2,074.09	1,207.00 2,033.18	1,204.00 2,022.24	1,205.50 $2,027.71$
9925	Phalen Ldrshp Acad - IN Inc	112.00	2,022.12 107.00	2,036.37 109.50	2,044.68	2,021.00 227.00	2,032.84 235.75	2,085.18 326.00	302.00	314.00	314.00	2,022.24	2,027.71
9925 6445	Pike County School Corp	1,844.00	1,821.50	1,832.75	1,808.00	1,805.50	1,806.75	1,868.00	1,830.00	1,849.00	1,829.00	1,826.00	1,827.50
0775	Pioneer Regional School Corp	909.50	912.50	911.00	894.50	875.00	884.75	919.95	918.11	919.03	918.00	923.00	920.50
3330	Plainfield Community Sch Corp	4,945.50	4,899.50	4,922.50	5,027.00	5,005.50	5,016.25	5,254.00	5,199.00	5,226.50	5,343.00	5,325.00	5,334.00
5485	Plymouth Community School Corp	3,552.90	3,536.39	3,544.65	3,589.28	3,566.34	3,577.81	3,663.00	3,629.07	3,646.04	3,598.61	3,591.74	3,595.18
6550	Portage Township Schools	7,664.00	7,680.00	7,672.00	7,568.50	7,602.50	7,585.50	7,779.00	7,697.00	7,738.00	7,721.00	7,612.00	7,666.50
6520	Porter Township School Corp	1,431.00	1,418.00	1,424.50	1,371.50	1,371.50	1,371.50	1,389.00	1,388.00	1,388.50	1,341.00	1,357.00	1,349.00
4515	Prairie Heights Com Sch Corp	1,339.00	1,316.50	1,327.75	1,266.50	1,253.50	1,260.00	1,289.00	1,280.00	1,284.50	1,279.00	1,274.00	1,276.50
6825	Randolph Central School Corp	1,483.00	1,468.50	1,475.75	1,467.00	1,444.00	1,455.50	1,517.00	1,501.00	1,509.00	1,499.00	1,488.00	1,493.50
6835	Randolph Eastern School Corp	853.50	843.50	848.50	873.50	865.50	869.50	876.50	852.50	864.50	850.00	860.00	855.00
6805	Randolph Southern School Corp	486.00	488.50	487.25	466.00	474.50	470.25	507.00	510.00	508.50	523.00	512.00	517.50
9690	Renaissance Academy Charter	206.50	196.00	201.25	221.00	213.00	217.00	250.00	245.00	247.50	246.00	244.00	245.00
3815	Rensselaer Central School Corp	1,567.59	1,559.08	1,563.34	1,561.47	1,534.01	1,547.74	1,571.75	1,569.36	1,570.56	1,587.53	1,569.82	1,578.68
5705	Richland-Bean Blossom C S C	2,592.50	2,585.50	2,589.00	2,678.00	2,652.50	2,665.25	2,780.00	2,768.00	2,774.00	2,730.00	2,721.00	2,725.50
8385	Richmond Community Schools	4,813.64	4,787.14	4,800.39	4,775.89	4,729.39	4,752.64	4,869.27	4,775.27	4,822.27	4,731.00	4,640.00	4,685.50
6080	Rising Sun-Ohio Co Com	816.00	798.50	807.25	783.50	766.00	774.75	753.00	758.00	755.50	770.00	784.00	777.00
4590	River Forest Community Sch Corp	1,404.50	1,393.00	1,398.75	1,408.00	1,381.00	1,394.50	1,498.00	1,500.00	1,499.00	1,532.00	1,564.00	1,548.00
2645	Rochester Community Sch Corp	1,778.50	1,741.40	1,759.95	1,797.19	1,765.63	1,781.41	1,796.00	1,807.05	1,801.53	1,821.32	1,823.32	1,822.32
9875	Rock Creek Community Academy	447.00	451.50	449.25	489.50	486.50	488.00	493.00	484.00	488.50	507.00	485.00	496.00
1180	Rossville Con School District	950.63	952.50	951.57	983.50	979.00	981.25	1,014.00	1,009.00	1,011.50	996.00	996.00	996.00
9465	Rural Community Schools Inc	128.00	126.00	127.00	136.50	142.00	139.25	153.00	147.00	150.00	166.00	173.00	169.50
6995	Rush County Schools	2,375.32	2,370.82	2,373.07	2,308.84	2,272.76	2,290.80	2,202.26	2,175.00	2,188.63	2,089.00	2,083.00	2,086.00
8205	Salem Community Schools	1,861.50	1,863.50	1,862.50	1,852.50	1,837.00	1,844.75	1,967.94	1,952.94	1,960.44	1,909.94	1,921.94	1,915.94
4670	School City of East Chicago	4,407.00	4,310.50	4,358.75	4,336.00	4,213.00	4,274.50	4,476.00	4,421.00	4,448.50	4,421.00	4,421.00	4,421.00
4710	School City of Hammond	12,432.27	12,345.00	12,388.64	12,546.00	12,553.50	12,549.75	13,135.00	13,006.00	13,070.50	13,142.00	13,098.00	13,120.00
4730	School City of Hobart	3,880.00	3,900.50	3,890.25	3,893.50	3,885.50	3,889.50	4,057.07	4,063.07	4,060.07	4,002.42	3,966.42	3,984.42
$7200 \\ 4720$	School City of Mishawaka School Town of Highland	4,837.50 3,136.50	4,812.50 3,105.00	4,825.00 3,120.75	4,742.00 3,096.50	4,676.53 3,083.00	4,709.27 3,089.75	4,985.00 3,165.00	4,968.00 3,141.00	4,976.50 3,153.00	5,124.00 3,189.00	5,096.00 3,158.00	5,110.00 3,173.50
4720 4740	School Town of Highland School Town of Munster	3,136.50	3,105.00	3,120.75 3,948.25	3,882.02	3,886.02	3,089.75 3,884.02	3,165.00	3,141.00	3,153.00 3,899.78	3,189.00	3,158.00 3,962.00	3,173.50 3,955.01
5400	School Town of Munster School Town of Speedway	1,614.50	1,610.00	3,948.25 1,612.25	1,668.50	1,659.50	1,664.00	1,718.00	1,686.00	1,702.00	1,803.00	1,796.00	3,955.01 1,799.50
7230	Scott County School District 1	1,181.00	1,197.00	1,189.00	1,207.00	1,201.50	1,204.25	1,213.00	1.181.00	1,197.00	1.175.00	1,750.00	1,162.50
7255	Scott County School District 1 Scott County School District 2	2,582.00	2,543.00	2,562.50	2,520.00	2,515.00	2,517.50	2,607.00	2,637.00	2,622.00	2,677.00	2,677.00	2,677.00
9485	SE Neighborhood Sch of Excellence	386.00	375.50	380.75	441.00	436.00	438.50	490.00	497.00	493.50	550.00	541.00	545.50
9985	Seven Oaks Classical School	-	-	-	-	-		-	101.00	-	161.00	166.00	163.50
3675	Seymour Community Schools	4,070.50	4,026.00	4,048.25	4,310.50	4,280.00	4,295.25	4,591.00	4,559.00	4,575.00	4,668.00	4,623.00	4,645.50

_		FY2014	FY2014		FY2015 Fall	FY2015	FY2015	FY2016 Fall	FY2016	FY2016		FY2017 Spring	FY2017
Corp	Corp Name			Average ADM			Average ADM			Average ADM	ADM		Average ADM
7285	Shelby Eastern Schools	1,235.00	1,217.00	1,226.00	1,215.50	1,202.00	1,208.75	1,225.00	1,207.00	1,216.00	1,173.00	1,177.00	1,175.00
7365 3435	Shelbyville Central Schools Shenandoah School Corporation	3,759.50 1,338.50	3,732.00 1,357.00	3,745.75 1,347.75	3,733.50 1,332.50	3,732.50 1,335.50	3,733.00 1,334.00	3,856.16 1,394.00	3,856.50 1,399.00	3,856.33 1,396.50	3,917.50 1,393.00	3,897.00 1,407.00	3,907.25 1,400.00
3055	Sheridan Community Schools	1,011.50	1,014.00	1,012.75	1,016.50	1,016.00	1,016.25	1,038.00	1,036.00	1,037.00	1,032.00	1,031.00	1,031.50
5520	Shoals Community School Corp	561.50	565.00	563.25	553.50	540.00	546.75	577.00	579.00	578.00	579.00	574.00	576.50
9315	Signature School Inc	330.00	323.00	326.50	330.00	325.00	327.50	347.00	343.00	345.00	363.00	351.00	357.00
9760	Smith Academy for Excellence	88.00	83.00	85.50	65.00	79.00	72.00	90.00	88.00	89.00	73.00	73.00	73.00
8625	Smith-Green Community Schools	1,150.50	1,137.00	1,143.75	1,151.84	1,154.84	1,153.34	1,195.50	1,182.38	1,188.94	1,196.00	1,186.00	1,191.00
0035	South Adams Schools	1,288.26	1,212.76	1,250.51	1,258.76	1,171.40	1,215.08	1,254.90	1,209.41	1,232.16	1,285.52	1,234.39	1,259.96
7205	South Bend Community Sch Corp	17,995.08	17,913.58	17,954.33	17,717.33	17,669.25	17,693.29	17,649.02	17,450.56	17,549.79	17,222.57	17,095.57	17,159.07
4940	South Central Com School Corp	921.00	901.00	911.00	899.50	906.50	903.00	914.00	918.00	916.00	937.00	937.00	937.00
1600	South Dearborn Com School Corp	2,628.50	2,645.50	2,637.00	2,551.00	2,520.00	2,535.50	2,582.00	2,556.00	2,569.00	2,505.00	2,482.00	2,493.50
2765	South Gibson School Corp	1,918.41	1,921.44	1,919.93	1,890.80	1,888.29	1,889.55	1,953.27	1,929.27	1,941.27	1,967.09	1,966.27	1,966.68
3190	South Harrison Com Schools	2,936.42	2,942.35	2,939.39	2,957.94	2,936.44	2,947.19	3,042.00	2,995.48	3,018.74	3,002.35	3,008.43	3,005.39
3415	South Henry School Corp	769.50	776.50	773.00	759.50	756.00	757.75	788.00	801.00	794.50	830.00	832.00	831.00
4325	South Knox School Corp	1,153.50	1,157.00	1,155.25	1,181.50	1,181.00	1,181.25	1,216.00	1,216.00	1,216.00	1,244.00	1,251.00	1,247.50
5255	South Madison Com Sch Corp	4,372.00	4,327.50	4,349.75	4,400.00	4,341.50	4,370.75	4,593.00	4,520.00	4,556.50	4,486.00	4,491.00	4,488.50
5845	South Montgomery Com Sch Corp	1,685.50	1,651.50	1,668.50	1,617.00	1,589.00	1,603.00	1,676.00	1,667.00	1,671.50	1,684.00	1,669.00	1,676.50
5995	South Newton School Corp	844.50	845.50	845.00	851.50	840.00	845.75	890.00	906.00	898.00	853.00	857.00	855.00
6705	South Putnam Community Schools	1,093.50	1,117.00	1,105.25	1,112.00	1,111.50	1,111.75	1,136.00	1,143.00	1,139.50	1,138.43	1,143.30	1,140.87
6865	South Ripley Com Sch Corp	1,109.50	1,110.00	1,109.75	1,135.28	1,132.28	1,133.78	1,181.54	1,170.54	1,176.04	1,133.00	1,149.00	1,141.00
7445 8020	South Spencer County Sch Corp South Vermillion Com Sch Corp	1,256.66 1,739.00	1,247.54 1,704.50	1,252.10 1,721.75	1,246.57 1,679.50	1,228.14 1,649.50	1,237.36 1,664.50	1,228.52 1,704.00	1,212.57 1,689.00	1,220.55 1,696.50	1,202.38 1,711.00	1,192.45 1,682.00	1,197.42 1,696.50
2100	South vermillion Com Sch Corp Southeast Dubois Co Sch Corp	1,759.00	1,704.50	1,721.75	1,229.42	1,649.50	1,064.50	1,272.39	1,276.26	1,096.50	1,711.00	1,682.00	1,249.65
2455	Southeast Fountain School Corp	1,113.50	1,099.50	1,106.50	1,093.00	1,081.50	1,087.25	1,091.00	1,090.00	1,090.50	1,071.00	1,057.00	1,064.00
0815	Southeast Fountain School Corp	1,362.50	1,332.00	1,347.25	1,347.00	1,345.00	1,346.00	1,384.00	1,392.00	1,388.00	1,343.00	1,320.00	1,331.50
3115	Southern Hancock Co Com Sch Corp	3,117.00	3,108.50	3,112.75	3,185.50	3,201.00	3,193.25	3,352.50	3,350.00	3,351.25	3,439.50	3,433.50	3,436.50
8425	Southern Wells Com Schools	823.00	832.00	827.50	823.50	816.50	820.00	842.00	834.00	838.00	842.00	829.00	835.50
2110	Southwest Dubois Co Sch Corp	1,680.00	1,675.50	1,677.75	1,693.00	1,676.50	1,684.75	1,759.00	1,722.00	1,740.50	1,731.00	1,727.00	1,729.00
6260	Southwest Parke Com Sch Corp	952.00	949.50	950.75	936.00	924.50	930.25	1,000.00	984.00	992.00	1,024.00	1,009.00	1,016.50
7715	Southwest School Corp	1,662.50	1,656.00	1,659.25	1,720.00	1,704.50	1,712.25	1,752.00	1,724.00	1,738.00	1,718.00	1,683.00	1,700.50
7360	Southwestern Con Sch Shelby Co	599.00	601.50	600.25	606.00	613.00	609.50	612.00	612.00	612.00	583.00	581.00	582.00
4000	Southwestern-Jefferson Co Con	1,261.50	1,261.50	1,261.50	1,274.00	1,282.00	1,278.00	1,376.00	1,363.00	1,369.50	1,322.00	1,318.00	1,320.00
6195	Spencer-Owen Community Schools	2,525.21	2,499.71	2,512.46	2,472.71	2,412.21	2,442.46	2,499.42	2,492.42	2,495.92	2,485.42	2,482.44	2,483.93
6160	Springs Valley Com School Corp	898.50	872.50	885.50	864.50	852.50	858.50	875.00	879.00	877.00	855.00	843.00	849.00
9980	Steel City Academy/Global Leadership Acad	-	-	-	-	-	-	-	-	-	155.00	137.00	146.00
9960	Success Academy Primary School	-	-	-	-	-	-	443.00	425.00	434.00	480.00	476.00	478.00
1560	Sunman-Dearborn Com Sch Corp	3,870.00	3,852.50	3,861.25	3,757.00	3,756.00	3,756.50	3,866.00	3,836.00	3,851.00	3,813.00	3,773.00	3,793.00
7775	Switzerland County School Corp	1,410.00	1,398.50	1,404.25	1,436.50	1,415.50	1,426.00	1,519.00	1,488.00	1,503.50	1,486.00	1,476.50	1,481.25
3460	Taylor Community School Corp	1,168.11	1,167.63	1,167.87	1,140.50	1,128.50	1,134.50	1,189.00	1,201.00	1,195.00	1,253.00	1,211.00	1,232.00
6350	Tell City-Troy Twp School Corp	1,431.50	1,420.00	1,425.75	1,422.00	1,394.00	1,408.00	1,459.00	1,470.50	1,464.75	1,479.37	1,454.37	1,466.87
9460	Thea Bowman Leadership Academy	1,387.50	1,385.50	1,386.50	1,263.50	1,246.00	1,254.75	1,266.00	1,262.00	1,264.00	1,181.00	1,139.00	1,160.00
9740	Thurgood Marshall Leadership Academy	106.50	108.50	107.50	100.50	95.00	97.75	120.00	130.00	125.00	158.00	154.50	156.25
9350	Timothy L Johnson Academy	283.00	277.50	280.25	216.00	211.50	213.75	293.00	284.00	288.50	313.00	302.00	307.50
9940	Tindley Collegiate Academy	306.00	285.00	295.50	350.00	333.00	341.50	318.00	306.00	312.00	270.00	263.00	266.50
9425	Tindley Genesis Academy	- 000 00	970.00	- 270.00	-	- 991.00	900.50	154.00	144.00	149.00	217.00	204.00	210.50
9745 9945	Tindley Preparatory Academy	288.00 248.00	270.00	279.00 249.25	300.00	281.00	290.50 456.25	223.00	197.00 400.00	210.00 402.00	190.00	183.00	186.50 531.50
9945	Tindley Renaissance Academy Tindley Summit Academy	248.00	250.50	249.20	457.50 143.50	455.00 140.00	456.25 141.75	404.00 297.00	285.00	402.00 291.00	548.00 315.00	515.00 270.00	292.50
7865	Tippecanoe School Corp	12,037.92	11,950.26	11,994.09	12,144.40	12,045.48	12,094.94	12,994.84	12,879.70	12,937.27	13,323.35	13,165.94	13,244.65
4445	Tippecanoe Valley School Corp	1,910.62	1,883.50	1,897.06	1,897.52	1,885.60	1,891.56	1,898.52	1,870.30	1,884.41	1,847.08	1,812.38	1,829.73
7945	Tipton Community School Corp	1,669.50	1,674.00	1,671.75	1,712.00	1,721.00	1,716.50	1,716.50	1,693.50	1,705.00	1,642.00	1,625.00	1,633.50
7935	Tri-Central Community Schools	804.50	800.50	802.50	804.00	793.00	798.50	809.73	808.73	809.23	775.00	767.00	771.00
8535	Tri-County School Corp	723.18	721.68	722.43	692.62	699.62	696.12	742.85	745.42	744.14	725.43	712.43	718.93
4645	Tri-Creek School Corp	3,375.00	3,362.00	3,368.50	3,303.00	3,278.00	3,290.50	3,320.01	3,313.01	3,316.51	3,309.01	3,281.01	3,295.01
5495	Triton School Corporation	934.50	928.00	931.25	906.50	913.50	910.00	918.00	910.00	914.00	899.00	911.00	905.00
4915	Tri-Township Cons School Corp	352.00	361.00	356.50	377.00	380.00	378.50	398.00	389.00	393.50	383.02	379.02	381.02
8565	Twin Lakes School Corp	2,369.50	2,349.00	2,359.25	2,310.00	2,256.00	2,283.00	2,397.00	2,377.00	2,387.00	2,341.00	2,351.00	2,346.00
				,			,					,	

		FY2014	FY2014		FY2015 Fall	FY2015	FY2015	FY2016 Fall	FY2016	FY2016		FY2017 Spring	FY2017
Corp	Corp Name	Fall ADM		Average ADM	ADM		Average ADM			Average ADM	ADM		Average ADM
7950	Union Co-Clg Corner Joint Sch Dist	1,425.00	1,412.50	1,418.75	1,397.50	1,401.50	1,399.50	1,422.00	1,439.00	1,430.50	1,411.00	1,397.00	1,404.00
6795	Union School Corporation	359.00	368.56	363.78	323.50	312.00	317.75	237.00	254.00	245.50	254.00	285.00	269.50
6530	Union Township School Corp	1,491.50	1,505.00	1,498.25	1,486.50	1,480.50	1,483.50	1,504.00	1,499.00	1,501.50	1,467.00	1,465.00	1,466.00
7215	Union-North United School Corp	1,097.00	1,092.50	1,094.75	1,070.00	1,056.50	1,063.25	1,102.00	1,103.00	1,102.50	1,116.00	1,145.00	1,130.50
9480	University Heights Preparatory Acd	227.00	234.00	230.50	193.00	184.00	188.50	-	-	-	-	-	-
6560	Valparaiso Community Schools	6,199.98	6,144.67	6,172.33	6,046.52	6,009.15	6,027.84	6,166.57	6,149.90	6,158.24	6,253.40	6,238.23	6,245.82
9360	Veritas Academy	119.50	110.00	114.75	122.00	117.50	119.75	129.00	134.00	131.50	90.00	75.00	82.50
8030	Vigo County School Corp	14,702.39	14,481.93	14,592.16	14,486.02	14,596.02	14,541.02	14,907.00	14,693.48	14,800.24	14,710.00	14,397.00	14,553.50
4335	Vincennes Community Sch Corp	2,542.00	2,541.00	2,541.50	2,595.00	2,539.00	2,567.00	2,642.00	2,606.00	2,624.00	2,675.00	2,673.00	2,674.00
9935	Vision Academy	-	-	-	240.50	229.00	234.75	366.00	347.00	356.50	446.00	418.00	432.00
8060	Wabash City Schools	1,368.00	1,407.50	1,387.75	1,384.50	1,355.50	1,370.00	1,398.50	1,394.00	1,396.25	1,497.00	1,479.00	1,488.00
2285	Wa-Nee Community Schools	2,978.57	2,960.50	2,969.54	2,983.23	2,959.23	2,971.23	3,036.44	2,986.44	3,011.44	3,037.80	3,046.80	3,042.30
8130	Warrick County School Corp	9,606.50	9,567.50	9,587.00	9,687.50	9,660.00	9,673.75	10,130.98	10,114.00	10,122.49	10,228.00	10,130.00	10,179.00
4415	Warsaw Community Schools	6,832.99	6,861.63	6,847.31	6,818.74	6,785.80	6,802.27	7,034.03	7,011.20	7,022.62	6,993.64	6,926.50	6,960.07
1405	Washington Com Schools	2,448.08	2,437.30	2,442.69	2,482.46	2,462.96	2,472.71	2,562.93	2,544.79	2,553.86	2,591.37	2,579.73	2,585.55
4345	Wawasee Community School Corp	2,973.53	2,959.01	2,966.27	3,039.20	3,019.88	3,029.54	3,145.04	3,103.34	3,124.19	3,039.52	3,045.52	3,042.52
1885	Wes-Del Community Schools	832.00	836.00	834.00	831.00	829.00	830.00	862.00	851.00	856.50	830.00	831.00	830.50
6630	West Central School Corp	806.48	799.98	803.23	841.50	825.00	833.25	815.48	822.48	818.98	825.00	804.00	814.50
0940	West Clark Community Schools	4,410.72	4,403.22	4,406.97	4,501.82	4,492.32	4,497.07	4,708.70	4,682.20	4,695.45	4,686.56	4,664.12	4,675.34
7875	West Lafayette Com School Corp	2,051.00	2,043.50	2,047.25	2,061.50	2,076.00	2,068.75	2,175.50	2,187.00	2,181.25	2,262.00	2,261.50	2,261.75
6065	West Noble School Corporation	2,413.07	2,386.39	2,399.73	2,388.67	2,341.28	2,364.98	2,427.84	2,389.40	2,408.62	2,385.00	2,369.00	2,377.00
8220	West Washington School Corp	825.50	801.50	813.50	780.65	788.00	784.33	797.00	787.00	792.00	790.00	796.00	793.00
0615	Western Boone Co Com Sch Dist	1,658.00	1,652.50	1,655.25	1,609.50	1,603.50	1,606.50	1,662.00	1,672.00	1,667.00	1,664.00	1,639.00	1,651.50
3490	Western School Corp	2,541.00	2,527.50	2,534.25	2,514.50	2,516.50	2,515.50	2,652.00	2,629.00	2,640.50	2,649.00	2,631.00	2,640.00
8355	Western Wayne Schools	957.00	969.00	963.00	944.50	929.50	937.00	974.00	982.00	978.00	965.00	976.00	970.50
3030	Westfield-Washington Schools	6,424.18	6,425.68	6,424.93	6,567.06	6,570.06	6,568.56	7,164.10	7,154.07	7,159.09	7,510.05	7,548.05	7,529.05
4525	Westview School Corporation	2,223.50	2,210.00	2,216.75	2,185.50	2,166.50	2,176.00	2,255.00	2,243.00	2,249.00	2,237.00	2,222.00	2,229.50
2980	White River Valley Sch Dist	776.50	779.50	778.00	744.50	739.00	741.75	770.00	790.00	780.00	766.00	767.00	766.50
4760	Whiting School City	1,102.00	1,102.50	1,102.25	1,108.50	1,085.50	1,097.00	1,094.00	1,094.00	1,094.00	1,158.00	1,147.00	1,152.50
4455	Whitko Community School Corp	1,581.00	1,547.00	1,564.00	1,470.50	1,481.80	1,476.15	1,496.00	1,491.00	1,493.50	1,435.00	1,436.00	1,435.50
8665	Whitley Co Cons Schools	3,352.00	3,296.00	3,324.00	3,333.00	3,305.00	3,319.00	3,448.00	3,445.00	3,446.50	3,462.00	3,467.00	3,464.50
9845	Xavier School of Excellence	311.50	293.50	302.50	272.00	265.00	268.50	248.00	229.00	238.50	215.00	194.00	204.50
1910	Yorktown Community Schools	2,314.50	2,297.00	2,305.75	2,377.50	2,381.50	2,379.50	2,483.00	2,460.00	2,471.50	2,548.00	2,525.00	2,536.50
0630	Zionsville Community Schools	5,835.43	5,856.49	5,845.96	5,963.06	5,956.29	5,959.68	6,426.85	6,407.07	6,416.96	6,610.94	6,625.55	6,618.25
	Total	989,696.28	982,965.11	986,330.70	988,647.02	982,388.84	985,517.93	1,024,916.24	1,020,006.00	1,022,461.12	1,027,134.65	1,022,221.38	1,024,678.02

				FY2014 Full Day	•	FY2014 Career	
	G N	FY2014 Basic	FY2014	Kindergarten	Education		FY2014 Honors
Corp	Corp Name	Grant	Complexity Grant	Grant		Education Grant	Grant
9545	21st Century Charter Sch of Gary	\$2,911,364	\$1,469,354	\$138,312	\$62,444	\$17,550	\$3,000
0015	Adams Central Community Schools	\$5,349,454	\$726,995	\$246,024	\$545,220	\$157,450	\$40,000
5265	Alexandria Com School Corp	\$7,156,010	\$1,725,135	\$261,936	\$697,005	\$47,775	\$33,000
5275	Anderson Community School Corp	\$30,400,087	\$13,025,515	\$1,559,376	\$4,973,424	\$536,500	\$89,000
9790	Anderson Preparatory Academy	\$3,979,599	\$1,310,079	\$128,520	\$410,113	\$0	\$12,000
9715	Andrew Academy	\$985,383	\$451,969	\$100,368	\$27,580	\$0	\$0
9615	Andrew J Brown Academy	\$2,844,202	\$1,602,994	\$205,632	\$133,772	\$0	\$0
5470	Argos Community Schools	\$2,690,775	\$622,913	\$101,592	\$288,269	\$103,000	\$15,000
9685	Aspire Charter Academy	\$3,447,371	\$1,744,336	\$210,528	\$193,110	\$0	\$0
2435	Attica Consolidated Sch Corp	\$3,528,246	\$826,638	\$129,744	\$425,039	\$86,050	\$14,000
3315	Avon Community School Corp	\$39,133,485	\$4,727,366	\$1,526,328	\$3,704,188	\$897,725	\$243,000
1315	Barr-Reeve Com Schools Inc	\$3,313,668	\$313,141	\$194,616	\$201,834	\$93,600	\$18,000
0365	Bartholomew Con School Corp	\$48,941,758	\$10,243,492	\$2,084,472	\$4,762,101	\$1,453,750	\$342,000
6895	Batesville Community Sch Corp	\$9,468,179	\$1,228,977	\$390,456	\$805,555	\$258,000	\$76,000
2260	Baugo Community Schools	\$8,581,724	\$1,767,828	\$315,792	\$682,050	\$194,600	\$41,000
9830	Beacon Academy	\$150,949	\$32,194	\$0	\$53,608	\$0	\$0
5380	Beech Grove City Schools	\$12,715,527	\$4,138,905	\$578,952	\$1,611,767	\$990,375	\$28,000
0395	Benton Community School Corp	\$8,368,403	\$1,925,346	\$347,616	\$1,451,821	\$167,825	\$38,000
0515	Blackford County Schools	\$8,094,973	\$2,195,013	\$358,632	\$790,969	\$152,975	\$44,000
2920	Bloomfield School District	\$4,066,206	\$834,534	\$160,344	\$272,421	\$106,600	\$28,000
3405	Blue River Valley Schools	\$2,724,976	\$517,823	\$111,384	\$235,115	\$92,150	\$14,000
5480	Bremen Public Schools	\$6,485,490	\$1,360,661	\$269,280	\$582,935	\$251,550	\$39,000
0670	Brown County School Corporation	\$8,949,117	\$2,324,087	\$331,704	\$1,674,106	\$159,800	\$48,000
3305	Brownsburg Community Sch Corp	\$34,252,651	\$3,963,007	\$1,470,024	\$3,379,794	\$731,225	\$258,000
3695	Brownstown Cnt Com Sch Corp	\$7,274,990	\$1,558,303	\$277,848	\$732,111	\$277,950	\$47,000
9620	Burris Laboratory School	\$2,865,098	\$358,964	\$105,264	\$246,321	\$0	\$24,000
3455	C A Beard Memorial School Corp	\$5,703,661	\$1,295,662	\$232,560	\$756,856	\$161,600	\$30,000
9725	Canaan Community Academy	\$498,430	\$109,813	\$51,408	\$109,967	\$0	\$0
6340	Cannelton City Schools	\$1,115,361	\$379,959	\$34,272	\$157,656	\$1,050	\$5,000
9880	Career Academy at South Bend	\$1,715,660	\$555,188	\$0	\$334,523	\$162,075	\$0
3060	Carmel Clay Schools	\$70,033,838	\$3,529,742	\$2,504,304	\$6,160,084	\$932,200	\$578,000
9755	Carpe Diem - Meridian Campus	\$934,609	\$257,078	\$0	\$86,605	\$0	\$0
0750	Carroll Consolidated Sch Corp	\$5,046,463	\$911,141	\$176,256	\$310,827	\$158,725	\$38,000
2650	Caston School Corporation	\$3,514,389	\$707,472	\$121,176	\$250,238	\$77,750	\$14,000
4205	Center Grove Com Sch Corp	\$33,962,885	\$3,223,092	\$1,340,280	\$3,809,366	\$846,800	\$215,000
8360	Centerville-Abington Com Schs	\$7,616,524	\$1,549,960	\$347,616	\$535,890	\$152,650	\$42,000
6055	Central Noble Com School Corp	\$5,573,201	\$1,243,535	\$219,096	\$663,338	\$158,000	\$30,000

				•	FY2014 Special	FY2014 Career	
a	G N	FY2014 Basic	FY2014	Kindergarten	Education		FY2014 Honors
Corp	Corp Name	Grant	Complexity Grant	Grant		Education Grant	Grant
9645	Challenge Foundation Academy	\$2,016,071	\$978,600	\$172,584	\$154,469	\$0	\$0
9445	Charles A Tindley Accelerated Schl	\$995,205	\$311,516	\$0	\$54,539	\$0	\$14,000
9310	Charter School of the Dunes	\$2,601,516	\$842,859	\$124,848	\$323,104	\$0	\$0
9380	Christel House Academy South	\$2,826,112	\$1,572,602	\$129,744	\$216,516	\$0	\$0
4145	Clark-Pleasant Com School Corp	\$27,237,545	\$6,193,814	\$1,266,840	\$2,837,264	\$789,275	\$118,000
1000	Clarksville Com School Corp	\$5,995,694	\$1,993,487	\$226,440	\$812,564	\$78,300	\$14,000
1125	Clay Community Schools	\$18,755,288	\$4,870,751	\$821,304	\$2,187,360	\$409,125	\$65,000
1150	Clinton Central School Corp	\$4,571,285	\$935,288	\$220,320	\$373,495	\$127,050	\$17,000
1160	Clinton Prairie School Corp	\$4,848,257	\$954,166	\$206,856	\$423,086	\$99,325	\$15,000
6750	Cloverdale Community Schools	\$5,825,004	\$1,518,449	\$238,680	\$668,981	\$183,075	\$24,000
9320	Community Montessori Inc	\$2,282,216	\$357,851	\$105,264	\$359,972	\$0	\$12,000
1170	Community Schools of Frankfort	\$13,742,410	\$5,678,361	\$652,392	\$1,366,369	\$286,125	\$42,000
2270	Concord Community Schools	\$22,720,495	\$6,527,580	\$987,768	\$2,384,664	\$431,400	\$110,000
2440	Covington Community Sch Corp	\$4,045,849	\$784,491	\$178,704	\$352,420	\$90,475	\$16,000
1900	Cowan Community School Corp	\$3,378,776	\$542,971	\$119,952	\$289,114	\$59,125	\$18,000
1300	Crawford Co Com School Corp	\$7,108,865	\$2,036,902	\$337,824	\$871,312	\$185,375	\$23,000
5855	Crawfordsville Com Schools	\$10,120,335	\$3,070,499	\$517,752	\$1,364,676	\$141,450	\$40,000
3710	Crothersville Community Schools	\$2,618,244	\$549,922	\$110,160	\$293,866	\$37,150	\$11,000
4660	Crown Point Community Sch Corp	\$35,125,513	\$3,941,069	\$1,246,032	\$2,967,439	\$569,650	\$222,000
5455	Culver Community Schools Corp	\$4,333,556	\$1,143,957	\$145,656	\$378,187	\$48,750	\$10,000
1940	Daleville Community Schools	\$3,727,230	\$624,857	\$162,792	\$231,260	\$23,925	\$27,000
9920	Damar Charter Academy	\$716,191	\$426,134	\$6,120	\$982,140	\$0	\$0
3325	Danville Community School Corp	\$11,287,714	\$1,603,972	\$468,792	\$1,000,283	\$264,600	\$86,000
1655	Decatur County Com Schools	\$9,399,576	\$2,177,888	\$383,112	\$1,011,614	\$268,025	\$56,000
1835	DeKalb Co Ctl United Sch Dist	\$16,425,556	\$3,283,458	\$651,168	\$1,698,898	\$379,275	\$81,000
1805	DeKalb Co Eastern Com Sch Dist	\$6,610,412	\$1,447,463	\$225,216	\$716,181	\$155,725	\$26,000
1875	Delaware Community School Corp	\$11,404,224	\$2,335,582	\$472,464	\$1,178,097	\$176,325	\$55,000
0755	Delphi Community School Corp	\$6,512,629	\$1,682,209	\$309,672	\$448,900	\$366,400	\$60,000
9870	Discovery Charter School	\$2,094,887	\$216,402	\$161,568	\$101,884	\$0	\$0
9795	Dr Robert H Faulkner Academy	\$850,338	\$313,258	\$74,664	\$19,320	\$0	\$0
6470	Duneland School Corporation	\$26,142,676	\$3,615,517	\$941,256	\$3,161,996	\$438,825	\$150,000
0255	East Allen County Schools	\$39,568,934	\$9,623,158	\$1,492,056	\$3,479,778	\$652,975	\$267,000
9595	East Chicago Lighthouse Charter	\$1,912,895	\$1,056,648	\$101,592	\$68,973	\$0	\$0
9555	East Chicago Urban Enterprise Acad	\$1,952,370	\$1,029,281	\$108,936	\$88,027	\$0	\$0
2725	East Gibson School Corporation	\$4,344,458	\$794,691	\$160,344	\$579,475	\$81,625	\$7,000
6060	East Noble School Corp	\$16,432,409	\$3,983,231	\$675,648	\$2,177,370	\$533,350	\$89,000
6510	East Porter County School Corp	\$10,831,957	\$1,053,940	\$444,312	\$1,189,600	\$328,025	\$71,000

						TWO STATES	
		EW0014 D '		•	FY2014 Special	FY2014 Career	EW0014 II
Com	Corp Name	FY2014 Basic Grant	FY2014 Complexity Grant	Kindergarten Grant	Education	Education Grant	FY2014 Honors
Corp 8215	East Washington School Corp	\$7,151,137	\$1,690,115	\$275,400	\$785,280	\$168,600	Grant \$31,000
2815	East Washington School Corp Eastbrook Community Sch Corp	\$6,923,178	\$1,890,113	\$258,264	\$644,218	\$106,900	\$35,000 \$35,000
2940	Eastern Greene Schools	\$5,949,527	\$1,336,154	\$205,632	\$559,296	\$93,550	\$32,000
	Eastern Hancock Co Com Sch Corp	\$5,135,556		' '		\$176,175	\$30,000
$3145 \\ 3480$	Eastern Howard School Corp		\$741,570 \$991,892	\$173,808 \$222,768	\$700,676		
6620	Eastern Pulaski Com Sch Corp	\$6,362,332		\$263,160	\$611,182	\$126,025 \$163,925	\$39,000 \$28,000
	•	\$6,010,425	\$1,116,117		\$545,491	' '	' '
4215	Edinburgh Community Sch Corp	\$4,304,605	\$1,266,014	\$182,376	\$586,601	\$69,575	\$28,000
2305	Elkhart Community Schools	\$55,462,017	\$18,956,867	\$2,701,368	\$5,437,653	\$999,350	\$148,000
5280	Elwood Community School Corp	\$6,806,320	\$2,204,107	\$303,552	\$754,195	\$225,275	\$24,000
5910	Eminence Community School Corp	\$1,875,068	\$388,419	\$33,048	\$241,428	\$72,475	\$8,000
9365	Enlace Academy	\$378,858	\$225,793	\$146,880	\$27,226	\$0	\$0
7995	Evansville Vanderburgh Sch Corp	\$97,641,495	\$28,071,983	\$4,515,336	\$11,095,003	\$1,827,175	\$366,000
2155	Fairfield Community Schools	\$9,080,294	\$1,137,770	\$462,672	\$865,864	\$166,900	\$57,000
9370	Fall Creek Academy	\$2,057,192	\$1,169,308	\$105,264	\$206,165	\$0	\$0
2395	Fayette County School Corp	\$15,859,982	\$5,043,467	\$669,528	\$1,709,872	\$722,100	\$90,000
9390	Flanner House Elementary School	\$835,967	\$357,366	\$108,936	\$56,449	\$0	\$0
0370	Flat Rock-Hawcreek School Corp	\$4,124,482	\$917,254	\$179,928	\$384,381	\$121,400	\$11,000
0235	Fort Wayne Community Schools	\$130,305,779	\$48,864,810	\$6,621,840	\$15,100,213	\$1,864,650	\$511,000
4225	Franklin Community School Corp	\$22,219,504	\$4,934,928	\$955,944	\$2,578,154	\$498,725	\$128,000
2475	Franklin County Com Sch Corp	\$11,910,241	\$2,816,776	\$456,552	\$1,131,301	\$239,750	\$66,000
5310	Franklin Township Com Sch Corp	\$37,667,521	\$7,104,066	\$1,570,392	\$5,083,774	\$642,600	\$168,000
5245	Frankton-Lapel Community Schs	\$12,674,407	\$2,182,527	\$553,248	\$1,207,900	\$178,600	\$67,000
7605	Fremont Community Schools	\$4,494,922	\$985,374	\$179,928	\$403,423	\$149,275	\$35,000
8525	Frontier School Corporation	\$3,205,154	\$454,488	\$144,432	\$420,071	\$100,875	\$15,000
1820	Garrett-Keyser-Butler Com	\$7,819,844	\$1,967,472	\$293,760	\$690,734	\$512,875	\$32,000
4690	Gary Community School Corp	\$41,675,151	\$17,430,723	\$1,895,976	\$5,016,044	\$1,373,975	\$23,000
9535	Gary Lighthouse Charter School	\$7,651,320	\$3,491,175	\$102,816	\$358,990	\$0	\$0
9885	Gary Middle College	\$1,025,360	\$240,397	\$0	\$18,120	\$0	\$0
9665	Geist Montessori Academy	\$1,404,305	\$82,130	\$118,728	\$232,198	\$0	\$0
2315	Goshen Community Schools	\$28,227,625	\$9,885,291	\$1,347,624	\$3,149,951	\$329,100	\$112,000
1010	Greater Clark County Schools	\$45,404,300	\$13,194,476	\$2,084,472	\$6,016,893	\$1,109,875	\$158,000
2120	Greater Jasper Con Schs	\$14,098,792	\$2,028,819	\$542,232	\$1,482,088	\$422,675	\$98,000
6755	Greencastle Community Sch Corp	\$8,581,747	\$1,972,938	\$449,208	\$1,136,609	\$204,925	\$49,000
3125	Greenfield-Central Com Schools	\$20,055,032	\$3,535,681	\$880,056	\$2,989,914	\$425,075	\$133,000
1730	Greensburg Community Schools	\$10,073,092	\$2,506,192	\$347,616	\$1,044,867	\$229,250	\$53,000
4245	Greenwood Community Sch Corp	\$16,321,610	\$3,814,377	\$645,048	\$2,126,720	\$364,225	\$83,000
4700	Griffith Public Schools	\$10,412,751	\$2,655,263	\$402,696	\$888,179	\$275,550	\$52,000

				EV2014 E 11 D	EWOO14 C . 1	EW0014 C	
		FY2014 Basic	FY2014	FY2014 Full Day Kindergarten	Education	FY2014 Career	FY2014 Honors
Corp	Corp Name	Grant	Complexity Grant	Grant		Education Grant	Grant
7610	Hamilton Community Schools	\$2,033,485	\$368,768	\$69,768	\$253,991	\$61,100	\$6,000
3025	Hamilton Heights School Corp	\$9,878,041	\$1,505,423	\$373,320	\$1,124,072	\$152,425	\$69,000
3005	Hamilton Southeastern Schools	\$88,310,774	\$6,420,265	\$3,647,520	\$8,379,273	\$937,675	\$622,000
9705	Hammond Academy of Science & Tech	\$2,753,542	\$370,999	\$0	\$101,573	\$30,000	\$0
4580	Hanover Community School Corp	\$9,432,701	\$1,310,194	\$370,872	\$687,284	\$326,825	\$50,000
9650	Herron Charter	\$3,557,168	\$578,114	\$0	\$497,128	\$0	\$51,000
9865	Hoosier Acad Virtual Charter	\$16,403,167	\$2,500,584	\$509,184	\$2,243,989	\$0	\$3,000
9805	Hoosier Academy - Indianapolis	\$2,031,770	\$219,292	\$56,304	\$287,133	\$0	\$2,000
9655	Hope Academy	\$164,484	\$6,678	\$0	\$49,788	\$0	\$0
3625	Huntington Co Com Sch Corp	\$24,055,785	\$5,484,709	\$1,059,984	\$2,557,901	\$648,875	\$102,000
9850	Imagine Life Sciences Acad - West	\$2,385,018	\$1,439,117	\$186,048	\$211,988	\$0	\$0 \$0
9625	IN Acad for Sci Math Humanities	\$1,484,477	\$145,778	\$0	\$13,413	\$0	\$135,000
9375	IN Math & Science Academy - South	\$926,510	\$432,911	\$78,336	\$89,982	\$0	\$0
9905	Indiana Connections Academy	\$12,332,188	\$3,396,847	\$176,256	\$1,678,895	\$0	\$6,000
9765	Indiana Cyber Charter Sch Inc	\$866,625	\$156,473	\$18,360	\$257,559	\$0	\$0
9785	Indiana Math and Science Academy	\$2,469,545	\$1,266,878	\$168,912	\$167,126	\$0	\$0
9895	Indiana Math Science Academy North	\$2,488,963	\$731,506	\$150,552	\$279,228	\$0	\$0
9890	Indiana Virtual School	\$450,275	\$0	\$0	\$26,470	\$0	\$0
9670	Indianapolis Metropolitan High Sch	\$1,354,252	\$614,559	\$0	\$333,459	\$171,400	\$14,000
5385	Indianapolis Public Schools	\$151,675,852	\$70,831,576	\$8,352,576	\$22,260,339	\$901,075	\$183,000
9575	Indpls Lighthouse Charter School	\$3,545,484	\$1,812,529	\$107,712	\$249,603	\$18,750	\$3,000
9735	Inspire Academy - A Sch of Inquiry	\$483,172	\$230,280	\$67,320	\$61,247	\$0	\$0
9860	International School of Columbus	\$266,030	\$47,536	\$0	\$18,165	\$0	\$0
9330	Irvington Community School	\$4,872,899	\$1,244,027	\$173,808	\$424,991	\$1,050	\$25,000
6900	Jac-Cen-Del Community Sch Corp	\$3,916,111	\$809,476	\$148,104	\$419,060	\$122,400	\$14,000
3945	Jay School Corp	\$15,282,163	\$4,127,723	\$664,632	\$2,932,801	\$1,099,675	\$62,000
4015	Jennings County Schools	\$20,132,019	\$5,904,731	\$872,712	\$2,661,102	\$566,025	\$86,000
7150	John Glenn School Corporation	\$8,152,239	\$1,738,056	\$314,568	\$636,029	\$147,425	\$45,000
9495	Joshua Academy	\$1,038,306	\$562,762	\$145,656	\$41,704	\$0	\$0
3785	Kankakee Valley School Corp	\$15,452,359	\$2,835,503	\$0	\$1,747,995	\$426,500	\$86,000
9400	KIPP Indpls College Preparatory	\$1,302,165	\$775,571	\$0	\$171,745	\$0	\$0
7525	Knox Community School Corp	\$8,374,977	\$2,673,284	\$352,512	\$626,571	\$231,025	\$32,000
3500	Kokomo School Corporation	\$27,444,863	\$9,841,707	\$1,272,960	\$3,927,443	\$972,700	\$114,000
7855	Lafayette School Corporation	\$30,630,462	\$11,149,515	\$1,674,432	\$5,130,239	\$573,100	\$89,000
4615	Lake Central School Corp	\$42,449,437	\$4,236,489	\$1,389,240	\$4,142,354	\$757,425	\$277,000
4650	Lake Ridge Schools	\$8,874,018	\$4,440,040	\$383,112	\$1,004,046	\$741,425	\$22,000
4680	Lake Station Community Schools	\$6,592,583	\$3,007,505	\$296,208	\$747,878	\$95,325	\$9,000

						TWO STATES	
		EW9014 D '		•	FY2014 Special	FY2014 Career	EX/2014 II
Com	Corp Name	FY2014 Basic	FY2014 Complexity Grant	Kindergarten Grant	Education	Education Grant	FY2014 Honors
Corp	Lakeland School Corporation	Grant	• •		\$964,619		Grant
4535	•	\$9,464,684	\$2,605,636	\$478,584	' '	\$426,725	\$61,000
$3160 \\ 4945$	Lanesville Community School Corp LaPorte Community School Corp	\$3,030,389 \$27,618,463	\$286,067 \$6,995,770	\$121,176 \$1,367,208	\$228,802	\$143,275 \$325,150	\$31,000 \$118,000
	· · · · · · · · · · · · · · · · · · ·				\$2,844,683		
1620	Lawrenceburg Com School Corp	\$8,972,567	\$1,850,694	\$381,888	\$941,290	\$141,600	\$40,000
0665	Lebanon Community School Corp	\$15,547,165	\$3,387,743	\$799,272	\$2,493,922	\$449,500	\$76,000
1895	Liberty-Perry Com School Corp	\$4,975,920	\$1,144,033	\$193,392	\$508,864	\$98,550	\$20,000
2950	Linton-Stockton School Corp	\$5,977,395	\$1,506,306	\$268,056	\$452,170	\$87,875	\$14,000
0875	Logansport Community Sch Corp	\$18,037,270	\$5,461,673	\$851,904	\$1,669,046	\$724,925	\$77,000
5525	Loogootee Community Sch Corp	\$4,501,070	\$772,734	\$151,776	\$478,824	\$67,250	\$22,000
8445	M S D Bluffton-Harrison	\$6,604,670	\$1,497,849	\$308,448	\$700,646	\$161,775	\$45,000
6460	M S D Boone Township	\$5,283,931	\$806,875	\$242,352	\$574,104	\$102,325	\$33,000
5300	M S D Decatur Township	\$27,071,325	\$8,614,120	\$1,130,976	\$3,229,239	\$406,025	\$73,000
5330	M S D Lawrence Township	\$63,991,678	\$18,858,288	\$2,554,488	\$7,757,055	\$1,323,900	\$334,000
5925	M S D Martinsville Schools	\$22,066,854	\$5,552,018	\$971,856	\$2,568,245	\$617,475	\$65,000
6590	M S D Mount Vernon	\$10,491,655	\$1,755,249	\$401,472	\$1,328,672	\$234,850	\$53,000
6600	M S D North Posey Co Schools	\$6,625,037	\$899,088	\$270,504	\$746,477	\$210,775	\$58,000
4860	M S D of New Durham Township	\$4,055,589	\$768,071	\$153,000	\$334,840	\$85,750	\$18,000
5350	M S D Pike Township	\$48,092,152	\$15,721,366	\$2,236,248	\$5,035,370	\$758,525	\$130,000
2960	M S D Shakamak Schools	\$3,938,301	\$999,647	\$161,568	\$319,909	\$81,175	\$22,000
0125	M S D Southwest Allen County Schls	\$30,678,550	\$2,307,035	\$1,111,392	\$2,366,102	\$578,425	\$219,000
7615	M S D Steuben County	\$13,059,344	\$3,177,345	\$600,984	\$1,509,729	\$255,650	\$81,000
8050	M S D Wabash County Schools	\$9,527,508	\$1,861,669	\$367,200	\$1,137,248	\$289,975	\$43,000
8115	M S D Warren County	\$5,083,265	\$1,016,591	\$238,680	\$599,673	\$153,750	\$24,000
5360	M S D Warren Township	\$51,886,707	\$18,440,506	\$2,224,008	\$6,882,443	\$1,693,525	\$151,000
5370	M S D Washington Township	\$48,174,120	\$13,734,422	\$2,088,144	\$6,338,380	\$670,950	\$248,000
5375	M S D Wayne Township	\$67,875,876	\$27,761,218	\$3,137,112	\$8,193,268	\$1,931,625	\$314,000
5615	Maconaquah School Corp	\$10,910,584	\$2,690,931	\$422,280	\$949,217	\$216,525	\$35,000
3995	Madison Consolidated Schools	\$13,143,871	\$3,404,259	\$554,472	\$1,685,120	\$422,050	\$70,000
2825	Madison-Grant United Sch Corp	\$5,889,402	\$1,366,015	\$237,456	\$545,528	\$118,850	\$39,000
8045	Manchester Community Schools	\$7,313,414	\$1,718,636	\$345,168	\$692,584	\$242,025	\$20,000
2865	Marion Community Schools	\$18,141,539	\$6,802,784	\$784,584	\$1,953,580	\$538,500	\$75,000
3640	Medora Community School Corp	\$1,215,884	\$420,653	\$30,600	\$146,518	\$12,750	\$6,000
4600	Merrillville Community School	\$29,728,016	\$8,775,718	\$1,134,648	\$2,876,501	\$408,950	\$121,000
4925	Michigan City Area Schools	\$25,809,139	\$10,344,330	\$1,269,288	\$3,361,949	\$522,225	\$77,000
2275	Middlebury Community Schools	\$19,217,877	\$3,149,813	\$859,248	\$1,567,245	\$319,775	\$119,000
6910	Milan Community Schools	\$5,194,954	\$1,118,990	\$182,376	\$569,382	\$162,550	\$31,000
3335	Mill Creek Community Sch Corp	\$6,822,976	\$1,060,835	\$280,296	\$706,750	\$189,200	\$49,000

				FY2014 Full Day	•	FY2014 Career	
a		FY2014 Basic	FY2014	Kindergarten	Education		FY2014 Honors
Corp	Corp Name	Grant	Complexity Grant	Grant		Education Grant	Grant
2855	Mississinewa Community School Corp	\$10,813,681	\$3,310,066	\$407,592	\$1,014,878	\$183,000	\$50,000
5085	Mitchell Community Schools	\$7,329,819	\$1,847,117	\$312,120	\$885,888	\$95,750	\$30,000
6820	Monroe Central School Corp	\$4,340,001	\$1,144,026	\$172,584	\$438,303	\$92,950	\$22,000
5740	Monroe County Com Sch Corp	\$46,828,824	\$8,677,425	\$1,962,072	\$5,522,212	\$914,975	\$393,000
5900	Monroe-Gregg School District	\$6,567,938	\$1,157,920	\$253,368	\$750,700	\$109,775	\$33,000
9590	Monument Lighthouse Charter School	\$3,060,496	\$1,547,758	\$96,696	\$156,690	\$0	\$0
5930	Mooresville Con School Corp	\$19,835,172	\$3,836,102	\$870,264	\$1,800,076	\$415,300	\$102,000
3135	Mt Vernon Community Sch Corp	\$15,629,407	\$1,986,498	\$588,744	\$1,712,763	\$298,150	\$85,000
1970	Muncie Community Schools	\$28,224,997	\$11,312,609	\$1,436,976	\$4,324,026	\$418,825	\$100,000
9730	Neighbors' New Vistas High School	\$935,624	\$0	\$0	\$84,075	\$0	\$0
8305	Nettle Creek School Corp	\$4,985,922	\$1,009,155	\$184,824	\$617,485	\$172,875	\$33,000
2400	New Albany-Floyd Co Con Sch	\$49,571,274	\$10,940,399	\$2,037,960	\$5,844,071	\$1,142,850	\$272,000
3445	New Castle Community Sch Corp	\$15,198,779	\$4,521,645	\$526,320	\$2,032,279	\$390,225	\$53,000
9340	New Community School	\$918,429	\$206,793	\$94,248	\$124,803	\$0	\$0
4805	New Prairie United School Corp	\$12,906,283	\$2,369,598	\$452,880	\$1,304,838	\$342,725	\$38,000
9930	Nexus Academy of Indianapolis	\$363,456	\$106,118	\$0	\$46,678	\$0	\$0
4255	Nineveh-Hensley-Jackson United	\$8,011,742	\$1,256,243	\$283,968	\$749,605	\$376,825	\$32,000
3070	Noblesville Schools	\$42,601,356	\$5,218,643	\$1,951,056	\$5,099,072	\$249,875	\$267,000
0025	North Adams Community Schools	\$7,729,606	\$1,911,526	\$313,344	\$846,373	\$293,600	\$68,000
6375	North Central Parke Comm Schl Corp	\$5,752,288	\$1,513,434	\$269,280	\$732,616	\$205,500	\$34,000
1375	North Daviess Com Schools	\$5,401,401	\$1,039,316	\$303,552	\$563,219	\$148,475	\$19,000
2735	North Gibson School Corp	\$9,015,779	\$2,214,283	\$468,792	\$1,608,834	\$132,050	\$50,000
3180	North Harrison Com School Corp	\$9,600,017	\$2,135,998	\$394,128	\$1,087,243	\$305,225	\$27,000
7515	North Judson-San Pierre Sch Corp	\$5,911,583	\$1,363,407	\$189,720	\$564,861	\$100,225	\$28,000
4315	North Knox School Corp	\$6,528,176	\$1,499,786	\$258,264	\$389,209	\$107,975	\$32,000
5075	North Lawrence Com Schools	\$22,298,296	\$5,521,037	\$991,440	\$3,003,810	\$547,925	\$102,000
5620	North Miami Community Schools	\$4,714,192	\$781,011	\$161,568	\$445,887	\$124,700	\$26,000
5835	North Montgomery Com Sch Corp	\$8,463,159	\$1,579,234	\$321,912	\$1,072,237	\$275,900	\$71,000
5945	North Newton School Corp	\$6,487,594	\$1,507,510	\$277,848	\$624,689	\$174,250	\$25,000
6715	North Putnam Community Schools	\$6,806,668	\$1,483,181	\$250,920	\$1,012,684	\$242,850	\$38,000
7385	North Spencer County Sch Corp	\$8,732,151	\$1,184,030	\$369,648	\$911,009	\$221,650	\$63,000
8010	North Vermillion Com Sch Corp	\$3,468,962	\$751,167	\$132,192	\$316,450	\$81,750	\$33,000
3295	North West Hendricks Schools	\$8,453,793	\$912,174	\$253,368	\$790,000	\$245,875	\$48,000
8515	North White School Corp	\$3,864,378	\$1,345,429	\$141,984	\$398,995	\$89,025	\$11,000
2040	Northeast Dubois Co Sch Corp	\$4,242,265	\$544,142	\$144,432	\$742,971	\$149,200	\$38,000
7645	Northeast School Corp	\$5,999,115	\$1,453,899	\$220,320	\$536,355	\$74,100	\$31,000
8375	Northeastern Wayne Schools	\$5,443,964	\$1,017,481	\$237,456	\$546,317	\$89,575	\$22,000
0010	rormeasiern wayne benous	ψυ,440,004	ψ1,011,401	ΨΔ01,400	φυτυ,σ17	φου,υτυ	ΨΔΔ,000

				DV204 / E. II D	TWOOL G	TWO ALL C	
		EWOO1 / D		FY2014 Full Day	-	FY2014 Career	EWOO1 4 II
Corp	Corp Name	FY2014 Basic Grant	FY2014 Complexity Grant	Kindergarten Grant	Education	Education Grant	FY2014 Honors Grant
8435	Northern Wells Com Schools	\$10,400,415	\$1,614,147	\$434,520	\$1,208,672	\$249,200	\$65,000
0225	Northwest Allen County Schools	\$30,109,641	\$2,577,409	\$1,122,408	\$2,611,545	\$582,525	\$178,000
7350	Northwest Allen County Schools Northwestern Con School Corp	\$6,183,000	\$1,093,777	\$233,784	\$630,012	\$183,775	\$48,000
3470	Northwestern School Corp	\$7,882,767	\$1,046,305	\$283,968	\$631,303	\$106,875	\$50,000
5625	Oak Hill United School Corp	\$7,227,388	\$1,319,699	\$297,432	\$674,049	\$138,475	\$33,000
9640	Options Charter Sch - Noblesville	\$760,739	\$174,665	\$0	\$294,377	\$130,473 \$0	\$1,000
9325	Options Charter School - Carmel	\$751,601	\$140,926	\$0 \$0	\$247,166	\$0 \$0	\$1,000
	Oregon-Davis School Corp	\$2,827,531		'		'	\$16,000
7495	Orleans Community Schools	\$3,839,526	\$723,833	\$130,968 \$160,344	\$252,372 \$417,062	\$149,125 \$108,750	\$12,000
$6145 \\ 9720$	· · · · · · · · · · · · · · · · · · ·		\$951,708				\$12,000 \$0
	Padua Academy Paoli Community School Corp	\$1,026,436	\$645,436	\$68,544	\$43,791	\$0	T -
6155	Paramount School Of Excellence Inc	\$7,440,311	\$1,952,625	\$266,832	\$837,569	\$203,150	\$33,000
9680		\$2,197,690	\$1,230,706	\$187,272	\$168,370	\$0	\$0
7175	Penn-Harris-Madison Sch Corp	\$46,416,242	\$6,563,291	\$1,772,352	\$4,839,083	\$1,256,800	\$351,000
6325	Perry Central Com Schools Corp	\$5,402,515	\$949,456	\$194,616	\$538,688	\$182,725	\$38,000
5340	Perry Township Schools	\$63,341,829	\$19,306,573	\$3,113,856	\$7,524,769	\$738,975	\$252,000
5635	Peru Community Schools	\$9,304,174	\$2,825,687	\$403,920	\$1,054,978	\$302,000	\$42,000
9925	Phalen Ldrshp Acad - IN Inc	\$542,310	\$258,558	\$166,464	\$38,241	\$0	\$0
6445	Pike County School Corp	\$8,373,835	\$1,731,710	\$353,736	\$1,208,432	\$291,975	\$59,000
0775	Pioneer Regional School Corp	\$4,162,359	\$824,984	\$164,016	\$249,021	\$82,325	\$21,000
3330	Plainfield Community Sch Corp	\$22,490,903	\$3,301,669	\$952,272	\$2,430,258	\$420,425	\$141,000
5485	Plymouth Community School Corp	\$16,195,483	\$4,513,680	\$751,536	\$1,514,540	\$387,025	\$62,000
6550	Portage Township Schools	\$35,053,368	\$9,786,863	\$1,436,976	\$4,175,961	\$705,600	\$160,000
6520	Porter Township School Corp	\$6,508,541	\$734,815	\$210,528	\$738,015	\$97,875	\$41,000
4515	Prairie Heights Com Sch Corp	\$6,610,894	\$1,375,881	\$211,752	\$792,392	\$207,250	\$40,000
6825	Randolph Central School Corp	\$6,771,006	\$1,850,192	\$304,776	\$750,810	\$95,875	\$31,000
6835	Randolph Eastern School Corp	\$4,167,951	\$1,232,438	\$183,600	\$323,395	\$104,700	\$11,000
6805	Randolph Southern School Corp	\$2,357,159	\$551,440	\$73,440	\$212,262	\$46,825	\$8,000
9690	Renaissance Academy Charter School	\$982,434	\$141,329	\$82,008	\$70,484	\$0	\$0
3815	Rensselaer Central School Corp	\$7,142,877	\$1,625,712	\$260,712	\$984,091	\$205,450	\$42,000
5705	Richland-Bean Blossom C S C	\$11,829,141	\$2,137,530	\$560,592	\$1,753,825	\$114,225	\$67,000
8385	Richmond Community Schools	\$21,932,982	\$8,988,155	\$1,127,304	\$3,471,404	\$561,375	\$89,000
6080	Rising Sun-Ohio Co Com	\$3,843,454	\$687,874	\$150,552	\$310,347	\$70,225	\$9,000
4590	River Forest Community Sch Corp	\$6,706,097	\$2,750,642	\$309,672	\$673,580	\$43,200	\$12,000
2645	Rochester Community Sch Corp	\$8,041,211	\$2,075,439	\$397,800	\$879,210	\$253,575	\$64,000
9875	Rock Creek Community Academy	\$2,112,149	\$219,220	\$86,904	\$264,836	\$24,600	\$7,000
1180	Rossville Con School District	\$4,347,700	\$551,727	\$195,840	\$286,669	\$76,875	\$18,000
9465	Rural Community Schools Inc	\$580,263	\$182,666	\$48,960	\$162,243	\$0	\$0

				FY2014 Full Day	-	FY2014 Career	
G	G N	FY2014 Basic	FY2014	Kindergarten	Education		FY2014 Honors
Corp	Corp Name	Grant	Complexity Grant	Grant		Education Grant	Grant
6995	Rush County Schools	\$10,842,557	\$2,591,369	\$419,832	\$1,083,849	\$352,675	\$39,000
8205	Salem Community Schools	\$8,509,763	\$2,187,860	\$379,440	\$1,138,585	\$192,875	\$39,000
4670	School City of East Chicago	\$21,152,578	\$12,271,712	\$997,560	\$2,985,273	\$331,850	\$36,000
4710	School City of Hammond	\$56,603,674	\$27,509,335	\$2,619,360	\$6,009,929	\$1,082,150	\$115,000
4730	School City of Hobart	\$17,774,552	\$3,889,083	\$694,008	\$1,622,061	\$513,775	\$66,000
7200	School City of Mishawaka	\$22,045,425	\$7,111,857	\$974,304	\$3,198,687	\$610,025	\$80,000
4720	School Town of Highland	\$14,258,707	\$2,513,795	\$556,920	\$1,134,875	\$340,150	\$91,000
4740	School Town of Munster	\$18,039,554	\$1,656,015	\$591,192	\$1,663,700	\$290,150	\$199,000
5400	School Town of Speedway	\$7,768,836	\$2,091,314	\$373,320	\$1,089,137	\$97,100	\$34,000
7230	Scott County School District 1	\$5,810,928	\$1,961,149	\$261,936	\$751,259	\$85,025	\$19,000
7255	Scott County School District 2	\$11,708,063	\$2,957,458	\$511,632	\$1,381,672	\$264,425	\$57,000
9485	SE Neighborhood Sch of Excellence	\$1,739,647	\$1,054,575	\$184,824	\$141,013	\$0	\$0
3675	Seymour Community Schools	\$18,496,454	\$5,066,183	\$990,216	\$2,096,481	\$352,700	\$84,000
7285	Shelby Eastern Schools	\$6,072,929	\$982,517	\$230,112	\$550,754	\$115,750	\$40,000
7365	Shelbyville Central Schools	\$17,114,332	\$4,720,132	\$742,968	\$2,195,332	\$456,600	\$73,000
3435	Shenandoah School Corporation	\$6,157,870	\$1,210,643	\$238,680	\$578,070	\$200,225	\$33,000
3055	Sheridan Community Schools	\$4,649,323	\$919,435	\$177,480	\$580,254	\$87,425	\$33,000
5520	Shoals Community School Corp	\$2,876,011	\$758,405	\$108,936	\$357,631	\$24,700	\$12,000
9315	Signature School Inc	\$1,601,789	\$428,887	\$0	\$8,350	\$0	\$58,000
9760	Smith Academy for Excellence	\$390,650	\$188,137	\$0	\$21,451	\$0	\$0
8625	Smith-Green Community Schools	\$5,430,948	\$740,498	\$228,888	\$527,292	\$205,700	\$26,000
0035	South Adams Schools	\$5,867,756	\$1,307,833	\$228,888	\$538,242	\$192,800	\$38,000
7205	South Bend Community Sch Corp	\$82,033,334	\$32,583,698	\$4,148,136	\$12,898,363	\$1,680,775	\$258,000
4940	South Central Com School Corp	\$4,162,360	\$560,666	\$173,808	\$363,103	\$120,500	\$23,000
1600	South Dearborn Com School Corp	\$12,048,453	\$2,696,438	\$499,392	\$1,346,034	\$336,450	\$57,000
2765	South Gibson School Corp	\$8,772,138	\$1,149,152	\$348,840	\$1,030,901	\$169,975	\$51,000
3190	South Harrison Com Schools	\$13,430,050	\$3,221,860	\$571,608	\$1,478,573	\$359,625	\$63,000
3415	South Henry School Corp	\$3,531,837	\$830,334	\$176,256	\$362,734	\$158,300	\$23,000
4325	South Knox School Corp	\$5,278,338	\$658,735	\$246,024	\$331,483	\$89,175	\$36,000
5255	South Madison Com Sch Corp	\$19,874,008	\$2,949,304	\$789,480	\$2,525,028	\$362,900	\$90,000
5845	South Montgomery Com Sch Corp	\$7,623,377	\$1,501,800	\$260,712	\$930,380	\$194,025	\$34,000
5995	South Newton School Corp	\$4,075,866	\$1,112,299	\$183,600	\$496,681	\$119,250	\$10,000
6705	South Putnam Community Schools	\$5,083,200	\$1,119,563	\$223,992	\$478,601	\$161,425	\$39,000
6865	South Ripley Com Sch Corp	\$5,263,722	\$1,308,173	\$243,576	\$470,583	\$241,875	\$27,000
7445	South Spencer County Sch Corp	\$5,720,845	\$1,295,773	\$227,664	\$682,270	\$265,775	\$39,000
8020	South Vermillion Com Sch Corp	\$7,866,676	\$1,971,387	\$297,432	\$955,662	\$258,025	\$38,000
2100	Southeast Dubois Co Sch Corp	\$5,819,121	\$669,335	\$244,800	\$536,963	\$185,675	\$58,000
2100	Councies Dabois Co Sen Corp	ψο,010,121	Ψ000,000	Ψ=11,000	ψοσο,σοσ	Ψ100,010	ψ50,000

				FY2014 Full Day	-	FY2014 Career	
-		FY2014 Basic	FY2014	Kindergarten	Education		FY2014 Honors
Corp	Corp Name	Grant	Complexity Grant	Grant		Education Grant	Grant
2455	Southeast Fountain School Corp	\$5,055,599	\$1,181,996	\$230,112	\$447,197	\$176,750	\$27,000
0815	Southeastern School Corp	\$6,455,753	\$1,085,843	\$238,680	\$439,098	\$88,525	\$32,000
3115	Southern Hancock Co Com Sch Corp	\$14,222,155	\$1,279,994	\$534,888	\$1,507,533	\$271,800	\$113,000
8425	Southern Wells Com Schools	\$3,808,022	\$595,105	\$161,568	\$236,364	\$103,175	\$16,000
2110	Southwest Dubois Co Sch Corp	\$7,665,640	\$1,718,637	\$361,080	\$840,597	\$138,375	\$50,000
6260	Southwest Parke Com Sch Corp	\$4,689,717	\$1,321,001	\$182,376	\$537,780	\$241,075	\$19,000
7715	Southwest School Corp	\$8,196,297	\$1,825,540	\$339,048	\$741,130	\$290,650	\$37,000
7360	Southwestern Con Sch Shelby Co	\$2,841,067	\$535,621	\$104,040	\$255,988	\$47,700	\$14,000
4000	Southwestern-Jefferson Co Con	\$6,379,228	\$1,538,362	\$320,688	\$813,813	\$150,175	\$34,000
6195	Spencer-Owen Community Schools	\$11,617,867	\$2,988,094	\$441,864	\$1,652,774	\$500,800	\$53,000
6160	Springs Valley Com School Corp	\$4,116,920	\$1,046,254	\$159,120	\$328,951	\$153,100	\$17,000
1560	Sunman-Dearborn Com Sch Corp	\$17,642,051	\$2,154,075	\$645,048	\$1,509,025	\$426,875	\$126,000
7775	Switzerland County School Corp	\$6,845,410	\$1,830,496	\$319,464	\$857,184	\$181,650	\$28,000
3460	Taylor Community School Corp	\$5,619,639	\$1,401,234	\$225,216	\$812,674	\$85,775	\$29,000
6350	Tell City-Troy Twp School Corp	\$6,797,092	\$1,521,731	\$309,672	\$767,444	\$181,050	\$24,000
9835	The Bloomington Project School	\$1,165,095	\$216,592	\$56,304	\$215,142	\$0	\$0
9460	Thea Bowman Leadership Academy	\$7,071,330	\$2,618,849	\$276,624	\$282,334	\$67,950	\$17,000
9740	Thurgood Marshall Leadership Acad	\$491,167	\$317,196	\$88,128	\$44,457	\$0	\$0
9350	Timothy L Johnson Academy	\$1,280,463	\$837,678	\$113,832	\$66,931	\$0	\$0
9940	Tindley Collegiate Academy	\$1,399,688	\$505,763	\$0	\$114,986	\$0	\$0
9745	Tindley Preparatory Academy	\$1,377,041	\$406,645	\$0	\$125,156	\$0	\$0
9945	Tindley Renaissance Academy	\$1,195,410	\$452,795	\$197,064	\$63,290	\$0	\$0
7865	Tippecanoe School Corp	\$54,800,997	\$10,083,432	\$2,531,232	\$6,611,363	\$919,850	\$206,000
4445	Tippecanoe Valley School Corp	\$8,667,667	\$2,450,357	\$364,752	\$1,024,919	\$243,250	\$25,000
7945	Tipton Community School Corp	\$7,638,226	\$1,356,542	\$326,808	\$685,171	\$150,125	\$53,000
7935	Tri-Central Community Schools	\$3,850,957	\$719,393	\$144,432	\$391,281	\$50,450	\$13,000
8535	Tri-County School Corp	\$3,700,402	\$669,397	\$138,312	\$353,612	\$139,675	\$26,000
4645	Tri-Creek School Corporation	\$15,390,677	\$1,913,072	\$506,736	\$1,155,499	\$404,975	\$72,000
5495	Triton School Corporation	\$4,254,881	\$912,243	\$175,032	\$325,254	\$94,950	\$15,000
4915	Tri-Township Cons School Corp	\$1,767,620	\$265,664	\$63,648	\$147,001	\$33,575	\$15,000
8565	Twin Lakes School Corp	\$10,779,414	\$2,654,959	\$408,816	\$839,817	\$411,075	\$51,000
7950	Union Co/Clg Corner Joint Sch Dist	\$6,482,269	\$1,474,067	\$206,856	\$616,995	\$115,250	\$33,000
6795	Union School Corporation	\$1,825,229	\$455,918	\$62,424	\$199,498	\$52,825	\$17,000
6530	Union Township School Corp	\$6,845,505	\$704,402	\$241,128	\$753,613	\$237,675	\$45,000
7215	Union-North United School Corp	\$5,001,913	\$1,171,448	\$189,720	\$386,175	\$96,325	\$18,000
9480	University Heights Preparatory Acd	\$1,053,155	\$628,313	\$0	\$178,406	\$0	\$0
6560	Valparaiso Community Schools	\$28,201,353	\$3,936,894	\$1,130,976	\$3,063,282	\$393,275	\$235,000

		TTTOOL 4 D			FY2014 Special	FY2014 Career	TIME OF A TI
G	G N	FY2014 Basic	FY2014	Kindergarten	Education		FY2014 Honors
Corp	Corp Name	Grant	Complexity Grant	Grant		Education Grant	Grant
9360	Veritas Academy	\$524,293	\$195,666	\$35,496	\$59,515	\$0	\$0
8030	Vigo County School Corp	\$66,671,579	\$18,288,063	\$3,254,616	\$8,988,584	\$2,375,150	\$300,000
4335	Vincennes Community Sch Corp	\$11,612,114	\$3,531,237	\$621,792	\$1,179,437	\$138,050	\$54,000
8060	Wabash City Schools	\$7,051,241	\$1,991,588	\$268,056	\$824,057	\$234,350	\$21,000
2285	Wa-Nee Community Schools	\$13,567,805	\$2,615,863	\$649,944	\$1,409,476	\$343,300	\$88,000
8130	Warrick County School Corp	\$43,803,003	\$6,863,909	\$1,659,744	\$5,868,694	\$539,725	\$209,000
4415	Warsaw Community Schools	\$31,285,360	\$7,790,048	\$1,373,328	\$3,583,080	\$1,083,425	\$188,000
1405	Washington Com Schools	\$11,160,651	\$3,391,724	\$552,024	\$1,591,316	\$251,250	\$43,000
4345	Wawasee Community School Corp	\$13,552,887	\$3,226,946	\$576,504	\$1,619,433	\$993,500	\$66,000
1885	Wes-Del Community Schools	\$3,819,095	\$815,460	\$171,360	\$408,284	\$52,425	\$16,000
6630	West Central School Corp	\$3,922,164	\$1,020,246	\$199,512	\$433,817	\$209,500	\$15,000
0940	West Clark Community Schools	\$20,135,446	\$3,580,090	\$778,464	\$2,111,133	\$465,800	\$121,000
7875	West Lafayette Com School Corp	\$10,208,121	\$662,265	\$336,600	\$864,361	\$69,875	\$106,000
6065	West Noble School Corporation	\$10,964,366	\$3,984,440	\$529,992	\$831,955	\$468,250	\$39,000
8220	West Washington School Corp	\$4,195,171	\$1,014,712	\$129,744	\$453,915	\$170,400	\$16,000
0615	Western Boone Co Com Sch Dist	\$7,562,837	\$1,376,439	\$319,464	\$773,634	\$253,975	\$50,000
3490	Western School Corp	\$11,578,989	\$1,757,680	\$439,416	\$857,181	\$148,725	\$78,000
8355	Western Wayne Schools	\$4,509,690	\$1,167,744	\$190,944	\$475,610	\$220,000	\$29,000
3030	Westfield-Washington Schools	\$29,355,505	\$2,536,306	\$1,332,936	\$3,483,822	\$532,325	\$223,000
4525	Westview School Corporation	\$10,128,331	\$2,211,009	\$598,536	\$947,819	\$117,825	\$27,000
2980	White River Valley Sch Dist	\$3,994,237	\$887,605	\$168,912	\$220,852	\$104,175	\$7,000
4760	Whiting School City	\$5,784,278	\$1,639,278	\$172,584	\$437,130	\$84,750	\$30,000
4455	Whitko Community School Corp	\$7,145,917	\$1,574,963	\$254,592	\$1,241,959	\$197,050	\$45,000
8665	Whitley Co Cons Schools	\$15,555,023	\$2,492,236	\$641,376	\$1,550,085	\$739,600	\$112,000
9845	Xavier School of Excellence	\$1,382,123	\$479,045	\$99,144	\$116,231	\$0	\$0
1910	Yorktown Community Schools	\$10,534,972	\$1,566,549	\$476,136	\$846,147	\$203,200	\$72,000
0630	Zionsville Community Schools	\$28,767,443	\$721,157	\$1,003,680	\$2,907,283	\$77,900	\$301,000
	Total	\$4,560,189,077	\$1,144,499,350	\$196,482,600	\$516,903,719	\$98,579,175	\$22,033,000

						FY2015 Career and	
		FY2015 Basic	FY2015	FY2015 Full Day	FY2015 Special	Technical Education	FY2015
Corp	Corp Name	Grant	Complexity Grant	Kindergarten Grant	Education Grant	Grant	Honors Grant
9545	21st Century Charter Sch of Gary	\$3,230,040	\$1,823,835	\$149,556	\$154,780	\$10,875	\$0
0015	Adams Central Community Schools	\$5,372,524	\$709,169	\$258,324	\$550,114	\$147,350	\$48,000
5265	Alexandria Com School Corp	\$7,115,321	\$1,804,883	\$311,472	\$792,949	\$85,925	\$42,000
5275	Anderson Community School Corp	\$30,134,979	\$12,794,528	\$1,519,044	\$4,790,576	\$449,225	\$85,000
9790	Anderson Preparatory Academy	\$3,761,340	\$1,183,317	\$133,488	\$357,351	\$0	\$16,000
9715	Andrew Academy	\$991,710	\$529,736	\$63,036	\$69,772	\$0	\$0
9615	Andrew J Brown Academy	\$2,679,955	\$1,429,490	\$248,436	\$142,522	\$0	\$0
5470	Argos Community Schools	\$2,700,229	\$652,918	\$134,724	\$262,026	\$74,975	\$19,000
9685	Aspire Charter Academy	\$3,352,136	\$1,777,063	\$201,468	\$203,991	\$0	\$0
2435	Attica Consolidated Sch Corp	\$3,401,993	\$919,157	\$135,960	\$409,263	\$86,425	\$19,000
3315	Avon Community School Corp	\$40,010,108	\$5,193,289	\$1,559,832	\$4,014,836	\$980,150	\$336,000
1315	Barr-Reeve Com Schools Inc	\$3,449,424	\$444,973	\$210,120	\$233,148	\$90,550	\$28,000
0365	Bartholomew Con School Corp	\$49,111,495	\$10,151,315	\$2,145,696	\$4,803,613	\$1,515,250	\$397,000
6895	Batesville Community Sch Corp	\$9,487,888	\$1,258,102	\$331,248	\$842,892	\$265,050	\$88,000
2260	Baugo Community Schools	\$8,414,852	\$1,768,807	\$313,944	\$629,319	\$220,425	\$41,000
9830	Beacon Academy	\$148,761	\$48,163	\$0	\$34,110	\$0	\$0
5380	Beech Grove City Schools	\$13,291,475	\$4,449,993	\$575,976	\$1,719,152	\$739,300	\$39,000
0395	Benton Community School Corp	\$8,286,608	\$1,930,753	\$358,440	\$1,531,102	\$182,275	\$43,000
0515	Blackford County Schools	\$7,880,589	\$2,069,488	\$327,540	\$788,947	\$158,375	\$43,000
2920	Bloomfield School District	\$3,999,600	\$874,325	\$169,332	\$308,380	\$97,050	\$24,000
3405	Blue River Valley Schools	\$2,754,673	\$558,175	\$121,128	\$240,793	\$88,100	\$14,000
5480	Bremen Public Schools	\$6,625,875	\$1,337,107	\$217,536	\$598,687	\$237,150	\$33,000
0670	Brown County School Corporation	\$8,779,518	\$2,319,557	\$311,472	\$1,758,768	\$127,300	\$43,000
3305	Brownsburg Community Sch Corp	\$35,363,477	\$3,964,225	\$1,519,044	\$3,456,580	\$753,150	\$332,000
3695	Brownstown Cnt Com Sch Corp	\$7,385,070	\$1,562,682	\$289,224	\$715,381	\$268,550	\$52,000
9620	Burris Laboratory School	\$2,844,112	\$326,556	\$110,004	\$247,920	\$0	\$23,000
3455	C A Beard Memorial School Corp	\$5,371,824	\$1,218,276	\$211,356	\$711,699	\$166,375	\$28,000
9725	Canaan Community Academy	\$446,086	\$142,837	\$55,620	\$112,055	\$0	\$0
6340	Cannelton City Schools	\$1,103,041	\$445,533	\$58,092	\$189,368	\$6,300	\$6,000
9880	Career Academy at South Bend	\$2,298,088	\$765,032	\$0	\$448,709	\$86,075	\$2,000
3060	Carmel Clay Schools	\$70,239,309	\$3,462,812	\$2,625,264	\$6,312,035	\$941,275	\$610,000
9755	Carpe Diem - Meridian Campus	\$1,233,042	\$305,896	\$0	\$162,465	\$0	\$0
0750	Carroll Consolidated Sch Corp	\$5,155,350	\$1,076,213	\$176,748	\$406,482	\$125,500	\$30,000
2650	Caston School Corporation	\$3,378,054	\$664,876	\$103,824	\$233,960	\$98,600	\$14,000
4205	Center Grove Com Sch Corp	\$34,326,034	\$3,401,698	\$1,338,588	\$3,871,037	\$936,025	\$232,000
8360	Centerville-Abington Com Schs	\$7,624,741	\$1,585,953	\$384,396	\$566,388	\$175,100	\$35,000
6055	Central Noble Com School Corp	\$5,570,080	\$1,182,655	\$216,300	\$643,601	\$146,400	\$15,000
9645	Challenge Foundation Academy	\$2,019,427	\$755,672	\$189,108	\$146,384	\$0	\$0
9445	Charles A Tindley Accelerated Schl	\$1,274,521	\$384,860	\$0	\$62,712	\$0	\$17,000
9310	Charter School of the Dunes	\$2,904,058	\$1,167,575	\$140,904	\$351,084	\$0	\$0
9380	Christel House Academy South	\$2,745,327	\$1,542,786	\$135,960	\$189,999	\$0	\$9,000
		, ,,,	, =,= ==, : = =	+,500	+,- 30	Ψ.	7-,0

						FY2015 Career and	
		FY2015 Basic	FY2015	FY2015 Full Day	FY2015 Special	Technical Education	FY2015
Corp	Corp Name	Grant	Complexity Grant	Kindergarten Grant	Education Grant	Grant	Honors Grant
9395	Christel House Academy West	\$483,105	\$206,416	\$135,960	\$13,280	\$0	\$0
4145	Clark-Pleasant Com School Corp	\$27,514,386	\$6,245,772	\$1,203,864	\$3,063,465	\$616,625	\$132,000
1000	Clarksville Com School Corp	\$6,092,882	\$2,578,502	\$265,740	\$875,986	\$97,725	\$20,000
1125	Clay Community Schools	\$18,654,802	\$4,833,452	\$774,972	\$2,237,258	\$427,525	\$68,000
1150	Clinton Central School Corp	\$4,388,612	\$987,873	\$159,444	\$335,564	\$99,600	\$31,000
1160	Clinton Prairie School Corp	\$4,928,232	\$1,010,891	\$195,288	\$487,757	\$105,850	\$15,000
6750	Cloverdale Community Schools	\$5,704,441	\$1,738,882	\$197,760	\$699,972	\$219,625	\$25,000
9320	Community Montessori Inc	\$2,377,213	\$442,875	\$121,128	\$404,876	\$0	\$5,000
1170	Community Schools of Frankfort	\$13,843,567	\$5,418,367	\$647,664	\$1,304,333	\$340,500	\$42,000
2270	Concord Community Schools	\$23,437,873	\$6,710,273	\$970,260	\$2,588,682	\$406,125	\$98,000
2440	Covington Community Sch Corp	\$4,080,136	\$821,738	\$140,904	\$370,105	\$118,100	\$9,000
1900	Cowan Community School Corp	\$3,480,387	\$560,693	\$132,252	\$269,312	\$43,150	\$9,000
1300	Crawford Co Com School Corp	\$7,166,726	\$2,163,594	\$262,032	\$875,980	\$167,175	\$28,000
5855	Crawfordsville Com Schools	\$10,137,408	\$3,133,469	\$558,672	\$1,326,740	\$137,575	\$56,000
3710	Crothersville Community Schools	\$2,374,877	\$539,760	\$134,724	\$261,927	\$52,525	\$17,000
4660	Crown Point Community Sch Corp	\$35,475,927	\$4,086,808	\$1,383,084	\$3,161,360	\$619,025	\$267,000
5455	Culver Community Schools Corp	\$4,059,957	\$1,138,478	\$149,556	\$333,887	\$56,625	\$10,000
1940	Daleville Community Schools	\$4,027,818	\$817,172	\$212,592	\$236,356	\$22,950	\$20,000
9920	Damar Charter Academy	\$743,095	\$459,827	\$4,944	\$1,059,910	\$0	\$0
3325	Danville Community School Corp	\$11,151,869	\$1,605,874	\$441,252	\$1,000,777	\$252,275	\$82,000
1655	Decatur County Com Schools	\$9,385,003	\$2,183,880	\$378,216	\$1,042,888	\$336,325	\$52,000
1835	DeKalb Co Ctl United Sch Dist	\$16,274,676	\$3,435,599	\$697,104	\$1,564,160	\$406,675	\$73,000
1805	DeKalb Co Eastern Com Sch Dist	\$6,757,814	\$1,713,592	\$239,784	\$786,369	\$160,250	\$30,000
1875	Delaware Community School Corp	\$11,417,043	\$2,343,916	\$469,680	\$1,166,417	\$180,100	\$68,000
0755	Delphi Community School Corp	\$6,359,187	\$1,651,476	\$306,528	\$533,083	\$319,400	\$54,000
9870	Discovery Charter School	\$2,175,385	\$256,043	\$159,444	\$122,893	\$0	\$0
9795	Dr Robert H Faulkner Academy	\$657,739	\$239,772	\$69,216	\$18,387	\$0	\$0
6470	Duneland School Corporation	\$25,978,819	\$3,533,108	\$993,744	\$3,242,302	\$549,050	\$170,000
0255	East Allen County Schools	\$39,649,570	\$10,007,562	\$1,433,760	\$3,565,996	\$692,375	\$226,000
9595	East Chicago Lighthouse Charter	\$1,907,852	\$1,025,477	\$105,060	\$85,317	\$0	\$0
9555	East Chicago Urban Enterprise Acad	\$1,939,471	\$933,775	\$121,128	\$85,629	\$0	\$0
2725	East Gibson School Corporation	\$4,268,570	\$736,923	\$176,748	\$605,386	\$71,450	\$11,000
6060	East Noble School Corp	\$16,256,329	\$3,828,371	\$642,720	\$2,387,292	\$495,575	\$121,000
6510	East Porter County School Corp	\$10,749,635	\$1,069,597	\$417,768	\$1,216,946	\$285,750	\$55,000
8215	East Washington School Corp	\$6,748,667	\$1,701,093	\$196,524	\$727,854	\$210,225	\$40,000
2815	Eastbrook Community Sch Corp	\$6,758,945	\$1,298,389	\$276,864	\$680,197	\$158,225	\$37,000
2940	Eastern Greene Schools	\$5,711,468	\$1,416,969	\$207,648	\$590,225	\$99,850	\$20,000
3145	Eastern Hancock Co Com Sch Corp	\$5,300,279	\$839,563	\$163,152	\$655,834	\$188,600	\$39,000
3480	Eastern Howard School Corp	\$6,433,268	\$973,350	\$234,840	\$554,203	\$110,150	\$55,000
6620	Eastern Pulaski Com Sch Corp	\$5,889,727	\$1,121,652	\$231,132	\$550,150	\$113,950	\$25,000
4215	Edinburgh Community Sch Corp	\$4,256,766	\$1,432,104	\$158,208	\$537,174	\$85,800	\$20,000
-	,r	7 /)	, , - ,	,,	, ·) = · -	, ,,,,,,,,,,,,,,,,,,,,,,,,,,,,,,,,,,,,,	1 -7:44

						FY2015 Career and	
		FY2015 Basic	FY2015	FY2015 Full Day	FY2015 Special	Technical Education	FY2015
Corp	Corp Name	Grant	Complexity Grant	Kindergarten Grant	Education Grant	Grant	Honors Grant
2305	Elkhart Community Schools	\$56,208,662	\$19,954,136	\$2,515,260	\$5,521,172	\$920,600	\$151,000
5280	Elwood Community School Corp	\$6,398,571	\$2,210,508	\$323,832	\$706,944	\$221,850	\$30,000
5910	Eminence Community School Corp	\$1,779,827	\$396,459	\$53,148	\$233,659	\$94,400	\$7,000
9365	Enlace Academy	\$837,997	\$501,612	\$140,904	\$34,954	\$0	\$0
7995	Evansville Vanderburgh Sch Corp	\$97,614,066	\$28,718,156	\$4,288,920	\$11,330,237	\$1,800,450	\$423,000
2155	Fairfield Community Schools	\$9,070,150	\$1,049,424	\$459,792	\$958,776	\$200,250	\$64,000
9370	Fall Creek Academy	\$876,117	\$520,939	\$0	\$154,515	\$0	\$0
2395	Fayette County School Corp	\$15,635,569	\$5,183,190	\$635,304	\$1,696,422	\$649,600	\$83,000
9390	Flanner House Elementary School	\$166,437	\$92,818	\$21,939	\$11,133	\$0	\$0
0370	Flat Rock-Hawcreek School Corp	\$3,896,281	\$859,065	\$148,320	\$272,624	\$115,250	\$18,000
0235	Fort Wayne Community Schools	\$129,559,724	\$47,678,091	\$6,056,400	\$15,444,395	\$1,788,250	\$508,000
4225	Franklin Community School Corp	\$22,384,101	\$4,718,571	\$901,044	\$2,524,227	\$443,525	\$123,000
2475	Franklin County Com Sch Corp	\$11,715,199	\$2,769,481	\$365,856	\$1,111,708	\$204,225	\$66,000
5310	Franklin Township Com Sch Corp	\$38,280,809	\$7,307,821	\$1,658,712	\$5,281,632	\$625,100	\$194,000
5245	Frankton-Lapel Community Schs	\$12,946,807	\$2,251,451	\$590,808	\$1,292,534	\$170,625	\$65,000
7605	Fremont Community Schools	\$4,417,247	\$1,032,871	\$187,872	\$393,581	\$87,600	\$43,000
8525	Frontier School Corporation	\$3,315,255	\$465,791	\$129,780	\$468,881	\$124,775	\$18,000
1820	Garrett-Keyser-Butler Com	\$7,849,504	\$2,049,512	\$290,460	\$794,616	\$301,375	\$43,000
4690	Gary Community School Corp	\$35,631,306	\$15,098,207	\$1,444,884	\$4,194,680	\$712,850	\$25,000
9535	Gary Lighthouse Charter School	\$7,113,033	\$3,140,434	\$165,624	\$300,230	\$31,200	\$0
9885	Gary Middle College	\$804,762	\$353,513	\$0	\$15,145	\$2,775	\$0
9665	Geist Montessori Academy	\$1,537,792	\$253,737	\$70,452	\$277,500	\$0	\$0
2315	Goshen Community Schools	\$28,750,903	\$10,344,559	\$1,367,016	\$2,910,632	\$363,800	\$96,000
1010	Greater Clark County Schools	\$45,597,418	\$12,557,531	\$2,163,000	\$5,873,948	\$1,173,250	\$191,000
2120	Greater Jasper Con Schs	\$14,078,650	\$2,147,002	\$530,244	\$1,469,951	\$445,875	\$111,000
6755	Greencastle Community Sch Corp	\$8,473,198	\$2,265,726	\$352,260	\$1,001,634	\$220,425	\$37,000
3125	Greenfield-Central Com Schools	\$19,835,748	\$3,560,532	\$866,436	\$2,949,518	\$394,850	\$148,000
1730	Greensburg Community Schools	\$9,931,038	\$2,595,970	\$437,544	\$1,100,139	\$248,275	\$50,000
4245	Greenwood Community Sch Corp	\$16,617,555	\$3,966,622	\$678,564	\$2,134,724	\$322,475	\$72,000
4700	Griffith Public Schools	\$10,399,876	\$2,504,291	\$443,724	\$857,247	\$226,400	\$42,000
7610	Hamilton Community Schools	\$1,945,672	\$366,863	\$76,632	\$230,669	\$63,175	\$19,000
3025	Hamilton Heights School Corp	\$9,831,179	\$1,570,031	\$333,720	\$1,126,537	\$159,275	\$50,000
3005	Hamilton Southeastern Schools	\$91,057,684	\$6,173,739	\$3,616,536	\$8,623,706	\$849,275	\$620,000
9705	Hammond Academy of Science & Tech	\$2,627,290	\$668,156	\$0	\$94,112	\$24,175	\$16,000
4580	Hanover Community School Corp	\$9,394,176	\$1,161,114	\$378,216	\$834,828	\$286,125	\$46,000
9650	Herron Charter	\$3,711,951	\$610,925	\$0	\$518,048	\$1,050	\$86,000
9865	Hoosier Acad Virtual Charter	\$13,737,950	\$2,488,092	\$369,564	\$1,745,054	\$0	\$3,000
9805	Hoosier Academy - Indianapolis	\$1,218,896	\$171,890	\$25,956	\$209,146	\$0	\$5,000
9655	Hope Academy	\$142,198	\$15,556	\$0	\$28,025	\$0	\$0
3625	Huntington Co Com Sch Corp	\$23,641,604	\$5,416,283	\$977,676	\$2,511,955	\$589,025	\$121,000
9850	Imagine Life Sciences Acad - West	\$2,485,007	\$1,168,451	\$161,916	\$266,615	\$0	\$0
		, .,, - 0 •	, -,,	7-0-,010	+,-10	Ψ.	7.0

						FY2015 Career and	
		FY2015 Basic	FY2015	FY2015 Full Day	FY2015 Special	Technical Education	FY2015
Corp	Corp Name	Grant	Complexity Grant	Kindergarten Grant	Education Grant	Grant	Honors Grant
9625	IN Acad for Sci Math Humanities	\$1,463,377	\$144,483	\$0	\$11,681	\$0	\$137,000
9375	IN Math & Science Academy - South	\$1,187,742	\$487,652	\$122,364	\$117,385	\$0	\$0
9435	Indiana Achievement Academy	\$369,554	\$0	\$0	\$89,806	\$0	\$0
9905	Indiana Connections Academy	\$13,733,822	\$3,814,951	\$191,580	\$2,104,872	\$0	\$23,000
9765	Indiana Cyber Charter Sch Inc	\$4,765,091	\$450,042	\$97,644	\$604,608	\$0	\$0
9785	Indiana Math and Science Academy	\$2,312,995	\$1,083,870	\$179,220	\$120,625	\$0	\$5,000
9895	Indiana Math Science Academy North	\$3,194,158	\$1,514,032	\$181,692	\$376,939	\$0	\$0
9890	Indiana Virtual School	\$2,313,913	\$1,028,406	\$0	\$275,054	\$0	\$0
9780	Indianapolis Academy of Excell-CFA	\$271,012	\$138,091	\$55,620	\$11,725	\$0	\$0
9670	Indianapolis Metropolitan High Sch	\$1,208,676	\$781,166	\$0	\$301,037	\$157,650	\$4,000
5385	Indianapolis Public Schools	\$144,913,588	\$65,498,187	\$7,506,228	\$21,559,615	\$908,475	\$160,000
9575	Indpls Lighthouse Charter School	\$5,210,957	\$2,578,299	\$105,060	\$310,847	\$58,475	\$13,000
9735	Inspire Academy - A Sch of Inquiry	\$682,316	\$295,034	\$87,756	\$99,488	\$0	\$0
9330	Irvington Community School	\$4,794,222	\$1,311,723	\$175,512	\$432,009	\$1,500	\$17,000
6900	Jac-Cen-Del Community Sch Corp	\$3,854,245	\$846,597	\$153,264	\$431,948	\$97,350	\$25,000
3945	Jay School Corp	\$15,226,547	\$4,219,284	\$692,160	\$2,719,551	\$1,048,425	\$81,000
4015	Jennings County Schools	\$19,520,620	\$6,299,284	\$834,300	\$2,519,741	\$528,900	\$80,000
7150	John Glenn School Corporation	\$8,203,850	\$1,906,577	\$383,160	\$690,595	\$130,700	\$48,000
9495	Joshua Academy	\$1,005,700	\$541,671	\$122,364	\$34,509	\$0	\$0
3785	Kankakee Valley School Corp	\$15,356,129	\$2,893,092	\$0	\$1,852,798	\$520,625	\$96,000
9400	KIPP Indpls College Preparatory	\$1,525,178	\$838,847	\$0	\$208,786	\$0	\$0
9410	KIPP Indy Unite Elementary	\$241,555	\$126,143	\$247,200	\$20,564	\$0	\$0
7525	Knox Community School Corp	\$8,208,437	\$2,551,182	\$317,652	\$621,157	\$274,225	\$24,000
3500	Kokomo School Corporation	\$26,803,217	\$9,172,053	\$1,238,472	\$3,660,442	\$865,025	\$87,000
7855	Lafayette School Corporation	\$31,368,199	\$10,768,723	\$1,705,680	\$5,114,557	\$536,950	\$106,000
4615	Lake Central School Corp	\$42,222,371	\$4,264,487	\$1,390,500	\$4,279,001	\$749,875	\$307,000
4650	Lake Ridge Schools	\$8,936,771	\$4,401,189	\$333,720	\$1,034,954	\$1,091,100	\$11,000
4680	Lake Station Community Schools	\$6,482,810	\$2,842,132	\$306,528	\$676,236	\$110,425	\$11,000
4535	Lakeland School Corporation	\$9,427,432	\$2,686,829	\$419,004	\$1,096,270	\$404,000	\$45,000
3160	Lanesville Community School Corp	\$3,121,454	\$277,807	\$113,712	\$249,039	\$124,125	\$27,000
4945	LaPorte Community School Corp	\$27,863,731	\$7,434,034	\$1,198,920	\$2,882,509	\$500,325	\$147,000
1620	Lawrenceburg Com School Corp	\$9,026,689	\$1,905,674	\$378,216	\$902,750	\$130,025	\$42,000
0665	Lebanon Community School Corp	\$15,684,283	\$3,554,044	\$723,060	\$2,345,487	\$493,350	\$78,000
1895	Liberty-Perry Com School Corp	\$5,170,339	\$1,245,992	\$229,896	\$488,404	\$101,275	\$35,000
2950	Linton-Stockton School Corp	\$6,162,176	\$1,601,548	\$302,820	\$463,580	\$104,750	\$18,000
0875	Logansport Community Sch Corp	\$18,088,444	\$5,281,810	\$799,692	\$1,684,555	\$745,600	\$88,000
5525	Loogootee Community Sch Corp	\$4,298,943	\$837,274	\$144,612	\$500,714	\$65,950	\$25,000
8445	M S D Bluffton-Harrison	\$6,798,304	\$1,565,534	\$391,812	\$752,422	\$169,475	\$25,000
6460	M S D Boone Township	\$5,298,997	\$823,971	\$216,300	\$647,483	\$97,225	\$25,000
5300	M S D Decatur Township	\$27,300,678	\$8,755,322	\$1,177,908	\$3,257,065	\$354,750	\$78,000
5330	M S D Lawrence Township	\$65,617,975	\$20,033,153	\$2,579,532	\$7,891,554	\$1,770,950	\$335,000

						FY2015 Career and	
		FY2015 Basic	FY2015	FY2015 Full Day	FY2015 Special	Technical Education	FY2015
Corp	Corp Name	Grant	Complexity Grant	Kindergarten Grant	Education Grant	Grant	Honors Grant
5925	M S D Martinsville Schools	\$21,877,697	\$5,430,028	\$954,192	\$2,524,652	\$559,325	\$101,000
6590	M S D Mount Vernon	\$10,128,121	\$1,835,809	\$359,676	\$1,346,467	\$205,000	\$61,000
6600	M S D North Posey Co Schools	\$6,448,834	\$901,701	\$286,752	\$872,078	\$187,125	\$58,000
4860	M S D of New Durham Township	\$4,139,261	\$754,423	\$189,108	\$389,847	\$144,175	\$22,000
5350	M S D Pike Township	\$49,145,118	\$15,829,614	\$2,192,664	\$5,007,314	\$851,200	\$125,000
2960	M S D Shakamak Schools	\$3,900,078	\$1,035,984	\$173,040	\$279,014	\$79,725	\$22,000
0125	M S D Southwest Allen County Schls	\$31,000,093	\$2,331,190	\$1,219,932	\$2,504,946	\$585,550	\$225,000
7615	M S D Steuben County	\$12,786,263	\$2,968,966	\$479,568	\$1,418,316	\$222,375	\$73,000
8050	M S D Wabash County Schools	\$9,725,587	\$2,087,110	\$396,756	\$1,067,375	\$341,700	\$50,000
8115	M S D Warren County	\$5,108,056	\$1,122,688	\$237,312	\$561,843	\$134,275	\$18,000
5360	M S D Warren Township	\$52,161,071	\$20,593,218	\$2,133,336	\$7,214,632	\$1,588,725	\$118,000
5370	M S D Washington Township	\$49,332,772	\$14,661,738	\$2,166,708	\$6,582,385	\$731,700	\$303,000
5375	M S D Wayne Township	\$68,661,289	\$28,645,544	\$3,146,856	\$8,843,534	\$1,730,025	\$293,000
5615	Maconaquah School Corp	\$10,739,549	\$2,706,654	\$447,432	\$1,019,676	\$209,750	\$30,000
3995	Madison Consolidated Schools	\$12,705,485	\$3,460,978	\$444,960	\$1,618,601	\$365,625	\$82,000
2825	Madison-Grant United Sch Corp	\$5,605,255	\$1,319,834	\$186,636	\$608,815	\$125,250	\$38,000
8045	Manchester Community Schools	\$7,223,283	\$1,806,484	\$296,640	\$736,620	\$207,300	\$25,000
2865	Marion Community Schools	\$17,295,164	\$6,188,948	\$777,444	\$1,899,374	\$602,225	\$65,000
3640	Medora Community School Corp	\$1,120,154	\$376,688	\$49,440	\$125,673	\$15,000	\$4,000
4600	Merrillville Community School	\$29,459,296	\$9,138,291	\$1,107,456	\$2,804,147	\$317,525	\$85,000
4925	Michigan City Area Schools	\$25,011,765	\$9,554,472	\$1,247,124	\$3,539,259	\$580,775	\$84,000
2275	Middlebury Community Schools	\$19,600,618	\$2,945,989	\$868,908	\$1,586,559	\$300,125	\$130,000
6910	Milan Community Schools	\$5,263,582	\$1,129,037	\$174,276	\$583,417	\$169,725	\$32,000
3335	Mill Creek Community Sch Corp	\$6,796,788	\$1,137,110	\$302,820	\$620,683	\$185,475	\$62,000
2855	Mississinewa Community School Corp	\$10,937,701	\$3,462,866	\$375,744	\$1,101,558	\$197,275	\$56,000
5085	Mitchell Community Schools	\$7,223,379	\$2,019,664	\$334,956	\$915,637	\$80,525	\$33,000
6820	Monroe Central School Corp	\$4,431,730	\$1,193,465	\$194,052	\$438,126	\$73,600	\$15,000
5740	Monroe County Com Sch Corp	\$47,252,981	\$8,718,159	\$1,935,576	\$5,460,697	\$832,650	\$388,000
5900	Monroe-Gregg School District	\$6,512,393	\$1,140,967	\$226,188	\$744,921	\$144,950	\$29,000
5930	Mooresville Con School Corp	\$19,505,071	\$3,910,752	\$824,412	\$1,806,370	\$569,750	\$114,000
3135	Mt Vernon Community Sch Corp	\$15,813,683	\$1,973,556	\$585,864	\$1,791,045	\$281,525	\$109,000
1970	Muncie Community Schools	\$26,533,502	\$10,475,440	\$1,265,664	\$4,147,080	\$446,650	\$72,000
9730	Neighbors' New Vistas High School	\$937,510	\$286,437	\$0	\$63,378	\$1,500	\$0
8305	Nettle Creek School Corp	\$4,880,569	\$1,103,985	\$190,344	\$594,300	\$153,600	\$22,000
2400	New Albany-Floyd Co Con Sch	\$49,977,911	\$11,025,103	\$2,080,188	\$6,166,031	\$1,241,325	\$320,000
3445	New Castle Community Sch Corp	\$15,150,861	\$4,534,656	\$630,360	\$1,947,906	\$342,425	\$64,000
9340	New Community School	\$1,043,296	\$259,116	\$90,228	\$163,843	\$0	\$0
4805	New Prairie United School Corp	\$13,265,605	\$2,532,409	\$543,840	\$1,336,058	\$325,075	\$53,000
9930	Nexus Academy of Indianapolis	\$513,584	\$136,866	\$0	\$47,388	\$0	\$0
4255	Nineveh-Hensley-Jackson United	\$7,953,859	\$1,337,036	\$299,112	\$744,431	\$252,800	\$34,000
3070	Noblesville Schools	\$43,446,917	\$5,257,106	\$1,897,260	\$5,253,874	\$793,100	\$276,000
		. , , , , ,	. , , ,	. , . , ,	. , , , - , -	, -,	, , ,

						FY2015 Career and	
		FY2015 Basic	FY2015	FY2015 Full Day	FY2015 Special	Technical Education	FY2015
Corp	Corp Name	Grant	Complexity Grant	Kindergarten Grant	Education Grant	Grant	Honors Grant
0025	North Adams Community Schools	\$7,727,949	\$1,813,751	\$292,932	\$914,949	\$277,425	\$83,000
6375	North Central Parke Comm Schl Corp	\$5,615,951	\$1,492,513	\$322,596	\$801,132	\$204,125	\$23,000
1375	North Daviess Com Schools	\$5,283,010	\$1,066,736	\$262,032	\$489,284	\$158,975	\$23,000
2735	North Gibson School Corp	\$9,065,701	\$2,265,516	\$370,800	\$1,766,713	\$145,125	\$56,000
3180	North Harrison Com School Corp	\$9,695,679	\$2,084,581	\$421,476	\$1,206,088	\$300,350	\$40,000
7515	North Judson-San Pierre Sch Corp	\$5,584,370	\$1,329,406	\$200,232	\$596,886	\$101,525	\$19,000
4315	North Knox School Corp	\$6,439,950	\$1,566,076	\$255,852	\$448,530	\$105,500	\$32,000
5075	North Lawrence Com Schools	\$21,988,656	\$5,437,818	\$948,012	\$3,038,063	\$586,000	\$124,000
5620	North Miami Community Schools	\$4,467,254	\$820,044	\$132,252	\$399,794	\$153,300	\$20,000
5835	North Montgomery Com Sch Corp	\$8,514,849	\$1,614,424	\$348,552	\$1,109,501	\$210,800	\$54,000
5945	North Newton School Corp	\$6,304,141	\$1,468,963	\$231,132	\$628,715	\$169,925	\$26,000
6715	North Putnam Community Schools	\$6,660,324	\$1,589,824	\$215,064	\$1,061,346	\$258,025	\$32,000
7385	North Spencer County Sch Corp	\$8,621,597	\$1,180,291	\$347,316	\$978,194	\$244,550	\$67,000
8010	North Vermillion Com Sch Corp	\$3,347,307	\$788,391	\$118,656	\$297,944	\$83,000	\$23,000
3295	North West Hendricks Schools	\$8,263,481	\$846,182	\$276,864	\$833,881	\$224,325	\$48,000
8515	North White School Corp	\$3,808,361	\$1,266,264	\$179,220	\$296,155	\$97,150	\$16,000
2040	Northeast Dubois Co Sch Corp	\$4,019,279	\$589,097	\$165,624	\$700,530	\$125,875	\$41,000
7645	Northeast School Corp	\$4,292,715	\$1,114,886	\$170,568	\$449,082	\$94,225	\$25,000
8375	Northeastern Wayne Schools	\$5,473,438	\$1,121,511	\$191,580	\$589,295	\$97,725	\$19,000
8435	Northern Wells Com Schools	\$10,411,275	\$1,586,681	\$416,532	\$1,103,073	\$233,200	\$55,000
0225	Northwest Allen County Schools	\$30,775,422	\$2,489,743	\$1,257,012	\$2,609,389	\$616,425	\$207,000
7350	Northwestern Con School Corp	\$6,076,629	\$1,101,689	\$208,884	\$704,657	\$156,375	\$46,000
3470	Northwestern School Corp	\$7,968,402	\$1,150,925	\$322,596	\$657,954	\$124,300	\$56,000
5625	Oak Hill United School Corp	\$7,359,314	\$1,400,570	\$316,416	\$704,746	\$117,725	\$44,000
9640	Options Charter Sch - Noblesville	\$853,182	\$209,031	\$0	\$254,359	\$0	\$0
9325	Options Charter School - Carmel	\$825,660	\$181,646	\$0	\$313,254	\$7,500	\$0
7495	Oregon-Davis School Corp	\$2,774,461	\$695,267	\$95,172	\$232,037	\$91,100	\$17,000
6145	Orleans Community Schools	\$3,725,246	\$994,946	\$129,780	\$385,206	\$108,350	\$15,000
9720	Padua Academy	\$1,064,634	\$660,562	\$63,036	\$40,150	\$0	\$0
6155	Paoli Community School Corp	\$7,227,569	\$1,977,445	\$312,708	\$822,254	\$219,600	\$41,000
9680	Paramount School Of Excellence Inc	\$2,595,095	\$1,352,561	\$191,580	\$218,735	\$0	\$0
7175	Penn-Harris-Madison Sch Corp	\$46,877,076	\$6,422,169	\$1,855,236	\$4,846,962	\$1,492,100	\$364,000
6325	Perry Central Com Schools Corp	\$5,357,279	\$1,049,423	\$221,244	\$535,846	\$195,825	\$34,000
5340	Perry Township Schools	\$64,577,712	\$19,625,176	\$3,306,300	\$7,711,968	\$606,850	\$236,000
5635	Peru Community Schools	\$9,324,638	\$3,112,563	\$394,284	\$1,039,785	\$288,575	\$51,000
9925	Phalen Ldrshp Acad - IN Inc	\$1,146,028	\$501,115	\$260,796	\$37,175	\$0	\$0
6445	Pike County School Corp	\$8,287,562	\$1,868,017	\$367,092	\$1,278,047	\$289,650	\$37,000
0775	Pioneer Regional School Corp	\$4,058,349	\$851,439	\$181,692	\$248,888	\$35,900	\$17,000
3330	Plainfield Community Sch Corp	\$23,009,539	\$3,488,250	\$1,037,004	\$2,465,519	\$399,225	\$175,000
5485	Plymouth Community School Corp	\$16,411,415	\$4,677,271	\$732,948	\$1,421,670	\$532,325	\$69,000
6550	Portage Township Schools	\$34,794,689	\$9,391,077	\$1,425,108	\$4,306,659	\$694,350	\$179,000
	*			. , ,	. ,	. ,	• •

						FY2015 Career and	
		FY2015 Basic	FY2015	FY2015 Full Day	FY2015 Special	Technical Education	FY2015
Corp	Corp Name	Grant	Complexity Grant	Kindergarten Grant	Education Grant	Grant	Honors Grant
6520	Porter Township School Corp	\$6,291,070	\$677,548	\$217,536	\$755,099	\$97,150	\$34,000
4515	Prairie Heights Com Sch Corp	\$6,150,085	\$1,227,014	\$207,648	\$729,324	\$242,775	\$30,000
6825	Randolph Central School Corp	\$6,677,674	\$1,915,452	\$323,832	\$740,401	\$117,250	\$33,000
6835	Randolph Eastern School Corp	\$4,200,433	\$1,329,735	\$170,568	\$302,842	\$96,000	\$15,000
6805	Randolph Southern School Corp	\$2,245,448	\$514,454	\$77,868	\$198,449	\$42,375	\$11,000
9690	Renaissance Academy Charter School	\$1,043,336	\$113,871	\$81,576	\$49,920	\$0	\$0
3815	Rensselaer Central School Corp	\$7,099,483	\$1,695,364	\$278,100	\$962,588	\$209,625	\$47,000
5705	Richland-Bean Blossom C S C	\$12,225,502	\$2,222,605	\$547,548	\$1,731,342	\$156,250	\$62,000
8385	Richmond Community Schools	\$21,800,360	\$8,755,028	\$1,098,804	\$3,568,618	\$520,250	\$98,000
6080	Rising Sun-Ohio Co Com	\$3,654,984	\$666,332	\$139,668	\$327,428	\$58,450	\$14,000
4590	River Forest Community Sch Corp	\$6,613,430	\$2,599,571	\$279,336	\$632,823	\$37,450	\$12,000
2645	Rochester Community Sch Corp	\$8,171,327	\$2,151,516	\$389,340	\$914,034	\$240,775	\$46,000
9875	Rock Creek Community Academy	\$2,280,365	\$222,953	\$101,352	\$328,970	\$24,825	\$10,000
1180	Rossville Con School District	\$4,500,994	\$566,672	\$171,804	\$264,786	\$86,375	\$16,000
9465	Rural Community Schools Inc	\$638,740	\$189,387	\$43,260	\$202,570	\$0	\$0
6995	Rush County Schools	\$10,507,900	\$2,481,967	\$360,912	\$999,977	\$319,625	\$59,000
8205	Salem Community Schools	\$8,461,869	\$2,219,548	\$414,060	\$1,199,757	\$154,875	\$36,000
4670	School City of East Chicago	\$20,459,595	\$11,713,284	\$1,040,712	\$2,959,830	\$334,350	\$36,000
4710	School City of Hammond	\$57,565,703	\$29,093,709	\$2,715,492	\$6,462,299	\$831,000	\$121,000
4730	School City of Hobart	\$17,841,136	\$4,066,006	\$749,016	\$1,847,386	\$612,325	\$89,000
7200	School City of Mishawaka	\$21,601,399	\$6,828,198	\$952,956	\$3,260,347	\$608,900	\$85,000
4720	School Town of Highland	\$14,172,684	\$2,541,165	\$483,276	\$1,226,998	\$312,650	\$86,000
4740	School Town of Munster	\$17,816,000	\$1,655,098	\$477,096	\$1,530,734	\$210,325	\$193,000
5400	School Town of Speedway	\$7,921,838	\$2,247,847	\$342,372	\$1,230,848	\$89,375	\$38,000
7230	Scott County School District 1	\$5,795,068	\$2,156,523	\$268,212	\$756,769	\$66,550	\$28,000
7255	Scott County School District 2	\$11,547,773	\$3,300,342	\$504,288	\$1,494,714	\$291,850	\$62,000
9485	SE Neighborhood Sch of Excellence	\$2,011,400	\$1,146,901	\$202,704	\$204,880	\$0	\$0
3675	Seymour Community Schools	\$19,702,312	\$5,418,157	\$886,212	\$2,348,481	\$336,400	\$93,000
7285	Shelby Eastern Schools	\$5,876,749	\$989,701	\$229,896	\$575,945	\$116,850	\$39,000
7365	Shelbyville Central Schools	\$17,123,271	\$4,695,218	\$723,060	\$2,111,698	\$496,250	\$96,000
3435	Shenandoah School Corporation	\$6,119,058	\$1,201,173	\$252,144	\$605,248	\$179,775	\$40,000
3055	Sheridan Community Schools	\$4,664,425	\$847,939	\$208,884	\$598,407	\$74,425	\$36,000
5520	Shoals Community School Corp	\$2,720,808	\$804,548	\$110,004	\$361,816	\$29,000	\$6,000
9315	Signature School Inc	\$1,580,584	\$441,962	\$0	\$8,350	\$0	\$73,000
9760	Smith Academy for Excellence	\$330,265	\$152,516	\$0 \$0	\$18,120	\$0 \$0	\$0
8625	Smith-Green Community Schools	\$5,429,960	\$752,289	\$220,008	\$502,168	\$184,700	\$17,000
0035	South Adams Schools	\$5,669,527	\$1,336,540	\$211,356	\$504,938	\$126,925	\$41,000
7205	South Bend Community Sch Corp	\$81,159,121	\$31,213,794	\$3,796,992	\$12,422,226	\$1,669,775	\$216,000
4940	South Central Com School Corp	\$4.142.061	\$587.762	\$138,432	\$399.534	\$125.800	\$26,000
1600	South Central Com School Corp South Dearborn Com School Corp	\$11,630,339	\$2,620,312	\$156,452 \$459,792	\$1,293,137	\$379,200	\$26,000 \$51,000
2765	South Gibson School Corp	\$8,667,343	\$1,092,081	\$325,068	\$1,074,929	\$196,025	\$61,000 \$61,000
4100	South Gibson School Corp	φο,υυτ,υ4υ	φ1,0 <i>32</i> ,001	φυ2υ,000	φ1,074,929	φ130,025	φ01,000

						FY2015 Career and	
		FY2015 Basic	FY2015	FY2015 Full Day	FY2015 Special	Technical Education	FY2015
Corp	Corp Name	Grant	Complexity Grant	Kindergarten Grant	Education Grant	Grant	Honors Grant
3190	South Harrison Com Schools	\$13,518,760	\$3,084,971	\$592,044	\$1,545,036	\$334,250	\$70,000
3415	South Henry School Corp	\$3,475,799	\$824,811	\$124,836	\$384,942	\$155,925	\$28,000
4325	South Knox School Corp	\$5,418,394	\$828,470	\$236,076	\$368,478	\$91,250	\$27,000
5255	South Madison Com Sch Corp	\$20,048,630	\$3,424,308	\$812,052	\$2,388,030	\$294,775	\$85,000
5845	South Montgomery Com Sch Corp	\$7,352,962	\$1,434,557	\$309,000	\$908,143	\$239,225	\$27,000
5995	South Newton School Corp	\$4,029,475	\$1,209,617	\$166,860	\$501,555	\$121,425	\$11,000
6705	South Putnam Community Schools	\$5,109,725	\$1,202,991	\$201,468	\$538,839	\$145,150	\$29,000
6865	South Ripley Com Sch Corp	\$5,333,437	\$1,345,933	\$184,164	\$562,415	\$211,225	\$31,000
7445	South Spencer County Sch Corp	\$5,675,747	\$1,307,687	\$201,468	\$754,808	\$210,600	\$37,000
8020	South Vermillion Com Sch Corp	\$7,635,061	\$1,920,983	\$331,248	\$876,258	\$224,725	\$59,000
2100	Southeast Dubois Co Sch Corp	\$5,651,854	\$715,665	\$241,020	\$524,435	\$168,300	\$66,000
2455	Southeast Fountain School Corp	\$4,987,216	\$1,211,392	\$201,468	\$480,826	\$174,400	\$34,000
0815	Southeastern School Corp	\$6,380,848	\$1,039,098	\$229,896	\$468,457	\$100,850	\$25,000
3115	Southern Hancock Co Com Sch Corp	\$14,647,438	\$1,403,210	\$529,008	\$1,475,933	\$267,925	\$135,000
8425	Southern Wells Com Schools	\$3,770,467	\$614,607	\$148,320	\$278,372	\$102,250	\$23,000
2110	Southwest Dubois Co Sch Corp	\$7,727,949	\$1,870,156	\$414,060	\$855,573	\$139,225	\$31,000
6260	Southwest Parke Com Sch Corp	\$4,508,214	\$1,281,401	\$226,188	\$494,475	\$271,450	\$30,000
7715	Southwest School Corp	\$8,307,101	\$2,130,810	\$349,788	\$699,074	\$297,650	\$35,000
7360	Southwestern Con Sch Shelby Co	\$2,862,584	\$521,970	\$96,408	\$263,414	\$43,050	\$17,000
4000	Southwestern-Jefferson Co Con	\$6,312,553	\$1,773,902	\$229,896	\$789,985	\$161,325	\$35,000
6195	Spencer-Owen Community Schools	\$11,271,538	\$2,946,535	\$437,544	\$1,666,381	\$467,550	\$55,000
6160	Springs Valley Com School Corp	\$3,978,032	\$962,035	\$168,096	\$342,208	\$122,350	\$24,000
1560	Sunman-Dearborn Com Sch Corp	\$17,231,066	\$2,098,757	\$605,640	\$1,574,110	\$414,675	\$152,000
7775	Switzerland County School Corp	\$6,848,850	\$1,794,207	\$318,888	\$922,213	\$193,650	\$11,000
3460	Taylor Community School Corp	\$5,395,285	\$1,407,143	\$212,592	\$752,818	\$94,450	\$26,000
6350	Tell City-Troy Twp School Corp	\$6,648,984	\$1,513,220	\$311,472	\$829,684	\$171,225	\$20,000
9835	The Bloomington Project School	\$1,192,620	\$205,489	\$56,856	\$196,133	\$0	\$0
9460	Thea Bowman Leadership Academy	\$6,238,429	\$2,566,967	\$250,908	\$243,871	\$26,475	\$28,000
9740	Thurgood Marshall Leadership Acad	\$448,380	\$269,924	\$75,396	\$18,476	\$0	\$0
9350	Timothy L Johnson Academy	\$980,471	\$621,226	\$117,420	\$31,178	\$0	\$0
9940	Tindley Collegiate Academy	\$1,604,798	\$511,137	\$0	\$125,822	\$0	\$0
9745	Tindley Preparatory Academy	\$1,408,481	\$439,466	\$0	\$156,156	\$0	\$0
9945	Tindley Renaissance Academy	\$2,164,345	\$797,780	\$211,356	\$106,904	\$0	\$0
9430	Tindley Summit Academy	\$670,431	\$227,573	\$147,084	\$23,273	\$0	\$0
7865	Tippecanoe School Corp	\$55,479,489	\$10,191,559	\$2,638,860	\$6,955,084	\$870,800	\$250,000
4445	Tippecanoe Valley School Corp	\$8,676,586	\$2,528,354	\$317,652	\$1,109,564	\$243,925	\$41,000
7945	Tipton Community School Corp	\$7,873,586	\$1,561,329	\$279,336	\$701,323	\$148,350	\$52,000
7935	Tri-Central Community Schools	\$3,789,506	\$756,355	\$121,128	\$430,410	\$58,175	\$17,000
8535	Tri-County School Corp	\$3,472,504	\$640,535	\$111,240	\$403,646	\$111,275	\$22,000
4645	Tri-Creek School Corporation	\$15,093,524	\$1,859,528	\$540,132	\$1,172,109	\$623,450	\$95,000
5495	Triton School Corporation	\$4,174,170	\$857,375	\$185,400	\$339,437	\$132,350	\$21,000

						FY2015 Career and	
		FY2015 Basic	FY2015	FY2015 Full Day	FY2015 Special	Technical Education	FY2015
Corp	Corp Name	Grant	Complexity Grant	Kindergarten Grant	Education Grant	Grant	Honors Grant
4915	Tri-Township Cons School Corp	\$1,841,573	\$331,956	\$65,508	\$162,275	\$37,675	\$5,000
8565	Twin Lakes School Corp	\$10,472,121	\$2,581,389	\$467,208	\$808,385	\$357,375	\$58,000
7950	Union Co/Clg Corner Joint Sch Dist	\$6,419,506	\$1,577,909	\$231,132	\$640,995	\$156,950	\$23,000
6795	Union School Corporation	\$1,560,089	\$389,012	\$60,564	\$171,391	\$59,600	\$16,000
6530	Union Township School Corp	\$6,804,815	\$725,387	\$237,312	\$645,613	\$173,950	\$41,000
7215	Union-North United School Corp	\$4,877,128	\$1,197,826	\$205,176	\$398,304	\$100,950	\$26,000
9480	University Heights Preparatory Acd	\$864,650	\$479,361	\$0	\$201,370	\$0	\$1,000
6560	Valparaiso Community Schools	\$27,649,680	\$4,255,290	\$1,125,996	\$3,114,577	\$358,950	\$243,000
9360	Veritas Academy	\$549,293	\$211,808	\$40,788	\$22,740	\$0	\$0
8030	Vigo County School Corp	\$66,699,659	\$18,182,383	\$3,164,160	\$8,954,620	\$2,387,125	\$312,000
4335	Vincennes Community Sch Corp	\$11,774,830	\$3,605,455	\$577,212	\$1,295,082	\$150,975	\$49,000
9935	Vision Academy	\$1,140,345	\$592,239	\$134,724	\$118,672	\$0	\$0
8060	Wabash City Schools	\$6,791,844	\$1,942,441	\$316,416	\$860,518	\$179,625	\$18,000
2285	Wa-Nee Community Schools	\$13,629,032	\$2,413,708	\$585,864	\$1,486,104	\$334,625	\$105,000
8130	Warrick County School Corp	\$44,373,491	\$6,908,992	\$1,964,004	\$5,840,487	\$609,625	\$225,000
4415	Warsaw Community Schools	\$31,202,012	\$7,791,116	\$1,259,484	\$3,578,291	\$1,080,250	\$234,000
1405	Washington Com Schools	\$11,342,321	\$3,798,552	\$530,244	\$1,630,866	\$248,725	\$52,000
4345	Wawasee Community School Corp	\$13,896,500	\$3,114,216	\$613,056	\$1,741,117	\$436,475	\$50,000
1885	Wes-Del Community Schools	\$3,807,211	\$893,553	\$128,544	\$370,018	\$39,250	\$21,000
6630	West Central School Corp	\$4,007,091	\$1,007,124	\$161,916	\$448,966	\$211,875	\$27,000
0940	West Clark Community Schools	\$20,628,060	\$3,593,429	\$847,896	\$2,189,774	\$482,950	\$120,000
7875	West Lafayette Com School Corp	\$10,108,843	\$654,759	\$359,676	\$894,290	\$53,950	\$120,000
6065	West Noble School Corporation	\$10,848,141	\$3,702,463	\$542,604	\$797,851	\$264,000	\$45,000
8220	West Washington School Corp	\$3,932,966	\$983,967	\$122,364	\$498,326	\$142,725	\$22,000
0615	Western Boone Co Com Sch Dist	\$7,369,015	\$1,428,115	\$247,200	\$798,481	\$188,275	\$68,000
3490	Western School Corp	\$11,538,599	\$1,730,790	\$402,936	\$895,449	\$123,175	\$97,000
8355	Western Wayne Schools	\$4,365,455	\$1,212,038	\$158,208	\$472,950	\$139,425	\$31,000
3030	Westfield-Washington Schools	\$30,129,985	\$2,461,634	\$1,379,376	\$3,694,920	\$625,225	\$227,000
4525	Westview School Corporation	\$9,981,312	\$1,739,734	\$652,608	\$942,094	\$119,375	\$30,000
2980	White River Valley Sch Dist	\$3,706,703	\$904,023	\$161,916	\$195,374	\$110,675	\$17,000
4760	Whiting School City	\$5,575,535	\$1,611,734	\$150,792	\$483,666	\$113,650	\$29,000
4455	Whitko Community School Corp	\$6,771,100	\$1,514,692	\$226,188	\$1,059,179	\$130,450	\$42,000
8665	Whitley Co Cons Schools	\$15,454,791	\$2,530,273	\$714,408	\$1,709,500	\$724,700	\$110,000
9845	Xavier School of Excellence	\$1,231,610	\$525,159	\$101,352	\$131,731	\$0	\$0
1910	Yorktown Community Schools	\$10,914,766	\$1,764,923	\$427,656	\$857,040	\$197,050	\$102,000
0630	Zionsville Community Schools	\$28,829,511	\$735,364	\$1,121,052	\$3,054,506	\$108,350	\$281,000
	Total	\$4,555,903,176	\$1,151,408,366	\$193,933,035	\$523,795,979	\$97,091,350	\$23,227,000

			FY2016		FY2016 Career and	
		FY2016 Basic	Complexity	FY2016 Special	Technical	FY2016 Honors
Corp	Corp Name	Grant		Education Grant	Education Grant	Grant
9545	21st Century Charter Sch of Gary	\$3,697,932	\$1,652,046	\$229,800	\$0	\$4,800
0015	Adams Central Community Schools	\$6,134,245	\$498,545	\$498,450	\$164,500	\$33,200
5265	Alexandria Com School Corp	\$7,428,149	\$1,383,757	\$853,700	\$74,100	\$34,000
5275	Anderson Community School Corp	\$33,184,528	\$10,512,821	\$5,066,150	\$698,100	\$94,200
9790	Anderson Preparatory Academy	\$4,135,028	\$922,210	\$370,200	\$0	\$28,800
9615	Andrew J Brown Academy	\$3,226,067	\$1,222,113	\$153,300	\$0	\$0
5470	Argos Community Schools	\$3,098,092	\$457,659	\$293,150	\$92,950	\$17,000
9685	Aspire Charter Academy	\$3,511,229	\$1,458,051	\$242,700	\$0	\$0
2435	Attica Consolidated Sch Corp	\$3,457,032	\$626,999	\$397,850	\$99,400	\$22,400
3315	Avon Community School Corp	\$45,837,959	\$3,747,879	\$4,243,550	\$1,057,750	\$386,600
9645	Avondale Meadows Academy	\$2,314,623	\$663,030	\$153,500	\$0	\$0
1315	Barr-Reeve Com Schools Inc	\$4,018,304	\$294,112	\$247,400	\$106,600	\$34,400
0365	Bartholomew Con School Corp	\$55,668,099	\$7,629,006	\$4,920,750	\$1,524,800	\$414,600
6895	Batesville Community Sch Corp	\$10,707,014	\$961,173	\$922,700	\$280,500	\$92,400
2260	Baugo Community Schools	\$9,530,133	\$1,304,729	\$679,650	\$248,000	\$60,800
9830	Beacon Academy	\$69,538	\$16,456	\$17,800	\$0	\$0
5380	Beech Grove City Schools	\$15,284,751	\$3,601,040	\$1,818,200	\$787,300	\$48,600
0395	Benton Community School Corp	\$9,139,305	\$1,417,484	\$1,484,050	\$207,450	\$39,400
0515	Blackford County Schools	\$8,585,460	\$1,672,928	\$826,250	\$260,100	\$48,200
2920	Bloomfield School District	\$4,245,543	\$660,858	\$279,800	\$107,000	\$22,800
9835	Bloomington Project School	\$1,373,376	\$142,873	\$192,400	\$0	\$0
3405	Blue River Valley Schools	\$3,091,958	\$443,283	\$208,900	\$86,400	\$11,000
5480	Bremen Public Schools	\$7,491,701	\$880,935	\$650,600	\$213,850	\$51,000
0670	Brown County School Corporation	\$9,685,476	\$1,685,218	\$1,763,950	\$169,600	\$36,200
3305	Brownsburg Community Sch Corp	\$40,632,544	\$2,882,727	\$3,681,850	\$835,750	\$371,600
3695	Brownstown Cnt Com Sch Corp	\$8,302,341	\$1,179,210	\$724,400	\$260,700	\$52,800
9620	Burris Laboratory School	\$3,129,210	\$231,896	\$250,300	\$0	\$30,800
3455	C A Beard Memorial School Corp	\$5,798,973	\$964,589	\$691,150	\$155,600	\$33,000
9725	Canaan Community Academy	\$538,920	\$104,633	\$112,200	\$0	\$0
6340	Cannelton City Schools	\$1,180,476	\$365,344	\$170,350	\$16,250	\$2,400
9880	Career Academy at South Bend	\$1,236,783	\$280,001	\$277,300	\$128,250	\$3,400
9965	Career Academy Middle School	\$1,882,493	\$498,124	\$289,900	\$0	\$0
3060	Carmel Clay Schools	\$78,717,413	\$2,394,170	\$6,881,950	\$961,250	\$646,800
9755	Carpe Diem - Meridian Campus	\$933,412	\$210,164	\$168,600	\$0	\$1,000
9710	Carpe Diem Northwest	\$417,228	\$196,918	\$45,800	\$0	\$0
9630	Carpe Diem Shadeland	\$387,426	\$145,922	\$68,900	\$0	\$0

			FY2016]	FY2016 Career and	
		FY2016 Basic	Complexity	FY2016 Special	Technical	FY2016 Honors
Corp	Corp Name	Grant		Education Grant	Education Grant	Grant
0750	Carroll Consolidated Sch Corp	\$5,605,260	\$793,765	\$376,300	\$134,100	\$24,000
2650	Caston School Corporation	\$3,543,955	\$462,783	\$229,750	\$70,950	\$22,000
4205	Center Grove Com Sch Corp	\$39,351,058	\$2,460,094	\$4,247,600	\$851,000	\$232,800
8360	Centerville-Abington Com Schs	\$8,463,769	\$1,179,543	\$572,600	\$144,700	\$39,200
6055	Central Noble Com School Corp	\$6,129,974	\$757,836	\$661,300	\$177,250	\$24,000
9445	Charles A Tindley Accelerated Schl	\$1,264,102	\$247,384	\$76,800	\$0	\$16,200
9310	Charter School of the Dunes	\$2,413,619	\$813,104	\$209,200	\$0	\$3,400
9380	Christel House Academy South	\$3,156,529	\$1,096,657	\$170,400	\$0	\$14,800
9395	Christel House Academy West	\$963,598	\$328,415	\$17,200	\$0	\$0
4145	Clark-Pleasant Com School Corp	\$31,689,659	\$4,489,825	\$3,338,650	\$696,900	\$139,000
1000	Clarksville Com School Corp	\$6,752,985	\$1,784,041	\$898,700	\$95,700	\$30,400
1125	Clay Community Schools	\$20,903,645	\$3,858,820	\$2,330,450	\$415,350	\$98,800
1150	Clinton Central School Corp	\$4,817,990	\$706,306	\$337,350	\$97,600	\$27,400
1160	Clinton Prairie School Corp	\$5,530,755	\$803,034	\$453,200	\$94,050	\$13,000
6750	Cloverdale Community Schools	\$5,764,204	\$1,264,492	\$630,550	\$237,500	\$21,400
9320	Community Montessori Inc	\$2,698,323	\$292,269	\$449,700	\$0	\$4,000
1170	Community Schools of Frankfort	\$15,608,798	\$3,982,176	\$1,323,950	\$407,150	\$43,800
2270	Concord Community Schools	\$26,453,497	\$4,838,748	\$2,646,350	\$544,100	\$141,400
2440	Covington Community Sch Corp	\$4,487,685	\$600,511	\$346,950	\$147,100	\$20,400
1900	Cowan Community School Corp	\$3,802,239	\$445,758	\$258,900	\$45,300	\$10,000
1300	Crawford Co Com School Corp	\$7,514,897	\$1,538,746	\$934,200	\$170,900	\$27,200
5855	Crawfordsville Com Schools	\$11,709,852	\$2,500,537	\$1,517,800	\$180,250	\$43,800
3710	Crothersville Community Schools	\$2,388,806	\$391,903	\$230,450	\$54,950	\$8,000
4660	Crown Point Community Sch Corp	\$41,062,190	\$3,187,176	\$3,339,500	\$745,300	\$250,200
5455	Culver Community Schools Corp	\$4,120,623	\$840,559	\$366,450	\$154,950	\$12,400
1940	Daleville Community Schools	\$4,654,080	\$628,662	\$252,000	\$68,850	\$21,000
9920	Damar Charter Academy	\$814,589	\$328,497	\$1,114,800	\$0	\$0
3325	Danville Community School Corp	\$12,419,015	\$1,156,741	\$1,026,450	\$262,950	\$86,000
1655	Decatur County Com Schools	\$10,078,043	\$1,550,338	\$1,064,000	\$325,150	\$54,200
1835	DeKalb Co Ctl United Sch Dist	\$17,975,574	\$2,397,805	\$1,742,750	\$437,150	\$82,200
1805	DeKalb Co Eastern Com Sch Dist	\$7,601,994	\$1,243,134	\$806,250	\$140,550	\$44,200
1875	Delaware Community School Corp	\$12,740,355	\$1,768,388	\$1,103,200	\$195,900	\$69,800
0755	Delphi Community School Corp	\$7,133,556	\$1,137,966	\$499,550	\$298,250	\$38,800
9870	Discovery Charter School	\$2,503,368	\$187,277	\$153,300	\$0	\$0
9795	Dr Robert H Faulkner Academy	\$632,153	\$184,907	\$7,600	\$0	\$0
9950	Dugger Ch Sch	\$1,164,762	\$226,714	\$125,600	\$0	\$0

			FY2016	1	FY2016 Career and	
		FY2016 Basic	Complexity	FY2016 Special	Technical	FY2016 Honors
Corp	Corp Name	Grant	- •	Education Grant	Education Grant	Grant
6470	Duneland School Corporation	\$29,017,215	\$2,725,177	\$3,318,300	\$534,450	\$167,600
9405	Early Career Academy	\$62,088	\$9,346	\$2,300	\$0	\$0
0255	East Allen County Schools	\$46,325,471	\$8,265,370	\$3,827,700	\$655,750	\$226,400
9595	East Chicago Lighthouse Charter	\$2,148,228	\$838,851	\$117,800	\$0	\$0
9555	East Chicago Urban Enterprise Acad	\$2,096,075	\$755,907	\$77,800	\$0	\$0
2725	East Gibson School Corporation	\$4,595,717	\$566,225	\$646,050	\$82,650	\$10,000
6060	East Noble School Corp	\$18,042,628	\$2,778,100	\$2,410,150	\$496,550	\$75,200
6510	East Porter County School Corp	\$12,233,722	\$769,958	\$1,249,700	\$312,450	\$70,000
8215	East Washington School Corp	\$7,293,989	\$1,269,113	\$792,300	\$208,250	\$29,400
2815	Eastbrook Community Sch Corp	\$7,676,499	\$1,001,886	\$685,700	\$195,450	\$49,400
2940	Eastern Greene Schools	\$6,115,867	\$1,063,265	\$581,350	\$111,450	\$22,000
3145	Eastern Hancock Co Com Sch Corp	\$5,910,730	\$616,980	\$811,500	\$227,650	\$36,400
3480	Eastern Howard School Corp	\$7,405,797	\$801,129	\$608,200	\$116,100	\$40,400
6620	Eastern Pulaski Com Sch Corp	\$6,308,091	\$886,207	\$586,450	\$132,150	\$32,400
4215	Edinburgh Community Sch Corp	\$4,428,081	\$998,141	\$527,950	\$96,250	\$13,000
2305	Elkhart Community Schools	\$63,585,870	\$15,257,536	\$6,084,450	\$1,126,000	\$187,800
5280	Elwood Community School Corp	\$7,436,841	\$1,817,392	\$839,350	\$240,150	\$21,400
5910	Eminence Community School Corp	\$1,825,373	\$291,446	\$308,000	\$78,800	\$8,000
7995	Evansville Vanderburgh Sch Corp	\$110,002,038	\$23,273,614	\$11,307,300	\$2,081,150	\$409,600
2155	Fairfield Community Schools	\$10,496,240	\$743,190	\$838,300	\$222,500	\$59,400
2395	Fayette County School Corp	\$17,029,831	\$3,983,479	\$1,677,150	\$628,050	\$80,400
0370	Flat Rock-Hawcreek School Corp	\$4,177,247	\$594,772	\$314,350	\$108,500	\$26,400
0235	Fort Wayne Community Schools	\$141,550,261	\$37,147,041	\$15,844,900	\$1,736,450	\$478,200
4225	Franklin Community School Corp	\$25,109,303	\$3,543,410	\$2,701,800	\$457,500	\$117,400
2475	Franklin County Com Sch Corp	\$12,419,040	\$2,016,900	\$1,145,450	\$241,400	\$68,800
5310	Franklin Township Com Sch Corp	\$44,668,232	\$5,500,298	\$5,550,250	\$661,750	\$196,600
5245	Frankton-Lapel Community Schs	\$15,082,296	\$1,772,435	\$1,407,850	\$197,100	\$68,600
7605	Fremont Community Schools	\$4,603,565	\$714,002	\$405,850	\$69,150	\$30,800
8525	Frontier School Corporation	\$3,543,955	\$300,719	\$410,500	\$129,900	\$17,000
1820	Garrett-Keyser-Butler Com	\$8,908,315	\$1,504,316	\$856,350	\$339,250	\$31,800
4690	Gary Community School Corp	\$32,807,211	\$12,069,585	\$3,753,550	\$299,000	\$27,000
9535	Gary Lighthouse Charter School	\$7,460,886	\$2,762,515	\$483,100	\$21,900	\$14,400
9885	Gary Middle College	\$812,818	\$248,596	\$23,000	\$0	\$0
9665	Geist Montessori Academy	\$1,768,252	\$154,639	\$280,400	\$0	\$0
2315	Goshen Community Schools	\$32,577,684	\$7,883,446	\$3,122,650	\$505,800	\$127,800
1010	Greater Clark County Schools	\$50,705,620	\$9,249,819	\$6,078,800	\$1,195,200	\$240,800

			FY2016]	FY2016 Career and	
		FY2016 Basic	Complexity	FY2016 Special	Technical	FY2016 Honors
Corp	Corp Name	Grant	•	Education Grant	Education Grant	Grant
2120	Greater Jasper Con Schs	\$15,886,950	\$1,411,690	\$1,460,350	\$500,950	\$125,400
6755	Greencastle Community Sch Corp	\$9,558,992	\$1,654,474	\$1,061,750	\$206,150	\$48,600
3125	Greenfield-Central Com Schools	\$22,339,381	\$2,731,953	\$2,947,900	\$447,550	\$141,000
1730	Greensburg Community Schools	\$10,999,794	\$1,993,472	\$1,219,050	\$276,650	\$44,800
4245	Greenwood Community Sch Corp	\$18,797,612	\$3,013,181	\$2,224,400	\$332,850	\$92,200
4700	Griffith Public Schools	\$11,764,340	\$1,946,931	\$989,250	\$276,600	\$45,600
7610	Hamilton Community Schools	\$1,862,626	\$239,303	\$215,000	\$51,300	\$6,000
3025	Hamilton Heights School Corp	\$11,203,044	\$1,129,258	\$1,297,800	\$237,200	\$63,000
3005	Hamilton Southeastern Schools	\$103,329,221	\$4,340,369	\$8,815,800	\$1,004,700	\$659,000
9705	Hammond Academy of Science & Tech	\$2,711,983	\$505,585	\$93,500	\$32,500	\$22,600
4580	Hanover Community School Corp	\$10,699,291	\$881,577	\$795,900	\$287,700	\$57,800
9650	Herron Charter	\$3,804,722	\$427,344	\$508,500	\$1,500	\$100,200
9865	Hoosier Acad Virtual Charter	\$16,696,571	\$2,723,562	\$1,914,600	\$0	\$4,000
9805	Hoosier Academy - Indianapolis	\$1,236,783	\$124,928	\$167,900	\$0	\$1,000
9655	Hope Academy	\$119,208	\$8,642	\$28,700	\$0	\$0
3625	Huntington Co Com Sch Corp	\$26,197,845	\$4,136,855	\$2,743,050	\$677,000	\$102,200
9850	Imagine Life Sciences Acad - West	\$2,304,688	\$803,458	\$210,600	\$0	\$0
9625	IN Acad for Sci Math Humanities	\$1,552,188	\$93,550	\$27,900	\$0	\$140,600
9490	Indiana College Preparatory School	\$1,490,100	\$613,263	\$119,300	\$0	\$0
9905	Indiana Connections Academy	\$17,304,531	\$3,138,762	\$2,689,000	\$0	\$28,800
9375	Indiana Math and Science Acad South	\$1,333,640	\$487,883	\$167,800	\$0	\$0
9785	Indiana Math and Science Academy	\$2,643,686	\$872,986	\$169,300	\$0	\$0
9895	Indiana Math Science Academy North	\$3,335,341	\$1,099,977	\$275,300	\$0	\$27,000
9890	Indiana Virtual School	\$7,139,069	\$2,120,113	\$362,700	\$0	\$2,000
9780	Indianapolis Acad of Excel -Chlng Fnd Aca	\$427,162	\$173,312	\$28,000	\$0	\$0
9770	Indianapolis Lighthouse East	\$1,060,455	\$500,053	\$175,100	\$0	\$0
9670	Indianapolis Metropolitan High School	\$1,296,387	\$557,851	\$218,400	\$113,050	\$3,800
5385	Indianapolis Public Schools	\$154,101,176	\$54,751,058	\$21,615,550	\$1,049,950	\$172,000
9575	Indpls Lighthouse Charter School	\$4,592,087	\$1,840,784	\$187,800	\$16,050	\$21,000
9735	Inspire Academy	\$881,643	\$277,445	\$82,900	\$0	\$0
9330	Irvington Community School	\$5,128,428	\$1,036,413	\$460,400	\$0	\$25,800
6900	Jac-Cen-Del Community Sch Corp	\$4,259,203	\$643,245	\$466,200	\$95,650	\$18,400
3945	Jay School Corp	\$17,079,030	\$3,091,624	\$2,742,800	\$1,164,850	\$81,200
4015	Jennings County Schools	\$21,648,222	\$4,663,848	\$2,590,600	\$546,200	\$84,600
7150	John Glenn School Corporation	\$9,367,763	\$1,379,873	\$721,900	\$176,350	\$49,800
9495	Joshua Academy	\$1,120,059	\$417,380	\$28,700	\$0	\$0

			FY2016	1	FY2016 Career and	
		FY2016 Basic	Complexity	FY2016 Special	Technical	FY2016 Honors
Corp	Corp Name	Grant		Education Grant	Education Grant	Grant
3785	Kankakee Valley School Corp	\$17,002,041	\$2,118,666	\$1,932,800	\$569,400	\$83,000
7525	Knox Community School Corp	\$9,372,729	\$2,019,241	\$664,150	\$459,100	\$33,800
3500	Kokomo School Corporation	\$29,502,639	\$7,586,936	\$3,522,100	\$888,100	\$100,600
7855	Lafayette School Corporation	\$36,154,793	\$8,764,280	\$5,494,550	\$587,000	\$92,600
4615	Lake Central School Corp	\$46,801,756	\$3,014,647	\$4,246,250	\$796,100	\$273,600
4650	Lake Ridge Schools	\$9,621,080	\$3,546,027	\$917,650	\$1,209,350	\$21,600
4680	Lake Station Community Schools	\$7,000,987	\$2,090,528	\$668,500	\$118,650	\$18,400
4535	Lakeland School Corporation	\$10,450,568	\$1,835,950	\$1,162,050	\$431,500	\$50,200
3160	Lanesville Community School Corp	\$3,608,774	\$209,130	\$273,500	\$159,300	\$28,000
4945	LaPorte Community School Corp	\$30,773,049	\$5,717,455	\$3,025,900	\$531,400	\$135,200
1620	Lawrenceburg Com School Corp	\$9,911,649	\$1,609,690	\$981,750	\$162,600	\$63,200
0665	Lebanon Community School Corp	\$17,469,882	\$2,595,404	\$2,433,750	\$498,950	\$75,200
1895	Liberty-Perry Com School Corp	\$5,826,292	\$1,008,416	\$482,550	\$82,450	\$39,000
2950	Linton-Stockton School Corp	\$7,053,488	\$1,276,316	\$461,150	\$165,950	\$14,000
0875	Logansport Community Sch Corp	\$20,428,774	\$4,247,556	\$1,753,600	\$847,800	\$63,800
5525	Loogootee Community Sch Corp	\$4,205,808	\$573,139	\$448,400	\$50,650	\$32,400
8445	M S D Bluffton-Harrison	\$7,768,189	\$1,228,835	\$738,150	\$193,050	\$45,400
6460	M S D Boone Township	\$5,970,335	\$630,328	\$695,450	\$120,700	\$22,400
5300	M S D Decatur Township	\$30,479,996	\$6,654,298	\$3,357,300	\$449,900	\$96,600
5330	M S D Lawrence Township	\$75,810,378	\$16,039,535	\$8,425,250	\$2,073,450	\$329,400
5925	M S D Martinsville Schools	\$23,935,974	\$4,114,269	\$2,504,800	\$693,750	\$93,400
6590	M S D Mount Vernon	\$10,178,625	\$1,438,553	\$1,377,150	\$214,150	\$51,000
6600	M S D North Posey Co Schools	\$7,033,917	\$709,509	\$877,650	\$197,350	\$47,800
4860	M S D of New Durham Township	\$4,799,364	\$614,573	\$388,800	\$140,250	\$22,200
5340	M S D Perry Township	\$75,580,853	\$16,086,533	\$8,535,650	\$800,000	\$286,600
5350	M S D Pike Township	\$55,466,490	\$12,389,786	\$5,278,600	\$961,700	\$150,800
2960	M S D Shakamak Schools	\$4,107,709	\$798,684	\$254,950	\$85,250	\$19,200
0125	M S D Southwest Allen County Schools	\$34,937,878	\$1,703,213	\$2,635,250	\$604,050	\$261,000
7615	M S D Steuben County	\$13,793,409	\$2,134,493	\$1,425,650	\$219,150	\$65,800
8050	M S D Wabash County Schools	\$10,713,820	\$1,522,454	\$1,149,250	\$359,350	\$52,800
8115	M S D Warren County	\$5,751,786	\$818,961	\$588,700	\$186,650	\$32,800
5360	M S D Warren Township	\$59,705,824	\$16,532,515	\$7,632,900	\$1,635,700	\$159,800
5370	M S D Washington Township	\$55,438,550	\$11,332,144	\$6,924,400	\$822,300	\$300,400
5375	M S D Wayne Township	\$79,199,659	\$22,458,931	\$9,053,250	\$1,855,650	\$337,600
5615	Maconaquah School Corp	\$11,272,607	\$2,183,077	\$1,092,300	\$200,800	\$28,800
3995	Madison Consolidated Schools	\$13,816,306	\$2,538,840	\$1,587,700	\$428,400	\$90,000

			FY2016	,	FY2016 Career and	
		FY2016 Basic	Complexity	FY2016 Special	Technical	FY2016 Honors
Corp	Corp Name	Grant	- •	Education Grant	Education Grant	Grant
2825	Madison-Grant United Sch Corp	\$6,171,498	\$992,732	\$587,250	\$142,500	\$39,400
8045	Manchester Community Schools	\$7,768,388	\$1,298,714	\$713,450	\$251,950	\$36,000
9915	Marion Academy	\$913,928	\$320,988	\$242,100	\$0	\$0
2865	Marion Community Schools	\$17,740,550	\$5,237,872	\$1,966,400	\$573,350	\$80,000
9955	Mays Community Academy	\$568,722	\$76,423	\$52,400	\$0	\$0
3640	Medora Community School Corp	\$1,100,191	\$272,571	\$117,550	\$12,300	\$2,400
4600	Merrillville Community School	\$33,218,104	\$7,058,396	\$3,186,050	\$697,500	\$106,400
4925	Michigan City Area Schools	\$27,708,410	\$7,968,330	\$3,653,200	\$592,200	\$96,600
2275	Middlebury Community Schools	\$22,559,021	\$1,988,709	\$1,685,750	\$374,750	\$103,400
6910	Milan Community Schools	\$5,586,633	\$802,903	\$574,300	\$183,300	\$35,400
3335	Mill Creek Community Sch Corp	\$7,522,522	\$815,861	\$713,350	\$149,350	\$55,000
2855	Mississinewa Community School Corp	\$12,040,009	\$2,682,665	\$1,352,150	\$196,850	\$54,200
5085	Mitchell Community Schools	\$8,128,496	\$1,545,052	\$1,088,600	\$66,450	\$41,800
6820	Monroe Central School Corp	\$5,063,857	\$914,869	\$487,000	\$110,300	\$22,200
5740	Monroe County Com Sch Corp	\$53,464,789	\$6,947,839	\$5,905,450	\$815,600	\$375,200
5900	Monroe-Gregg School District	\$7,457,951	\$863,873	\$776,000	\$175,550	\$24,000
5930	Mooresville Con School Corp	\$22,155,304	\$3,064,275	\$2,116,450	\$596,150	\$92,200
3135	Mt Vernon Community Sch Corp	\$18,444,955	\$1,484,806	\$2,000,300	\$146,400	\$98,000
1970	Muncie Community Schools	\$28,870,688	\$8,797,393	\$3,999,800	\$417,250	\$81,200
9730	Neighbors New Vista High School	\$960,443	\$214,621	\$131,400	\$0	\$0
8305	Nettle Creek School Corp	\$5,500,058	\$793,162	\$580,000	\$129,900	\$26,000
2400	New Albany-Floyd Co Con Sch	\$56,289,024	\$8,663,093	\$6,502,450	\$1,182,450	\$329,000
3445	New Castle Community Sch Corp	\$16,425,870	\$3,677,185	\$1,960,850	\$390,100	\$69,000
9340	New Community School	\$1,028,169	\$175,138	\$100,500	\$0	\$0
4805	New Prairie United School Corp	\$14,756,957	\$1,860,678	\$1,410,450	\$415,450	\$74,400
9930	Nexus Academy of Indianapolis	\$640,744	\$123,817	\$94,800	\$0	\$1,000
4255	Nineveh-Hensley-Jackson United	\$8,895,898	\$980,429	\$812,050	\$252,250	\$36,400
3070	Noblesville Schools	\$49,930,768	\$3,928,216	\$5,509,400	\$671,950	\$255,200
0025	North Adams Community Schools	\$8,848,711	\$1,444,512	\$948,650	\$338,950	\$81,000
6375	North Central Parke Con Sch Corp	\$6,151,630	\$1,168,859	\$772,700	\$271,150	\$31,200
1375	North Daviess Com Schools	\$5,798,973	\$799,609	\$541,300	\$156,950	\$20,000
2735	North Gibson School Corp	\$10,128,086	\$1,807,049	\$1,802,150	\$116,300	\$38,000
3180	North Harrison Com School Corp	\$10,865,164	\$1,624,875	\$1,284,350	\$317,150	\$45,800
7515	North Judson-San Pierre Sch Corp	\$5,211,873	\$967,477	\$602,000	\$125,550	\$14,000
4315	North Knox School Corp	\$6,488,412	\$1,171,315	\$504,300	\$114,350	\$40,400
5075	North Lawrence Com Schools	\$24,522,948	\$4,130,737	\$3,115,400	\$614,500	\$122,800

			FY2016	1	FY2016 Career and	
		FY2016 Basic	Complexity	FY2016 Special	Technical	FY2016 Honors
Corp	Corp Name	Grant		Education Grant	Education Grant	Grant
5620	North Miami Community Schools	\$4,512,520	\$584,501	\$486,600	\$121,500	\$21,400
5835	North Montgomery Com Sch Corp	\$9,315,733	\$1,155,624	\$1,167,600	\$248,100	\$62,000
5945	North Newton School Corp	\$6,680,616	\$1,015,502	\$634,900	\$174,400	\$29,800
6715	North Putnam Community Schools	\$7,105,294	\$1,124,473	\$983,300	\$235,300	\$36,800
7385	North Spencer County Sch Corp	\$9,420,686	\$816,586	\$995,550	\$232,550	\$55,000
8010	North Vermillion Com Sch Corp	\$3,720,283	\$611,244	\$340,100	\$163,350	\$16,000
3295	North West Hendricks Schools	\$9,367,762	\$607,348	\$847,950	\$222,550	\$68,400
8515	North White School Corp	\$4,202,082	\$891,710	\$372,750	\$74,500	\$17,000
2040	Northeast Dubois Co Sch Corp	\$4,333,708	\$375,646	\$735,850	\$143,950	\$39,000
7645	Northeast School Corp	\$4,559,707	\$843,321	\$410,600	\$152,900	\$23,800
8375	Northeastern Wayne Schools	\$6,295,673	\$840,238	\$591,100	\$129,500	\$41,400
8435	Northern Wells Com Schools	\$11,859,085	\$1,143,744	\$1,104,750	\$253,800	\$58,000
0225	Northwest Allen County Schools	\$35,305,237	\$1,740,952	\$2,749,550	\$727,200	\$216,400
7350	Northwestern Con School Corp	\$7,008,438	\$845,767	\$699,450	\$193,100	\$49,200
3470	Northwestern School Corp	\$8,724,536	\$859,825	\$667,100	\$100,400	\$77,000
5625	Oak Hill United School Corp	\$8,323,476	\$1,116,723	\$732,950	\$142,050	\$42,400
9640	Options Charter Sch - Noblesville	\$1,025,686	\$162,036	\$367,900	\$0	\$0
9325	Options Charter School - Carmel	\$923,862	\$128,883	\$267,700	\$0	\$0
7495	Oregon-Davis School Corp	\$2,992,618	\$559,373	\$245,750	\$139,200	\$11,800
6145	Orleans Community Schools	\$4,060,523	\$719,343	\$395,150	\$100,950	\$25,200
6155	Paoli Community School Corp	\$7,222,019	\$1,495,017	\$885,800	\$284,550	\$48,600
9680	Paramount School of Excellence Inc	\$3,137,902	\$1,203,698	\$302,500	\$0	\$0
7175	Penn-Harris-Madison Sch Corp	\$53,030,076	\$4,730,748	\$4,993,550	\$1,516,050	\$398,800
6325	Perry Central Com Schools Corp	\$5,863,544	\$740,965	\$594,500	\$277,150	\$40,000
5635	Peru Community Schools	\$10,302,006	\$2,430,025	\$1,048,300	\$352,150	\$48,200
9925	Phalen Ldrshp Acad - IN Inc	\$1,559,638	\$542,187	\$47,400	\$0	\$0
6445	Pike County School Corp	\$9,183,983	\$1,399,897	\$1,294,100	\$325,300	\$37,400
0775	Pioneer Regional School Corp	\$4,564,822	\$608,591	\$314,350	\$24,300	\$19,000
3330	Plainfield Community Sch Corp	\$25,960,026	\$2,558,424	\$2,662,700	\$484,700	\$186,800
5485	Plymouth Community School Corp	\$18,109,856	\$3,190,427	\$1,548,050	\$745,450	\$67,400
6550	Portage Township Schools	\$38,434,647	\$7,084,216	\$4,299,100	\$918,350	\$170,600
6520	Porter Township School Corp	\$6,896,680	\$455,386	\$792,650	\$139,150	\$30,000
4515	Prairie Heights Com Sch Corp	\$6,380,112	\$869,876	\$826,200	\$236,600	\$35,800
6825	Randolph Central School Corp	\$7,495,204	\$1,481,536	\$785,600	\$112,050	\$27,800
6835	Randolph Eastern School Corp	\$4,293,972	\$967,609	\$354,000	\$106,000	\$16,000
6805	Randolph Southern School Corp	\$2,525,720	\$443,717	\$206,450	\$38,600	\$10,400

			FY2016	1	FY2016 Career and	
		FY2016 Basic	Complexity	FY2016 Special	Technical	FY2016 Honors
Corp	Corp Name	Grant	•	Education Grant	Education Grant	Grant
9690	Renaissance Academy Charter	\$1,229,333	\$108,546	\$62,400	\$0	\$0
3815	Rensselaer Central School Corp	\$7,800,947	\$1,270,186	\$974,450	\$190,700	\$58,400
5705	Richland-Bean Blossom C S C	\$13,778,458	\$1,766,317	\$1,657,150	\$163,050	\$69,400
8385	Richmond Community Schools	\$23,952,215	\$6,906,599	\$3,506,950	\$551,700	\$87,600
6080	Rising Sun-Ohio Co Com	\$3,752,569	\$468,410	\$335,550	\$59,700	\$21,000
4590	River Forest Community Sch Corp	\$7,445,533	\$2,181,960	\$622,000	\$76,250	\$7,000
2645	Rochester Community Sch Corp	\$8,948,175	\$1,572,011	\$909,500	\$263,300	\$51,800
9875	Rock Creek Community Academy	\$2,426,380	\$175,210	\$357,700	\$11,250	\$12,800
1180	Rossville Con School District	\$5,024,121	\$408,323	\$312,150	\$137,500	\$43,000
9465	Rural Community Schools Inc	\$745,051	\$161,192	\$248,800	\$0	\$0
6995	Rush County Schools	\$10,870,926	\$1,771,587	\$1,033,250	\$273,500	\$50,800
8205	Salem Community Schools	\$9,737,505	\$1,772,238	\$1,277,550	\$167,100	\$49,600
4670	School City of East Chicago	\$22,095,700	\$9,442,875	\$3,023,500	\$404,600	\$24,800
4710	School City of Hammond	\$64,921,174	\$22,021,702	\$6,850,650	\$805,450	\$155,200
4730	School City of Hobart	\$20,166,367	\$3,047,001	\$1,882,350	\$655,450	\$90,000
7200	School City of Mishawaka	\$24,718,276	\$5,523,168	\$3,409,650	\$737,250	\$71,400
4720	School Town of Highland	\$15,660,952	\$1,863,549	\$1,292,450	\$333,500	\$90,200
4740	School Town of Munster	\$19,370,207	\$1,107,538	\$1,577,750	\$285,700	\$212,400
5400	School Town of Speedway	\$8,453,834	\$1,731,002	\$1,107,650	\$123,650	\$37,800
7230	Scott County School District 1	\$5,945,500	\$1,556,938	\$754,050	\$68,100	\$33,000
7255	Scott County School District 2	\$13,023,475	\$2,502,017	\$1,554,250	\$350,450	\$46,400
9485	SE Neighborhood Sch of Excellence	\$2,451,215	\$968,178	\$135,000	\$0	\$0
3675	Seymour Community Schools	\$22,724,026	\$4,083,142	\$2,642,650	\$457,800	\$104,600
7285	Shelby Eastern Schools	\$6,039,873	\$776,404	\$588,500	\$98,300	\$39,400
7365	Shelbyville Central Schools	\$19,154,391	\$3,585,692	\$2,187,750	\$514,800	\$96,600
3435	Shenandoah School Corporation	\$6,936,416	\$972,523	\$637,650	\$239,600	\$33,200
3055	Sheridan Community Schools	\$5,150,779	\$621,588	\$616,100	\$77,300	\$28,400
5520	Shoals Community School Corp	\$2,874,521	\$617,292	\$417,600	\$37,650	\$12,000
9315	Signature School Inc	\$1,713,616	\$362,557	\$2,300	\$0	\$73,400
9760	Smith Academy for Excellence	\$442,063	\$141,597	\$39,600	\$0	\$0
8625	Smith-Green Community Schools	\$5,905,465	\$528,900	\$496,350	\$187,300	\$26,000
0035	South Adams Schools	\$6,120,114	\$924,288	\$621,400	\$163,150	\$27,400
7205	South Bend Community Sch Corp	\$87,169,807	\$24,149,564	\$12,071,100	\$1,751,900	\$304,200
4940	South Central Com School Corp	\$4,549,772	\$428,890	\$433,050	\$134,900	\$29,000
1600	South Dearborn Com School Corp	\$12,760,223	\$2,118,012	\$1,427,300	\$339,650	\$41,200
2765	South Gibson School Corp	\$9,642,288	\$811,412	\$1,093,300	\$189,000	\$58,000

			FY2016	1	FY2016 Career and	
		FY2016 Basic	Complexity	FY2016 Special	Technical	FY2016 Honors
Corp	Corp Name	Grant		Education Grant	Education Grant	Grant
3190	South Harrison Com Schools	\$14,994,082	\$2,359,266	\$1,620,000	\$457,150	\$59,200
3415	South Henry School Corp	\$3,946,282	\$638,119	\$368,100	\$181,550	\$21,400
4325	South Knox School Corp	\$6,039,872	\$589,298	\$414,400	\$145,700	\$41,800
5255	South Madison Com Sch Corp	\$22,632,136	\$2,543,620	\$2,646,400	\$305,250	\$105,400
5845	South Montgomery Com Sch Corp	\$8,302,341	\$1,119,137	\$928,300	\$292,050	\$35,800
5995	South Newton School Corp	\$4,460,366	\$918,941	\$533,700	\$165,700	\$20,400
6705	South Putnam Community Schools	\$5,659,897	\$844,837	\$681,650	\$149,700	\$30,200
6865	South Ripley Com Sch Corp	\$5,841,391	\$1,046,323	\$630,800	\$216,100	\$33,800
7445	South Spencer County Sch Corp	\$6,062,447	\$959,006	\$698,950	\$238,950	\$28,000
8020	South Vermillion Com Sch Corp	\$8,426,516	\$1,501,080	\$1,001,950	\$289,700	\$49,400
2100	Southeast Dubois Co Sch Corp	\$6,329,573	\$436,609	\$601,550	\$220,000	\$53,400
2455	Southeast Fountain School Corp	\$5,416,514	\$946,620	\$474,200	\$165,850	\$27,400
0815	Southeastern School Corp	\$6,894,196	\$847,957	\$491,150	\$149,050	\$29,800
3115	Southern Hancock Co Com Sch Corp	\$16,645,659	\$1,073,372	\$1,553,150	\$330,000	\$114,400
8425	Southern Wells Com Schools	\$4,162,346	\$472,188	\$274,300	\$104,750	\$26,400
2110	Southwest Dubois Co Sch Corp	\$8,645,064	\$1,234,554	\$835,950	\$168,050	\$46,000
6260	Southwest Parke Com Sch Corp	\$4,927,264	\$1,069,128	\$531,550	\$265,250	\$22,600
7715	Southwest School Corp	\$8,632,646	\$1,563,870	\$756,450	\$288,650	\$38,400
7360	Southwestern Con Sch Shelby Co	\$3,039,804	\$381,784	\$252,250	\$70,000	\$12,000
4000	Southwestern-Jefferson Co Con	\$6,802,307	\$1,386,153	\$775,900	\$143,150	\$37,800
6195	Spencer-Owen Community Schools	\$12,397,235	\$2,322,503	\$1,731,600	\$495,300	\$62,000
6160	Springs Valley Com School Corp	\$4,356,060	\$754,869	\$404,850	\$99,800	\$20,400
9960	Success Academy Primary School	\$2,155,679	\$803,295	\$138,700	\$0	\$0
1560	Sunman-Dearborn Com Sch Corp	\$19,127,917	\$1,464,535	\$1,757,950	\$554,500	\$139,400
7775	Switzerland County School Corp	\$7,467,885	\$1,423,168	\$996,350	\$203,550	\$18,600
3460	Taylor Community School Corp	\$5,935,566	\$1,184,926	\$714,650	\$99,950	\$26,800
6350	Tell City-Troy Twp School Corp	\$7,275,414	\$1,197,902	\$928,650	\$208,450	\$19,000
9460	Thea Bowman Leadership Academy	\$6,282,371	\$2,035,697	\$336,700	\$7,950	\$23,000
9740	Thurgood Marshall Leadership Academy	\$620,875	\$267,302	\$26,900	\$0	\$0
9350	Timothy L Johnson Academy	\$1,432,980	\$677,124	\$59,200	\$0	\$0
9940	Tindley Collegiate Academy	\$1,549,704	\$353,131	\$105,600	\$0	\$0
9425	Tindley Genesis Academy	\$740,083	\$297,048	\$28,600	\$0	\$0
9745	Tindley Preparatory Academy	\$1,043,071	\$241,423	\$95,800	\$0	\$0
9945	Tindley Renaissance Academy	\$1,996,734	\$534,242	\$68,600	\$0	\$0
9430	Tindley Summit Academy	\$1,445,398	\$414,343	\$45,400	\$0	\$0
7865	Tippecanoe School Corp	\$64,259,420	\$7,673,483	\$7,442,850	\$908,650	\$257,800

			FY2016]	FY2016 Career and	
		FY2016 Basic	Complexity	FY2016 Special	Technical	FY2016 Honors
Corp	Corp Name	Grant		Education Grant	Education Grant	Grant
4445	Tippecanoe Valley School Corp	\$9,359,864	\$1,710,083	\$1,139,750	\$238,600	\$35,800
7945	Tipton Community School Corp	\$8,468,735	\$1,155,836	\$705,450	\$247,100	\$38,400
7935	Tri-Central Community Schools	\$4,019,445	\$536,447	\$387,000	\$69,700	\$21,400
8535	Tri-County School Corp	\$3,706,723	\$484,208	\$477,850	\$141,200	\$24,400
4645	Tri-Creek School Corp	\$16,473,105	\$1,371,211	\$1,218,700	\$866,950	\$113,200
5495	Triton School Corporation	\$4,539,838	\$609,730	\$307,350	\$133,600	\$28,200
4915	Tri-Township Cons School Corp	\$1,954,515	\$244,104	\$191,600	\$44,450	\$4,000
8565	Twin Lakes School Corp	\$11,856,230	\$1,836,367	\$851,650	\$415,750	\$46,400
7950	Union Co-Clg Corner Joint Sch Dist	\$7,105,294	\$1,130,968	\$641,050	\$157,400	\$38,800
6795	Union School Corporation	\$1,219,399	\$245,915	\$166,450	\$40,800	\$10,200
6530	Union Township School Corp	\$7,457,951	\$561,066	\$729,550	\$154,650	\$52,000
7215	Union-North United School Corp	\$5,476,118	\$876,642	\$491,650	\$118,550	\$31,400
6560	Valparaiso Community Schools	\$30,587,954	\$3,179,928	\$3,335,000	\$364,400	\$278,200
9360	Veritas Academy	\$653,161	\$184,714	\$50,800	\$0	\$0
8030	Vigo County School Corp	\$73,512,793	\$14,975,031	\$8,864,950	\$2,187,200	\$351,000
4335	Vincennes Community Sch Corp	\$13,033,408	\$2,871,049	\$1,358,950	\$108,250	\$53,200
9935	Vision Academy	\$1,770,736	\$703,260	\$153,000	\$0	\$0
8060	Wabash City Schools	\$6,935,174	\$1,419,079	\$951,250	\$222,200	\$29,200
2285	Wa-Nee Community Schools	\$14,957,823	\$1,542,429	\$1,444,750	\$349,350	\$78,200
8130	Warrick County School Corp	\$50,278,408	\$5,068,027	\$5,844,200	\$651,700	\$234,800
4415	Warsaw Community Schools	\$34,881,329	\$5,405,096	\$3,773,600	\$1,197,750	\$177,800
1405	Washington Com Schools	\$12,685,023	\$2,842,421	\$1,687,850	\$256,800	\$48,200
4345	Wawasee Community School Corp	\$15,517,852	\$2,186,589	\$1,813,750	\$519,700	\$89,200
1885	Wes-Del Community Schools	\$4,254,236	\$685,526	\$362,800	\$63,300	\$24,400
6630	West Central School Corp	\$4,067,874	\$706,067	\$436,150	\$193,800	\$23,400
0940	West Clark Community Schools	\$23,322,300	\$2,516,339	\$2,363,450	\$567,050	\$152,200
7875	West Lafayette Com School Corp	\$10,834,269	\$510,652	\$1,006,700	\$83,350	\$111,400
6065	West Noble School Corporation	\$11,963,616	\$2,744,647	\$902,600	\$279,250	\$51,400
8220	West Washington School Corp	\$3,958,907	\$757,414	\$464,400	\$175,900	\$10,800
0615	Western Boone Co Com Sch Dist	\$8,279,989	\$978,862	\$809,950	\$199,950	\$65,600
3490	Western School Corp	\$13,115,364	\$1,396,639	\$1,022,000	\$124,750	\$91,800
8355	Western Wayne Schools	\$4,857,726	\$890,253	\$473,300	\$196,850	\$26,600
3030	Westfield-Washington Schools	\$35,559,175	\$1,790,917	\$3,870,650	\$722,250	\$210,400
4525	Westview School Corporation	\$11,170,784	\$1,294,726	\$1,038,000	\$133,100	\$34,400
2980	White River Valley Sch Dist	\$3,889,985	\$724,713	\$280,550	\$127,900	\$15,000
4760	Whiting School City	\$5,518,158	\$1,200,052	\$502,800	\$180,900	\$23,800

			FY2016]	FY2016 Career and	
		FY2016 Basic	Complexity	FY2016 Special	Technical	FY2016 Honors
Corp	Corp Name	Grant	Grant	Education Grant	Education Grant	Grant
4455	Whitko Community School Corp	\$7,418,215	\$1,054,665	\$1,115,950	\$177,000	\$55,200
8665	Whitley Co Cons Schools	\$17,118,766	\$1,881,893	\$1,888,750	\$793,100	\$82,800
9845	Xavier School of Excellence	\$1,184,630	\$380,365	\$133,800	\$0	\$0
1910	Yorktown Community Schools	\$12,275,941	\$1,425,388	\$799,000	\$175,150	\$105,000
0630	Zionsville Community Schools	\$31,873,040	\$505,978	\$3,176,050	\$119,850	\$267,800
	Total	\$5,074,826,228	\$891,554,291	\$544,217,100	\$105,821,750	\$24,234,800

			TV-001		TWOOLE C	
		EW0015 D	FY2017	EW9017 C	FY2017 Career	EX20015 II
Comm	Corp Name	FY2017 Basic	Complexity	FY2017 Special Education Grant	and Technical	FY2017 Honors
Corp	21st Century Charter Sch of Gary \$	Grant 4,556,304.00	\$2,145,528	\$257,200	\$0	Grant \$6,600
$9545 \\ 9970$	Ace Preparatory Academy \$	4,556,304.00	\$2,145,528 \$46,107	\$2,300	\$0 \$0	\$6,600
9970 0015	Adams Central Community Schools \$	6,346,262.00	\$438,776	\$524,000	\$148,950	\$53,000
	Adams Central Community Schools \$ Alexandria Com School Corp \$, ,		' '		
5265	* ·	7,771,004.00	\$1,421,569	\$906,250	\$95,700	\$52,200
5275	Anderson Community School Corp \$	34,397,424.00	\$11,232,977	\$5,405,250	\$905,700	\$82,200
9790	Anderson Preparatory Academy \$	4,118,736.00	\$917,892	\$402,700	\$0	\$21,800
9615	Andrew J Brown Academy \$	3,294,480.00	\$1,249,558	\$144,000	\$0	\$0
5470	Argos Community Schools \$	2,949,004.00	\$366,753	\$324,200	\$115,100	\$10,000
9685	Aspire Charter Academy \$	3,531,072.00	\$1,510,970	\$225,600	\$0	\$0
2435	Attica Consolidated Sch Corp \$	3,429,312.00	\$572,948	\$360,800	\$120,350	\$18,000
3315	Avon Community School Corp \$	47,735,616.00	\$3,419,927	\$4,448,050	\$1,031,500	\$369,400
9645	Avondale Meadows Academy \$	2,292,144.00	\$703,892	\$166,000	\$0	\$0
1315	Barr-Reeve Com Schools Inc \$	4,225,584.00	\$233,371	\$212,900	\$88,250	\$30,000
0365	Bartholomew Con School Corp \$	57,118,499.00	\$7,290,355	\$4,797,950	\$1,606,550	\$377,800
6895	Batesville Community Sch Corp \$	10,809,456.00	\$924,795	\$1,017,650	\$234,450	\$110,800
2260	Baugo Community Schools \$	9,639,216.00	\$1,204,144	\$689,650	\$233,550	\$48,200
5380	Beech Grove City Schools \$	16,146,082.00	\$3,774,591	\$1,859,150	\$849,150	\$42,400
0395	Benton Community School Corp \$	9,389,904.00	\$1,353,269	\$1,398,050	\$215,800	\$49,200
0515	Blackford County Schools \$	8,644,512.00	\$1,730,466	\$841,450	\$215,500	\$48,200
2920	Bloomfield School District \$	4,213,169.00	\$655,550	\$335,700	\$95,650	\$32,400
9835	Bloomington Project School \$	1,414,464.00	\$121,800	\$244,600	\$0	\$0
3405	Blue River Valley Schools \$	3,174,912.00	\$450,940	\$189,850	\$100,750	\$8,400
5480	Bremen Public Schools \$	7,535,887.00	\$697,144	\$712,500	\$228,900	\$33,000
0670	Brown County School Corporation \$	9,529,976.00	\$1,531,876	\$1,628,100	\$192,250	\$32,800
3305	Brownsburg Community Sch Corp \$	42,729,024.00	\$2,671,908	\$3,814,600	\$882,300	\$351,400
3695	Brownstown Cnt Com Sch Corp \$	8,037,106.00	\$1,077,807	\$718,300	\$251,350	\$61,000
9620	Burris Laboratory School \$	3,253,776.00	\$208,669	\$277,200	\$0	\$21,000
3455	C A Beard Memorial School Corp \$	5,721,456.00	\$966,643	\$689,050	\$159,950	\$44,800
9725	Canaan Community Academy \$	445,200.00	\$71,997	\$102,350	\$0	\$0
6340	Cannelton City Schools \$	1,236,384.00	\$383,034	\$203,700	\$3,300	\$5,000
9880	Career Academy at South Bend \$	1,353,993.00	\$293,554	\$298,900	\$215,350	\$7,400
9965	Career Academy Middle School \$	2,047,920.00	\$536,589	\$299,200	\$0	\$0
3060	Carmel Clay Schools \$	81,095,138.00	\$2,103,884	\$7,330,100	\$1,108,250	\$697,200
9755	Carpe Diem - Meridian Campus \$	648,720.00	\$169,749	\$169,400	\$0	\$1,000
9710	Carpe Diem Northwest \$	786,096.00	\$367,378	\$110,600	\$0 \$0	\$0
9630	Carpe Diem Shadeland \$	302,736.00	\$112,908	\$61,100	\$0 \$0	\$0
0750	Carroll Consolidated Sch Corp \$	5,685,840.00	\$764,069	\$367,700	\$149,950	\$19,400
2650	Caston School Corporation \$	3,525,984.00	\$415,702	\$182,700	\$96,250	\$10,000
2000	Caston School Corporation w	5,525,501.00	ψ110,102	Ψ±02,100	φυ0,200	Ψ10,000

			FY2017		FY2017 Career	
		FY2017 Basic	Complexity	FY2017 Special	and Technical	FY2017 Honors
Corp	Corp Name	Grant		Education Grant		Grant
4205	Center Grove Com Sch Corp \$	41,011,824.00	\$2,250,733	\$4,402,250	\$890,300	\$224,000
8360	Centerville-Abington Com Schs \$	8,568,192.00	\$1,125,181	\$605,400	\$137,350	\$51,200
6055	Central Noble Com School Corp \$	6,159,024.00	\$595,045	\$634,850	\$147,550	\$35,400
9445	Charles A Tindley Accelerated Schl \$	1,389,024.00	\$243,565	\$73,100	\$0	\$22,400
9310	Charter School of the Dunes \$	2,383,728.00	\$872,117	\$175,700	\$0	\$0
9380	Christel House Academy South \$	3,602,304.00	\$1,063,381	\$228,800	\$59,300	\$12,800
9395	Christel House Academy West \$	1,338,144.00	\$484,367	\$47,200	\$0	\$0
4145	Clark-Pleasant Com School Corp \$	32,675,594.00	\$4,009,183	\$3,062,200	\$647,650	\$140,200
1000	Clarksville Com School Corp \$	7,014,800.00	\$1,567,203	\$906,850	\$111,000	\$28,400
1125	Clay Community Schools \$	21,050,583.00	\$3,903,543	\$2,384,200	\$374,050	\$67,000
1150	Clinton Central School Corp \$	4,747,104.00	\$634,627	\$309,250	\$120,750	\$0
1160	Clinton Prairie School Corp \$	5,998,752.00	\$842,006	\$517,500	\$81,800	\$16,400
6750	Cloverdale Community Schools \$	5,935,152.00	\$1,221,956	\$595,050	\$218,550	\$32,600
9320	Community Montessori Inc \$	2,757,696.00	\$234,014	\$487,800	\$0	\$10,000
1170	Community Schools of Frankfort \$	15,829,022.00	\$3,688,368	\$1,296,250	\$367,800	\$47,200
2270	Concord Community Schools \$	27,212,862.00	\$4,438,671	\$2,456,800	\$652,100	\$110,600
2440	Covington Community Sch Corp \$	4,507,968.00	\$562,832	\$403,800	\$129,250	\$32,400
1900	Cowan Community School Corp \$	4,044,960.00	\$485,896	\$277,600	\$61,300	\$13,000
1300	Crawford Co Com School Corp \$	7,506,988.00	\$1,420,264	\$984,550	\$160,650	\$25,800
5855	Crawfordsville Com Schools \$	12,239,336.00	\$2,544,594	\$1,493,900	\$173,500	\$59,400
3710	Crothersville Community Schools \$	2,365,920.00	\$364,341	\$245,800	\$56,750	\$11,000
4660	Crown Point Community Sch Corp \$	42,415,146.00	\$3,118,363	\$3,375,100	\$739,350	\$267,400
5455	Culver Community Schools Corp \$	3,928,750.00	\$758,593	\$367,100	\$141,650	\$13,800
1940	Daleville Community Schools \$	4,775,088.00	\$601,166	\$250,800	\$35,850	\$28,200
9920	Damar Charter Academy \$	839,520.00	\$309,136	\$1,102,300	\$0	\$0
3325	Danville Community School Corp \$	12,564,308.00	\$1,058,310	\$1,218,900	\$260,250	\$78,000
1655	Decatur County Com Schools \$	10,015,728.00	\$1,429,525	\$1,099,100	\$335,000	\$67,800
1835	DeKalb Co Ctl United Sch Dist \$	18,263,376.00	\$2,143,040	\$1,933,300	\$370,450	\$87,800
1805	DeKalb Co Eastern Com Sch Dist \$	7,051,968.00	\$1,025,640	\$735,900	\$137,450	\$39,200
1875	Delaware Community School Corp \$	13,381,440.00	\$1,767,518	\$1,145,600	\$222,550	\$72,200
0755	Delphi Community School Corp \$	7,198,044.00	\$973,292	\$490,200	\$305,650	\$48,400
9870	Discovery Charter School \$	2,605,056.00	\$172,682	\$149,500	\$0	\$0
9795	Dr Robert H Faulkner Academy \$	590,208.00	\$180,097	\$13,200	\$0	\$0
9950	Dugger Ch Sch \$	1,582,368.00	\$304,985	\$134,300	\$0	\$3,000
6470	Duneland School Corporation \$	29,680,848.00	\$2,712,695	\$3,353,700	\$594,450	\$169,000
9405	Early Career Academy \$	8,480.00	\$1,264	\$383	\$0	\$0
0255	East Allen County Schools \$	48,023,113.00	\$8,541,092	\$3,854,300	\$677,600	\$275,000
9595	East Chicago Lighthouse Charter \$	2,266,704.00	\$878,811	\$147,000	\$0	\$0

			FY2017		FY2017 Career	
~	G . W	FY2017 Basic	Complexity	FY2017 Special	and Technical	FY2017 Honors
Corp	Corp Name	Grant		Education Grant		Grant
9555	East Chicago Urban Enterprise Acad \$	2,159,856.00	\$776,241	\$90,900	\$ 0	\$0
2725	East Gibson School Corporation \$	4,492,704.00	\$526,868	\$555,550	\$87,300	\$9,400
6060	East Noble School Corp \$	18,683,136.00	\$2,635,431	\$2,500,800	\$507,050	\$100,800
6510	East Porter County School Corp \$	12,717,456.00	\$705,009	\$1,325,850	\$331,550	\$82,400
8215	East Washington School Corp \$	7,286,016.00	\$1,201,076	\$742,100	\$183,950	\$51,200
2815	Eastbrook Community Sch Corp \$	8,026,320.00	\$1,002,107	\$684,700	\$234,200	\$33,000
2940	Eastern Greene Schools \$	5,942,784.00	\$963,530	\$551,700	\$121,800	\$30,000
3145	Eastern Hancock Co Com Sch Corp \$	6,187,008.00	\$597,312	\$678,350	\$200,900	\$34,400
3480	Eastern Howard School Corp \$	7,570,944.00	\$825,721	\$602,050	\$108,400	\$41,400
6620	Eastern Pulaski Com Sch Corp \$	6,326,928.00	\$873,994	\$545,250	\$125,000	\$33,400
4215	Edinburgh Community Sch Corp \$	4,370,592.00	\$868,225	\$521,350	\$84,200	\$15,000
2305	Elkhart Community Schools \$	63,975,367.00	\$14,604,440	\$6,231,450	\$1,550,300	\$173,800
5280	Elwood Community School Corp \$	7,504,800.00	\$1,827,526	\$828,100	\$239,450	\$19,200
5910	Eminence Community School Corp \$	1,854,576.00	\$292,694	\$315,050	\$71,250	\$12,000
9365	Enlace Academy \$	1,857,120.00	\$753,470	\$128,600	\$0	\$0
7995	Evansville Vanderburgh Sch Corp \$	112,304,524.00	\$24,074,841	\$11,274,400	\$1,966,350	\$434,000
2155	Fairfield Community Schools \$	10,893,332.00	\$650,111	\$873,150	\$215,300	\$81,000
2395	Fayette County School Corp \$	17,193,268.00	\$4,000,274	\$1,816,800	\$697,800	\$71,800
0370	Flat Rock-Hawcreek School Corp \$	4,373,136.00	\$548,129	\$359,450	\$157,050	\$21,000
0235	Fort Wayne Community Schools \$	144,876,119.00	\$38,221,897	\$16,208,850	\$2,079,750	\$473,200
4225	Franklin Community School Corp \$	25,639,220.00	\$3,406,217	\$2,641,800	\$494,250	\$112,400
2475	Franklin County Com Sch Corp \$	12,303,038.00	\$1,933,134	\$1,108,100	\$271,850	\$56,800
5310	Franklin Township Com Sch Corp \$	46,171,056.00	\$5,125,459	\$5,698,000	\$714,650	\$218,000
5245	Frankton-Lapel Community Schs \$	15,401,630.00	\$1,721,544	\$1,415,400	\$204,750	\$81,400
7605	Fremont Community Schools \$	4,699,327.00	\$663,208	\$435,550	\$38,700	\$25,400
8525	Frontier School Corporation \$	3,406,416.00	\$239,306	\$384,500	\$153,500	\$25,000
1820	Garrett-Keyser-Butler Com \$	9,073,126.00	\$1,386,505	\$918,000	\$238,050	\$35,000
4690	Gary Community School Corp \$	30,037,008.00	\$12,385,071	\$3,579,350	\$358,850	\$39,800
9535	Gary Lighthouse Charter School \$	7,642,176.00	\$3,063,900	\$533,000	\$3,150	\$19,200
9885	Gary Middle College \$	763,200.00	\$221,152	\$45,700	\$0	\$0
9665	Geist Montessori Academy \$	1,902,912.00	\$111,183	\$268,400	\$0	\$0
2315	Goshen Community Schools \$	33,038,012.00	\$6,949,087	\$3,131,600	\$407,450	\$130,400
1010	Greater Clark County Schools \$	52,135,464.00	\$8,848,273	\$5,802,700	\$1,144,800	\$227,600
2120	Greater Jasper Con Schs \$	16,042,464.00	\$1,121,427	\$1,507,950	\$525,150	\$139,400
6755	Greencastle Community Sch Corp \$	9,426,842.00	\$1,477,928	\$1,070,050	\$297,950	\$55,400
3125	Greenfield-Central Com Schools \$	22,820,851.00	\$2,677,817	\$2,820,350	\$477,450	\$119,800
1730	Greensburg Community Schools \$	11,242,521.00	\$1,990,156	\$1,367,350	\$295,050	\$65,600
4245	Greenwood Community Sch Corp \$	19,741,440.00	\$2,989,307	\$2,306,850	\$368,100	\$103,800
		-,: -,0	, -,,-	, =, = = =, 550	+,	+,

			FY2017		FY2017 Career	
		FY2017 Basic	Complexity	FY2017 Special	and Technical	FY2017 Honors
Corp	Corp Name	Grant		Education Grant		Grant
4700	Griffith Public Schools \$	12,333,312.00	\$1,976,505	\$1,048,600	\$291,000	\$49,600
7610	Hamilton Community Schools \$	1,666,320.00	\$191,355	\$189,050	\$42,200	\$12,400
3025	Hamilton Heights School Corp \$	11,523,862.00	\$1,019,572	\$1,190,500	\$215,750	\$64,400
3005	Hamilton Southeastern Schools \$	107,507,048.00	\$3,873,465	\$9,281,700	\$1,174,950	\$814,000
9705	Hammond Academy of Science & Tech \$	2,775,504.00	\$501,549	\$84,900	\$32,250	\$24,000
4580	Hanover Community School Corp \$	11,130,000.00	\$859,315	\$851,300	\$314,300	\$55,000
9990	Heritage Inst of Arts and Tech \$	826,800.00	\$229,288	\$45,900	\$0	\$0
9650	Herron Charter \$	4,238,304.00	\$418,615	\$436,100	\$0	\$128,400
9865	Hoosier Acad Virtual Charter \$	14,474,851.00	\$2,852,645	\$1,633,000	\$0	\$11,800
9805	Hoosier Academy - Indianapolis \$	1,162,608.00	\$116,366	\$160,300	\$0	\$0
9655	Hope Academy \$	162,816.00	\$10,985	\$39,800	\$0	\$0
3625	Huntington Co Com Sch Corp \$	26,230,472.00	\$4,022,985	\$2,677,600	\$713,250	\$92,400
9625	IN Acad for Sci Math Humanities \$	1,656,144.00	\$77,524	\$23,700	\$0	\$142,400
9490	Indiana College Preparatory School \$	1,170,240.00	\$476,906	\$78,700	\$0	\$0
9905	Indiana Connections Academy \$	18,623,607.00	\$3,091,653	\$3,118,200	\$0	\$30,000
9375	Indiana Math and Science Acad South \$	1,017,600.00	\$431,050	\$70,900	\$0	\$0
9785	Indiana Math and Science Academy \$	2,977,752.00	\$976,987	\$153,200	\$0	\$0
9895	Indiana Math Science Academy North \$	2,811,120.00	\$909,216	\$275,700	\$0	\$13,000
9890	Indiana Virtual School \$	15,111,360.00	\$4,216,014	\$743,500	\$0	\$0
9780	Indianapolis Acad of Excel -Chlng Fnd Aca \$	480,816.00	\$205,745	\$62,700	\$0	\$0
9770	Indianapolis Lighthouse East \$	1,396,656.00	\$652,138	\$211,300	\$0	\$0
9670	Indianapolis Metropolitan High School \$	1,373,760.00	\$549,620	\$194,200	\$73,150	\$1,000
5385	Indianapolis Public Schools \$	152,675,616.00	\$56,527,487	\$19,620,550	\$990,350	\$216,200
9575	Indpls Lighthouse Charter School \$	4,597,008.00	\$1,943,112	\$183,450	\$89,750	\$14,000
9120	Insight School of Indiana \$	3,232,916.00	\$734,819	\$439,900	\$0	\$0
9735	Inspire Academy \$	886,584.00	\$285,950	\$138,200	\$0	\$0
9330	Irvington Community School \$	5,189,760.00	\$1,022,652	\$486,000	\$0	\$13,400
6900	Jac-Cen-Del Community Sch Corp \$	4,340,064.00	\$627,296	\$464,850	\$151,850	\$25,400
3945	Jay School Corp \$	17,139,386.00	\$2,840,866	\$2,640,450	\$994,900	\$91,000
4015	Jennings County Schools \$	21,907,300.00	\$4,429,641	\$2,756,000	\$500,450	\$92,200
7150	John Glenn School Corporation \$	9,649,392.00	\$1,255,084	\$743,850	\$225,100	\$63,200
9495	Joshua Academy \$	847,152.00	\$307,820	\$15,700	\$0	\$0
3785	Kankakee Valley School Corp \$	17,250,864.00	\$1,996,631	\$1,823,050	\$597,700	\$95,600
9400	KIPP Indpls College Preparatory \$	1,551,840.00	\$647,960	\$206,800	\$0	\$0
9410	KIPP Indy Unite Elementary \$	1,523,856.00	\$681,428	\$52,900	\$0	\$0
7525	Knox Community School Corp \$	9,560,352.00	\$2,012,221	\$687,250	\$401,950	\$40,400
3500	Kokomo School Corporation \$	29,584,558.00	\$8,027,369	\$3,590,100	\$873,100	\$92,000
7855	Lafayette School Corporation \$	36,883,624.00	\$8,899,624	\$5,393,550	\$593,150	\$94,000

			FY2017		FY2017 Career	
		FY2017 Basic	Complexity	FY2017 Special	and Technical	FY2017 Honors
Corp	Corp Name	Grant		Education Grant		Grant
4615	Lake Central School Corp \$	47,836,104.00	\$2,741,644	\$4,302,500	\$926,900	\$308,000
4650	Lake Ridge Schools \$	9,583,248.00	\$3,612,817	\$978,700	\$1,148,150	\$23,000
4680	Lake Station Community Schools \$	6,599,136.00	\$1,878,264	\$703,250	\$153,950	\$17,400
4535	Lakeland School Corporation \$	10,188,720.00	\$1,525,084	\$1,212,600	\$306,700	\$50,000
3160	Lanesville Community School Corp \$	3,803,331.00	\$200,788	\$272,650	\$175,100	\$21,000
4945	LaPorte Community School Corp \$	31,349,712.00	\$5,715,222	\$3,122,300	\$572,700	\$154,000
1620	Lawrenceburg Com School Corp \$	10,135,296.00	\$1,711,666	\$941,800	\$172,950	\$50,800
0665	Lebanon Community School Corp \$	17,566,905.00	\$2,399,774	\$2,407,250	\$468,050	\$91,400
1895	Liberty-Perry Com School Corp \$	6,113,232.00	\$1,060,480	\$568,050	\$89,450	\$31,800
2950	Linton-Stockton School Corp \$	7,185,528.00	\$1,275,982	\$465,400	\$175,350	\$21,200
0875	Logansport Community Sch Corp \$	20,966,147.00	\$4,374,953	\$1,909,900	\$877,050	\$98,200
5525	Loogootee Community Sch Corp \$	4,106,016.00	\$514,930	\$416,050	\$98,150	\$34,400
8445	MSD Bluffton-Harrison \$	7,930,029.00	\$1,188,102	\$810,600	\$142,700	\$39,400
6460	M S D Boone Township \$	5,869,008.00	\$589,889	\$699,900	\$141,300	\$29,800
5300	M S D Decatur Township \$	32,491,968.00	\$6,800,387	\$3,557,250	\$427,250	\$90,000
5330	M S D Lawrence Township \$	78,964,132.00	\$16,318,012	\$8,514,100	\$2,197,950	\$314,600
5925	M S D Martinsville Schools \$	23,300,496.00	\$3,907,458	\$2,442,750	\$772,800	\$78,200
6590	M S D Mount Vernon \$	10,411,676.00	\$1,509,939	\$1,518,250	\$214,600	\$51,000
6600	M S D North Posey Co Schools \$	7,116,230.00	\$698,406	\$880,500	\$221,000	\$44,400
4860	MSD of New Durham Township \$	4,505,424.00	\$568,783	\$355,100	\$135,650	\$24,000
5340	MSDPerryTownship \$	80,472,851.00	\$16,904,044	\$8,761,150	\$1,034,000	\$269,400
5350	M S D Pike Township \$	57,097,536.00	\$12,462,480	\$5,135,450	\$1,018,850	\$144,200
2960	MSD Shakamak Schools \$	4,167,072.00	\$783,742	\$283,650	\$87,600	\$16,400
0125	M S D Southwest Allen County Schools \$	36,426,264.00	\$1,611,404	\$2,700,600	\$649,050	\$265,400
7615	MSD Steuben County \$	14,103,936.00	\$2,044,433	\$1,531,900	\$248,350	\$85,800
8050	M S D Wabash County Schools \$	10,471,104.00	\$1,383,820	\$920,700	\$355,550	\$48,800
8115	MSD Warren County \$	6,319,296.00	\$813,163	\$620,350	\$204,350	\$24,000
5360	MSD Warren Township \$	61,043,280.00	\$16,707,719	\$7,397,900	\$1,755,100	\$133,200
5370	M S D Washington Township \$	57,917,162.00	\$11,473,130	\$6,923,550	\$979,750	\$293,200
5375	MSD Wayne Township \$	82,035,046.00	\$22,264,904	\$9,756,250	\$1,984,100	\$371,000
5615	Maconaquah School Corp \$	11,481,072.00	\$2,230,414	\$1,145,000	\$164,350	\$30,400
3995	Madison Consolidated Schools \$	14,037,360.00	\$2,448,758	\$1,549,300	\$406,050	\$72,800
2825	Madison-Grant United Sch Corp \$	6,031,824.00	\$932,241	\$637,650	\$118,200	\$35,000
8045	Manchester Community Schools \$	8,073,384.00	\$1,238,776	\$763,200	\$267,600	\$30,000
9915	Marion Academy \$	1,037,952.00	\$360,978	\$370,800	\$0	\$1,000
2865	Marion Community Schools \$	18,334,608.00	\$5,779,545	\$2,058,550	\$538,800	\$61,000
9955	Mays Community Academy \$	900,576.00	\$119,831	\$185,800	\$0	\$0
3640	Medora Community School Corp \$	997,248.00	\$248,949	\$109,450	\$31,050	\$7,800

			FY2017		FY2017 Career	
C		FY2017 Basic	Complexity	FY2017 Special	and Technical	FY2017 Honors
Corp	Corp Name	Grant		Education Grant		Grant
4600	Merrillville Community School \$	33,222,274.00	\$6,809,913	\$3,152,900	\$1,002,950	\$93,800
4925	Michigan City Area Schools \$	28,174,800.00	\$8,562,027	\$3,630,950	\$597,450	\$71,200
2275	Middlebury Community Schools \$	23,172,558.00	\$1,623,081	\$1,785,750	\$409,450	\$124,400
6910	Milan Community Schools \$	5,851,200.00	\$792,396	\$596,350	\$179,750	\$26,800
3335	Mill Creek Community Sch Corp \$	7,621,824.00	\$750,154	\$763,750	\$107,250	\$65,400
2855	Mississinewa Community School Corp \$	12,267,168.00	\$2,712,496	\$1,553,850	\$172,800	\$62,800
5085	Mitchell Community Schools \$	8,003,424.00	\$1,456,283	\$1,008,550	\$63,900	\$41,600
6820	Monroe Central School Corp \$	5,283,888.00	\$900,806	\$470,450	\$141,400	\$22,400
5740	Monroe County Com Sch Corp \$	54,870,264.00	\$7,083,527	\$6,030,950	\$785,950	\$375,600
5900	Monroe-Gregg School District \$	7,746,480.00	\$832,472	\$926,950	\$152,400	\$36,400
5930	Mooresville Con School Corp \$	22,560,192.00	\$3,031,658	\$2,222,200	\$639,050	\$118,200
3135	Mt Vernon Community Sch Corp \$	19,476,864.00	\$1,414,332	\$1,900,500	\$252,250	\$114,800
1970	Muncie Community Schools \$	28,424,112.00	\$9,347,555	\$3,923,100	\$399,600	\$84,400
9730	Neighbors New Vista High School \$	1,246,560.00	\$268,268	\$106,900	\$0	\$0
8305	Nettle Creek School Corp \$	5,583,317.00	\$716,120	\$622,250	\$160,300	\$37,000
2400	New Albany-Floyd Co Con Sch \$	57,664,289.00	\$8,727,730	\$6,610,800	\$1,113,350	\$331,000
3445	New Castle Community Sch Corp \$	16,431,696.00	\$3,864,226	\$1,922,350	\$345,250	\$66,200
9340	New Community School \$	373,968.00	\$60,191	\$50,250	\$0	\$0
4805	New Prairie United School Corp \$	15,447,168.00	\$1,805,054	\$1,491,050	\$429,600	\$61,400
9930	Nexus Academy of Indianapolis \$	564,768.00	\$108,107	\$86,000	\$0	\$2,000
4255	Nineveh-Hensley-Jackson United \$	9,153,312.00	\$927,618	\$840,550	\$285,650	\$48,200
3070	Noblesville Schools \$	52,131,648.00	\$3,731,183	\$6,116,400	\$838,800	\$251,600
0025	North Adams Community Schools \$	8,904,000.00	\$1,425,060	\$887,300	\$306,050	\$79,200
6375	North Central Parke Con Sch Corp \$	6,199,728.00	\$1,160,000	\$779,600	\$251,500	\$29,200
1375	North Daviess Com Schools \$	5,960,592.00	\$757,878	\$518,050	\$107,100	\$30,200
2735	North Gibson School Corp \$	10,251,760.00	\$1,840,441	\$1,747,650	\$136,450	\$57,800
3180	North Harrison Com School Corp \$	11,240,588.00	\$1,648,133	\$1,258,450	\$317,200	\$44,200
7515	North Judson-San Pierre Sch Corp \$	5,274,984.00	\$995,414	\$631,450	\$171,950	\$20,000
4315	North Knox School Corp \$	6,755,592.00	\$1,178,485	\$572,300	\$130,900	\$25,000
5075	North Lawrence Com Schools \$	24,762,177.00	\$4,001,029	\$3,213,950	\$631,550	\$119,600
5620	North Miami Community Schools \$	4,637,712.00	\$550,318	\$487,450	\$154,200	\$16,400
5835	North Montgomery Com Sch Corp \$	9,580,704.00	\$1,090,219	\$1,139,400	\$273,500	\$56,800
5945	North Newton School Corp \$	7,095,216.00	\$976,164	\$683,900	\$235,000	\$23,400
6715	North Putnam Community Schools \$	7,293,648.00	\$1,074,494	\$952,300	\$271,900	\$39,000
7385	North Spencer County Sch Corp \$	9,738,432.00	\$717,998	\$1,043,050	\$231,550	\$51,000
8010	North Vermillion Com Sch Corp \$	3,805,824.00	\$576,551	\$329,500	\$146,600	\$31,000
3295	North West Hendricks Schools \$	9,527,280.00	\$544,055	\$870,450	\$215,100	\$70,400
8515	North White School Corp \$	4,373,136.00	\$791,161	\$374,900	\$77,400	\$15,000
			, ,	. ,	. ,	• •

			FY2017		FY2017 Career	
		FY2017 Basic	Complexity	FY2017 Special	and Technical	FY2017 Honors
Corp	Corp Name	Grant		Education Grant		Grant
2040	Northeast Dubois Co Sch Corp \$	4,309,536.00	\$295,255	\$709,000	\$119,350	\$24,000
7645	Northeast School Corp \$	4,380,768.00	\$771,215	\$431,800	\$125,250	\$22,000
8375	Northeastern Wayne Schools \$	6,573,696.00	\$800,174	\$606,200	\$84,050	\$27,400
8435	Northern Wells Com Schools \$	12,283,526.00	\$1,043,207	\$1,111,600	\$243,850	\$75,000
0225	Northwest Allen County Schools \$	37,238,970.00	\$1,538,596	\$2,929,600	\$883,750	\$232,400
7350	Northwestern Con School Corp \$	7,286,016.00	\$822,513	\$711,900	\$180,200	\$57,400
3470	Northwestern School Corp \$	9,239,808.00	\$856,044	\$701,300	\$116,100	\$54,400
5625	Oak Hill United School Corp \$	8,591,826.00	\$1,137,252	\$749,400	\$157,550	\$27,400
9640	Options Charter Sch - Noblesville \$	1,078,656.00	\$153,655	\$485,400	\$1,500	\$0
9325	Options Charter School - Carmel \$	946,368.00	\$116,642	\$261,600	\$7,600	\$0
7495	Oregon-Davis School Corp \$	2,976,480.00	\$563,543	\$222,900	\$108,350	\$16,800
6145	Orleans Community Schools \$	4,095,840.00	\$668,633	\$406,050	\$73,800	\$27,400
6155	Paoli Community School Corp \$	7,301,280.00	\$1,548,422	\$877,800	\$307,250	\$28,800
9680	Paramount School of Excellence Inc \$	3,434,400.00	\$1,364,020	\$328,600	\$0	\$0
7175	Penn-Harris-Madison Sch Corp \$	54,501,766.00	\$4,435,338	\$5,046,900	\$1,579,350	\$404,400
6325	Perry Central Com Schools Corp \$	6,133,584.00	\$657,432	\$603,600	\$289,200	\$46,400
5635	Peru Community Schools \$	10,316,989.00	\$2,424,067	\$1,047,500	\$289,550	\$46,600
9925	Phalen Ldrshp Acad - IN Inc \$	1,493,328.00	\$546,770	\$43,100	\$0	\$0
6445	Pike County School Corp \$	9,298,320.00	\$1,349,133	\$1,246,300	\$389,500	\$32,800
0775	Pioneer Regional School Corp \$	4,683,504.00	\$553,147	\$303,200	\$98,150	\$25,000
3330	Plainfield Community Sch Corp \$	27,139,392.00	\$2,435,131	\$2,699,050	\$517,900	\$201,800
5485	Plymouth Community School Corp \$	18,292,251.00	\$2,755,881	\$1,537,450	\$620,550	\$61,200
6550	Portage Township Schools \$	39,007,152.00	\$6,915,873	\$4,463,150	\$752,850	\$145,600
6520	Porter Township School Corp \$	6,863,712.00	\$383,359	\$811,150	\$164,100	\$33,000
4515	Prairie Heights Com Sch Corp \$	6,494,832.00	\$794,634	\$828,850	\$206,100	\$40,400
6825	Randolph Central School Corp \$	7,598,928.00	\$1,458,268	\$836,550	\$93,300	\$25,000
6835	Randolph Eastern School Corp \$	4,350,240.00	\$932,566	\$392,550	\$129,550	\$14,000
6805	Randolph Southern School Corp \$	2,633,040.00	\$479,288	\$217,700	\$53,000	\$10,000
9690	Renaissance Academy Charter \$	1,246,560.00	\$118,785	\$62,400	\$0	\$0
3815	Rensselaer Central School Corp \$	8,032,298.00	\$1,255,947	\$975,550	\$288,200	\$58,400
5705	Richland-Bean Blossom C S C \$	13,867,344.00	\$1,767,051	\$1,578,050	\$181,800	\$64,000
8385	Richmond Community Schools \$	23,839,824.00	\$6,956,140	\$3,541,200	\$526,550	\$86,400
6080	Rising Sun-Ohio Co Com \$	3,953,376.00	\$461,693	\$401,800	\$54,500	\$17,000
4590	River Forest Community Sch Corp \$	7,876,224.00	\$2,344,741	\$663,950	\$99,450	\$16,200
2645	Rochester Community Sch Corp \$	9,271,964.00	\$1,527,178	\$935,850	\$331,750	\$65,600
9875	Rock Creek Community Academy \$	2,523,648.00	\$186,064	\$420,800	\$11,400	\$8,400
1180	Rossville Con School District \$	5,067,648.00	\$371,518	\$300,100	\$132,650	\$33,000
9465	Rural Community Schools Inc \$	862,416.00	\$191,715	\$244,700	\$0	\$0

			FY2017		FY2017 Career	
a	G V	FY2017 Basic	Complexity	FY2017 Special	and Technical	FY2017 Honors
Corp	Corp Name	Grant		Education Grant		Grant
6995	Rush County Schools \$	10,613,568.00	\$1,681,691	\$1,055,600	\$284,350	\$56,600
8205	Salem Community Schools \$	9,748,302.00	\$1,735,132	\$1,320,700	\$196,650	\$35,000
4670	School City of East Chicago \$	22,494,048.00	\$9,691,098	\$2,902,300	\$269,100	\$20,600
4710	School City of Hammond \$	66,754,560.00	\$21,372,480	\$7,075,500	\$770,500	\$148,000
4730	School City of Hobart \$	20,272,728.00	\$2,851,211	\$1,937,750	\$899,750	\$96,600
7200	School City of Mishawaka \$	25,999,680.00	\$5,790,601	\$3,154,250	\$711,000	\$83,200
4720	School Town of Highland \$	16,146,768.00	\$1,791,345	\$1,288,000	\$343,600	\$81,800
4740	School Town of Munster \$	20,123,065.00	\$976,966	\$1,652,350	\$336,200	\$192,400
5400	School Town of Speedway \$	9,155,856.00	\$1,836,660	\$1,010,650	\$142,000	\$36,400
7230	Scott County School District 1 \$	5,914,800.00	\$1,460,914	\$713,600	\$53,900	\$24,400
7255	Scott County School District 2 \$	13,620,576.00	\$2,474,592	\$1,522,100	\$259,800	\$55,800
9485	SE Neighborhood Sch of Excellence \$	2,775,504.00	\$1,070,282	\$172,400	\$0	\$0
9985	Seven Oaks Classical School \$	831,888.00	\$97,036	\$89,100	\$0	\$0
3675	Seymour Community Schools \$	23,636,304.00	\$3,889,816	\$2,765,500	\$546,450	\$94,800
7285	Shelby Eastern Schools \$	5,978,400.00	\$779,683	\$676,750	\$138,050	\$18,000
7365	Shelbyville Central Schools \$	19,880,088.00	\$3,577,244	\$2,134,500	\$576,900	\$96,400
3435	Shenandoah School Corporation \$	7,123,200.00	\$1,005,284	\$595,750	\$256,800	\$28,800
3055	Sheridan Community Schools \$	5,248,272.00	\$590,286	\$715,200	\$85,100	\$26,800
5520	Shoals Community School Corp \$	2,933,232.00	\$594,522	\$469,500	\$40,400	\$11,000
9315	Signature School Inc \$	1,816,416.00	\$389,387	\$8,800	\$0	\$67,400
9760	Smith Academy for Excellence \$	371,424.00	\$116,308	\$39,100	\$0	\$0
8625	Smith-Green Community Schools \$	6,059,808.00	\$475,448	\$540,750	\$137,600	\$28,000
0035	South Adams Schools \$	6,410,651.00	\$848,101	\$595,800	\$159,150	\$26,400
7205	South Bend Community Sch Corp \$	87,305,348.00	\$24,545,364	\$11,630,800	\$1,610,900	\$309,600
4940	South Central Com School Corp \$	4,767,456.00	\$419,476	\$436,150	\$180,000	\$29,800
1600	South Dearborn Com School Corp \$	12,686,928.00	\$2,182,286	\$1,478,250	\$288,900	\$56,600
2765	South Gibson School Corp \$	10,006,468.00	\$789,976	\$1,076,400	\$160,150	\$57,000
3190	South Harrison Com Schools \$	15,291,424.00	\$2,336,751	\$1,684,700	\$458,100	\$60,200
3415	South Henry School Corp \$	4,228,128.00	\$655,825	\$330,950	\$210,100	\$27,400
4325	South Knox School Corp \$	6,347,280.00	\$550,984	\$419,700	\$137,650	\$31,400
5255	South Madison Com Sch Corp \$	22,837,488.00	\$2,370,018	\$2,494,650	\$321,600	\$87,400
5845	South Montgomery Com Sch Corp \$	8,530,032.00	\$1,119,583	\$980,600	\$287,100	\$26,000
5995	South Newton School Corp \$	4,350,240.00	\$831,505	\$509,600	\$131,900	\$26,000
6705	South Putnam Community Schools \$	5,804,721.00	\$763,490	\$651,450	\$224,900	\$21,000
6865	South Ripley Com Sch Corp \$	5,805,408.00	\$1,014,350	\$602,200	\$228,350	\$33,200
7445	South Spencer County Sch Corp \$	6,092,448.00	\$932,284	\$710,750	\$182,350	\$39,400
8020	South Vermillion Com Sch Corp \$	8,631,792.00	\$1,534,603	\$942,550	\$292,850	\$29,400
2100	Southeast Dubois Co Sch Corp \$	6,358,220.00	\$305,590	\$569,900	\$215,200	\$46,000
	то постава — постава и по	-,,	+,	, ,	Ţ===, = 00	T = 0,000

			FY2017		FY2017 Career	
~	~	FY2017 Basic	Complexity	FY2017 Special	and Technical	FY2017 Honors
Corp	Corp Name	Grant		Education Grant		Grant
2455	Southeast Fountain School Corp \$	5,413,632.00	\$959,452	\$487,050	\$176,850	\$33,400
0815	Southeastern School Corp \$	6,774,672.00	\$857,139	\$485,800	\$130,650	\$46,000
3115	Southern Hancock Co Com Sch Corp \$	17,484,912.00	\$1,067,790	\$1,591,150	\$336,650	\$143,400
8425	Southern Wells Com Schools \$	4,251,024.00	\$471,615	\$287,900	\$103,800	\$20,200
2110	Southwest Dubois Co Sch Corp \$	8,797,152.00	\$1,006,572	\$861,600	\$171,850	\$38,400
6260	Southwest Parke Com Sch Corp \$	5,171,952.00	\$1,142,170	\$613,050	\$284,050	\$43,000
7715	Southwest School Corp \$	8,652,144.00	\$1,471,426	\$738,500	\$263,250	\$46,200
7360	Southwestern Con Sch Shelby Co \$	2,961,216.00	\$351,796	\$251,550	\$90,300	\$21,000
4000	Southwestern-Jefferson Co Con \$	6,716,160.00	\$1,296,807	\$742,650	\$125,150	\$30,000
6195	Spencer-Owen Community Schools \$	12,638,235.00	\$2,376,996	\$1,666,500	\$480,500	\$53,600
6160	Springs Valley Com School Corp \$	4,319,712.00	\$748,445	\$473,750	\$137,800	\$19,000
9980	Steel City Academy/Global Leadership Acad \$	742,848.00	\$295,755	\$75,300	\$0	\$0
9960	Success Academy Primary School \$	2,432,064.00	\$897,417	\$225,600	\$0	\$0
1560	Sunman-Dearborn Com Sch Corp \$	19,298,784.00	\$1,291,327	\$1,839,100	\$477,000	\$160,600
7775	Switzerland County School Corp \$	7,536,600.00	\$1,406,462	\$944,250	\$262,600	\$21,400
3460	Taylor Community School Corp \$	6,268,416.00	\$1,299,735	\$739,900	\$92,750	\$30,400
6350	Tell City-Troy Twp School Corp \$	7,463,434.00	\$1,217,356	\$923,250	\$263,250	\$28,400
9460	Thea Bowman Leadership Academy \$	5,902,080.00	\$1,959,019	\$337,900	\$16,200	\$29,400
9740	Thurgood Marshall Leadership Academy \$	795,000.00	\$344,996	\$0	\$0	\$0
9350	Timothy L Johnson Academy \$	1,564,560.00	\$774,719	\$84,000	\$0	\$0
9940	Tindley Collegiate Academy \$	1,355,952.00	\$304,165	\$79,600	\$0	\$0
9425	Tindley Genesis Academy \$	1,071,024.00	\$425,669	\$57,250	\$0	\$0
9745	Tindley Preparatory Academy \$	948,912.00	\$217,280	\$92,600	\$0	\$0
9945	Tindley Renaissance Academy \$	2,704,272.00	\$715,713	\$121,050	\$0	\$0
9430	Tindley Summit Academy \$	1,488,240.00	\$482,695	\$78,800	\$0	\$0
7865	Tippecanoe School Corp \$	67,388,753.00	\$7,326,276	\$7,886,050	\$975,050	\$258,600
4445	Tippecanoe Valley School Corp \$	9,309,667.00	\$1,481,569	\$1,069,750	\$226,900	\$40,400
7945	Tipton Community School Corp \$	8,311,248.00	\$1,100,113	\$647,450	\$200,950	\$30,000
7935	Tri-Central Community Schools \$	3,922,848.00	\$473,410	\$342,150	\$79,750	\$23,000
8535	Tri-County School Corp \$	3,657,916.00	\$438,382	\$411,300	\$178,550	\$17,800
4645	Tri-Creek School Corp \$	16,765,010.00	\$1,327,032	\$1,294,350	\$856,500	\$88,000
5495	Triton School Corporation \$	4,604,640.00	\$566,892	\$312,500	\$95,900	\$21,200
4915	Tri-Township Cons School Corp \$	1,938,630.00	\$221,681	\$180,150	\$37,650	\$12,400
8565	Twin Lakes School Corp \$	11,936,448.00	\$1,614,846	\$1,015,800	\$446,050	\$64,400
7950	Union Co-Clg Corner Joint Sch Dist \$	7,143,552.00	\$1,030,522	\$666,150	\$159,100	\$45,800
6795	Union School Corporation \$	1,371,216.00	\$293,089	\$149,850	\$33,000	\$7,000
6530	Union Township School Corp \$	7,459,008.00	\$558,766	\$753,050	\$134,950	\$68,000
7215	Union-North United School Corp \$	5,751,984.00	\$840,572	\$499,550	\$126,800	\$21,000
		-, - ,	,	,,	, -,	, ,,,,,,,,,,,,,,,,,,,,,,,,,,,,,,,,,,,,,

			FY2017		FY2017 Career	
	G	FY2017 Basic	Complexity	FY2017 Special	and Technical	FY2017 Honors
Corp	Corp Name	Grant		Education Grant		Grant
6560	Valparaiso Community Schools \$	31,778,707.00	\$3,140,958	\$3,429,950	\$430,750	\$223,600
9360	Veritas Academy \$	419,760.00	\$122,509	\$31,500	\$0	\$0
8030	Vigo County School Corp \$	74,048,208.00	\$15,832,607	\$8,758,550	\$2,052,800	\$351,200
4335	Vincennes Community Sch Corp \$	13,605,312.00	\$3,037,718	\$1,411,000	\$143,500	\$49,200
9935	Vision Academy \$	2,198,016.00	\$887,954	\$193,200	\$0	\$0
8060	Wabash City Schools \$	7,570,944.00	\$1,440,265	\$991,700	\$209,350	\$25,800
2285	Wa-Nee Community Schools \$	15,479,222.00	\$1,254,310	\$1,384,650	\$539,750	\$100,800
8130	Warrick County School Corp \$	51,790,752.00	\$4,729,876	\$5,862,400	\$763,950	\$207,800
4415	Warsaw Community Schools \$	35,412,836.00	\$4,716,979	\$3,701,050	\$1,141,650	\$225,800
1405	Washington Com Schools \$	13,155,278.00	\$2,773,441	\$1,783,750	\$284,900	\$44,400
4345	Wawasee Community School Corp \$	15,480,342.00	\$1,905,835	\$1,726,750	\$602,150	\$70,800
1885	Wes-Del Community Schools \$	4,225,584.00	\$658,661	\$351,450	\$62,150	\$20,000
6630	West Central School Corp \$	4,144,176.00	\$664,999	\$434,200	\$178,600	\$20,800
0940	West Clark Community Schools \$	23,788,130.00	\$2,198,953	\$2,533,500	\$537,400	\$146,600
7875	West Lafayette Com School Corp \$	11,507,784.00	\$521,876	\$993,750	\$88,150	\$110,400
6065	West Noble School Corporation \$	12,094,176.00	\$2,407,569	\$958,500	\$247,100	\$42,400
8220	West Washington School Corp \$	4,034,784.00	\$771,208	\$462,200	\$159,100	\$19,800
0615	Western Boone Co Com Sch Dist \$	8,402,832.00	\$834,619	\$886,650	\$227,150	\$84,600
3490	Western School Corp \$	13,432,320.00	\$1,432,279	\$994,850	\$146,150	\$99,800
8355	Western Wayne Schools \$	4,937,904.00	\$823,275	\$471,400	\$208,550	\$25,200
3030	Westfield-Washington Schools \$	38,307,806.00	\$1,644,043	\$4,102,950	\$837,750	\$225,800
4525	Westview School Corporation \$	11,343,696.00	\$1,099,099	\$1,052,050	\$172,300	\$45,000
2980	White River Valley Sch Dist \$	3,899,952.00	\$724,274	\$258,550	\$88,950	\$16,400
4760	Whiting School City \$	5,863,920.00	\$1,257,873	\$514,750	\$163,650	\$34,800
4455	Whitko Community School Corp \$	7,303,824.00	\$920,026	\$1,061,400	\$156,350	\$52,000
8665	Whitley Co Cons Schools \$	17,627,376.00	\$1,799,911	\$1,967,700	\$705,800	\$100,200
9845	Xavier School of Excellence \$	1,040,496.00	\$353,032	\$125,600	\$0	\$0
1910	Yorktown Community Schools \$	12,905,712.00	\$1,516,168	\$931,850	\$203,250	\$76,400
0630	Zionsville Community Schools \$	33,673,630.00	\$428,597	\$3,271,700	\$189,900	\$305,200
	\$	5,207,854,356.00	\$887,063,363	\$550,956,483	\$109,641,000	\$24,711,200

		FY2014 Basic +			
		Complexity per	FY2015 Basic +	FY2016 Basic +	FY2017 Basic +
Corp	Corp Name	ADM	Complexity per ADM	Complexity per ADM	Complexity per ADM
9545	21st Century Charter Sch of Gary	\$7,396.74	\$7,562.85	\$7,186.00	\$7,483.90
9970	Ace Preparatory Academy	- er 100.00	ет 100 40	ег 270 co	\$6,464.33
$0015 \\ 5265$	Adams Central Community Schools Alexandria Com School Corp	\$5,189.93 \$6,103.88	\$5,192.48 \$6,061.98	\$5,370.68 \$5,892.28	\$5,439.78 \$6,018.76
5275	Anderson Community School Corp	\$6,717.55	\$6,658.06	\$6,540.54	\$6,749.56
9790	Anderson Preparatory Academy	\$6,073.11	\$6,030.07	\$6,074.76	\$6,221.90
9715	Andrew Academy	\$7,259.35	\$7,485.59	4 0,000	¥ *,===
9615	Andrew J Brown Academy	\$7,144.09	\$7,033.71	\$6,848.62	\$7,017.82
5470	Argos Community Schools	\$5,626.72	\$5,696.14	\$5,700.74	\$5,720.77
9685	Aspire Charter Academy	\$7,993.39	\$7,845.81	\$7,181.04	\$7,265.19
2435	Attica Consolidated Sch Corp	\$5,829.83	\$5,956.10	\$5,867.86	\$5,938.07
3315	Avon Community School Corp	\$5,120.94	\$5,182.39	\$5,373.12	\$5,452.52
9645	Avondale Meadows Academy	\$6,786.79	\$6,303.46	\$6,389.81	\$6,650.47
1315	Barr-Reeve Com Schools Inc	\$5,000.77	\$5,178.72	\$5,330.55	\$5,369.00
0365	Bartholomew Con School Corp	\$5,525.29	\$5,535.13	\$5,647.70	\$5,737.41
6895	Batesville Community Sch Corp	\$5,162.06	\$5,195.24	\$5,412.89	\$5,523.30
2260	Baugo Community Schools	\$5,510.21	\$5,551.19	\$5,647.01	\$5,723.60
9830	Beacon Academy	\$5,907.84 \$6,056.21	\$6,352.39	\$6,142.43	ФС 977 AC
$5380 \\ 0395$	Beech Grove City Schools Benton Community School Corp	\$5,684.39	\$6,122.73 \$5,687.37	\$6,137.21 \$5,737.37	\$6,277.46 \$5,821.28
0515	Blackford County Schools	\$5,960.89	\$5,888.49	\$5,737.37 \$5,934.85	\$6,106.52
2920	Bloomfield School District	\$5,562.07	\$5,615.25	\$5,740.16	\$5,879.67
9835	Bloomington Project School	\$5,418.38	\$5,377.34	\$5,483.72	\$5,526.13
3405	Blue River Valley Schools	\$5,507.94	\$5,553.81	\$5,679.10	\$5,810.66
5480	Bremen Public Schools	\$5,527.58	\$5,512.66	\$5,551.06	\$5,558.69
0670	Brown County School Corporation	\$5,755.57	\$5,798.89	\$5,831.23	\$5,905.86
3305	Brownsburg Community Sch Corp	\$5,097.63	\$5,101.20	\$5,319.39	\$5,406.16
3695	Brownstown Cnt Com Sch Corp	\$5,547.68	\$5,557.61	\$5,672.48	\$5,770.32
9620	Burris Laboratory School	\$5,400.44	\$5,291.06	\$5,335.09	\$5,414.30
3455	C A Beard Memorial School Corp	\$5,758.39	\$5,724.30	\$5,793.20	\$5,947.62
9725	Canaan Community Academy	\$5,580.21	\$6,055.76	\$5,931.36	\$5,910.82
6340	Cannelton City Schools	\$6,922.78	\$7,046.98	\$6,550.08	\$6,664.27
9880	Career Academy at South Bend	\$6,047.53	\$6,114.01	\$6,091.50	\$6,191.11
9965	Career Academy Middle School	# 4 5 00 00	#4.010.14	\$6,281.31	\$6,421.14
3060	Carmel Clay Schools	\$4,799.28	\$4,813.14	\$5,118.07	\$5,220.00
$9755 \\ 9710$	Carpe Diem - Meridian Campus Carpe Diem Northwest	\$6,694.87	\$6,346.14	\$6,181.49 \$7,311.26	\$6,419.36 \$7,465.85
9630	Carpe Diem Shadeland			\$6,837.79	\$6,985.61
0750	Carroll Consolidated Sch Corp	\$5,458.18	\$5,577.59	\$5,670.38	\$5,771.73
2650	Caston School Corporation	\$5,714.87	\$5,642.61	\$5,615.61	\$5,687.86
4205	Center Grove Com Sch Corp	\$5,002.60	\$5,041.57	\$5,277.52	\$5,367.23
8360	Centerville-Abington Com Schs	\$5,498.79	\$5,541.10	\$5,659.22	\$5,756.16
6055	Central Noble Com School Corp	\$5,637.86	\$5,581.28	\$5,581.06	\$5,579.57
9445	Charles A Tindley Accelerated Schl	\$6,106.17	\$6,034.11	\$5,939.04	\$5,980.18
9310	Charter School of the Dunes	\$6,837.47	\$7,038.26	\$6,687.51	\$6,949.51
9380	Christel House Academy South	\$7,187.44	\$7,200.86	\$6,692.66	\$6,589.95
9395	Christel House Academy West		\$6,895.21	\$6,659.86	\$6,929.70
4145	Clark-Pleasant Com School Corp	\$5,607.99	\$5,628.25	\$5,670.73	\$5,712.28
1000	Clarksville Com School Corp	\$6,262.34	\$6,648.56	\$6,279.21	\$6,224.73
1125	Clay Community Schools	\$5,755.57	\$5,775.49	\$5,883.91	\$6,031.50
1150	Clinton Central School Corp	\$5,503.82	\$5,619.53	\$5,695.15	\$5,768.20
1160	Clinton Prairie School Corp	\$5,720.90	\$5,702.47	\$5,688.18	\$5,802.17
6750	Cloverdale Community Schools	\$6,381.45	\$6,450.02	\$6,056.61	\$6,135.54
9320	Community Montessori Inc	\$5,285.42 \$6,456.01	\$5,441.56	\$5,505.00 \$6,224.20	\$5,519.76 \$6,272.57
$\frac{1170}{2270}$	Community Schools of Frankfort Concord Community Schools	\$6,456.91 \$5,881.67	\$6,382.35 \$5,900.26	\$6,234.20 \$5,875.54	\$6,273.57 \$5,917.90
2440	Covington Community Schools	\$5,454.93	\$5,510.82	\$5,631.65	\$5,917.90 \$5,723.25
1900	Covington Community School Corp	\$5,303.24	\$5,325.97	\$5,549.31	\$5,725.25 \$5,699.19
1000	community belief Corp	ψυ,500.21	φυ,υΔυ.υ1	ψ0,010.01	ψ0,000.10

		FY2014 Basic +			
		Complexity per	FY2015 Basic +	FY2016 Basic +	FY2017 Basic +
Corp	Corp Name	ADM	Complexity per ADM	Complexity per ADM	Complexity per ADM
1300	Crawford Co Com School Corp	\$6,136.04	\$6,149.94	\$5,984.04	\$6,050.61
5855	Crawfordsville Com Schools	\$5,955.23	\$6,004.84	\$6,027.66	\$6,145.81
3710	Crothersville Community Schools	\$6,212.09	\$6,132.85	\$5,805.24	\$5,871.53
4660	Crown Point Community Sch Corp	\$5,081.64	\$5,115.42	\$5,352.53	\$5,462.07
5455	Culver Community Schools Corp	\$6,423.20	\$6,348.38	\$5,980.21	\$6,070.43
1940	Daleville Community Schools	\$5,381.25	\$5,537.13	\$5,637.93	\$5,728.56
9920	Damar Charter Academy	\$7,287.56	\$7,425.44	\$6,970.04	\$6,961.55
3325	Danville Community School Corp	\$5,218.25	\$5,247.53 \$5,654.39	\$5,429.64	\$5,516.57 \$5,814.20
$1655 \\ 1835$	Decatur County Com Schools DeKalb Co Ctl United Sch Dist	\$5,627.64 \$5,482.34	\$5,555.32	\$5,731.09 \$5,629.56	\$5,685.03
1805	DeKalb Co Eastern Com Sch Dist	\$5,674.56	\$5,814.28	\$5,779.24	\$5,828.00
1875	Delaware Community School Corp	\$5,504.73	\$5,528.71	\$5,656.43	\$5,760.06
0755	Delphi Community School Corp	\$5,749.17	\$5,778.24	\$5,759.35	\$5,775.98
9870	Discovery Charter School	\$5,040.98	\$5,126.89	\$5,338.58	\$5,425.27
9795	Dr Robert H Faulkner Academy	\$6,999.07	\$6,799.33	\$6,433.54	\$6,640.56
9950	Dugger Ch Sch			\$5,933.80	\$6,068.66
6470	Duneland School Corporation	\$5,200.89	\$5,210.83	\$5,433.48	\$5,553.02
9405	Early Career Academy			\$5,714.72	
0255	East Allen County Schools	\$5,680.18	\$5,744.76	\$5,853.21	\$5,992.92
9595	East Chicago Lighthouse Charter	\$7,419.22	\$7,274.22	\$6,906.54	\$7,060.64
9555	East Chicago Urban Enterprise Acad	\$7,562.84	\$7,201.12	\$6,758.25	\$6,916.60
2725	East Gibson School Corporation	\$5,826.70	\$5,676.77	\$5,578.97	\$5,684.68
$6060 \\ 6510$	East Noble School Corp East Porter County School Corp	\$5,676.53 \$5,013.56	\$5,667.24 \$5,043.41	\$5,731.79 \$5,279.61	\$5,805.71 \$5,370.06
8215	East Washington School Corp	\$5,858.16	\$5,045.41 \$5,885.30	\$5,279.61 \$5,831.23	\$5,570.06 \$5,926.74
2815	Eastbrook Community Sch Corp	\$5,429.80	\$5,468.16	\$5,615.26	\$5,723.25
2940	Eastern Greene Schools	\$6,034.04	\$6,043.66	\$5,830.53	\$5,912.94
3145	Eastern Hancock Co Com Sch Corp	\$5,228.76	\$5,313.58	\$5,485.47	\$5,579.21
3480	Eastern Howard School Corp	\$5,281.31	\$5,281.01	\$5,504.31	\$5,642.92
6620	Eastern Pulaski Com Sch Corp	\$5,852.22	\$5,771.87	\$5,664.80	\$5,790.85
4215	Edinburgh Community Sch Corp	\$6,401.17	\$6,490.44	\$6,086.62	\$6,098.74
2305	Elkhart Community Schools	\$6,130.68	\$6,215.39	\$6,158.84	\$6,249.50
5280	Elwood Community School Corp	\$6,077.86	\$6,175.81	\$6,180.82	\$6,327.00
5910	Eminence Community School Corp	\$5,697.89	\$5,730.84	\$5,760.05	\$5,891.00
9365	Enlace Academy	\$7,852.61	\$7,732.23	44.015.00	\$7,152.30
7995	Evansville Vanderburgh Sch Corp	\$5,882.59	\$5,936.50	\$6,017.89	\$6,178.72
$2155 \\ 9370$	Fairfield Community Schools Fall Creek Academy	\$5,141.50 \$7,166.02	\$5,117.72 \$7,314.43	\$5,318.69	\$5,391.65
2395	Favette County School Corp	\$6,021.94	\$6,107.59	\$6,128.84	\$6,271.80
9390	Flanner House Elementary School	\$7,210.47	\$3,032.22	φ0,120.04	ψ0,211.00
0370	Flat Rock-Hawcreek School Corp	\$5,763.63	\$5,715.56	\$5,674.22	\$5,725.73
0235	Fort Wayne Community Schools	\$6,282.38	\$6,275.02	\$6,270.49	\$6,430.34
4225	Franklin Community School Corp	\$5,583.77	\$5,553.94	\$5,667.94	\$5,763.95
2475	Franklin County Com Sch Corp	\$5,649.57	\$5,671.37	\$5,773.66	\$5,887.46
5310	Franklin Township Com Sch Corp	\$5,430.71	\$5,462.66	\$5,578.62	\$5,652.82
5245	Frankton-Lapel Community Schs	\$5,355.78	\$5,384.68	\$5,550.71	\$5,656.72
7605	Fremont Community Schools	\$5,748.01	\$5,777.53	\$5,737.37	\$5,806.06
8525	Frontier School Corporation	\$5,216.88	\$5,231.47	\$5,388.47	\$5,445.44
1820	Garrett-Keyser-Butler Com	\$5,718.56	\$5,784.67	\$5,805.76	\$5,865.52
4690	Gary Community School Corp	\$7,387.08 \$7,428.22	\$7,194.40 \$7,167.75	\$6,872.93	\$7,185.92 \$7,127.88
$9535 \\ 9885$	Gary Lighthouse Charter School Gary Middle College	\$7,428.33 \$7,960.74	\$7,167.75 \$8,611.71	\$6,811.06 \$7,370.93	\$7,127.88 \$6,562.35
9665	Geist Montessori Academy	\$4,845.75	\$5,343.86	\$7,370.95 \$5,401.38	\$5,385.28
2315	Goshen Community Schools	\$6,169.06	\$6,237.40	\$6,168.96	\$6,158.19
1010	Greater Clark County Schools	\$5,896.75	\$5,850.26	\$5,873.09	\$5,951.52
2120	Greater Jasper Con Schs	\$5,226.48	\$5,286.52	\$5,408.36	\$5,443.67
6755	Greencastle Community Sch Corp	\$5,619.41	\$5,813.56	\$5,826.69	\$5,885.69
3125	Greenfield-Central Com Schools	\$5,374.51	\$5,410.37	\$5,574.43	\$5,685.03

		FY2014 Basic +			
		Complexity per	FY2015 Basic +	FY2016 Basic +	FY2017 Basic +
Corp	Corp Name	ADM	Complexity per ADM	Complexity per ADM	Complexity per ADM
1730	Greensburg Community Schools	\$5,705.77	\$5,786.04	\$5,867.16	\$5,988.68
4245	Greenwood Community Sch Corp	\$5,636.78	\$5,681.92	\$5,763.19	\$5,858.44
4700	Griffith Public Schools	\$5,734.10	\$5,691.55	\$5,789.01	\$5,903.39
7610	Hamilton Community Schools	\$5,884.27	\$5,803.10	\$5,605.14	\$5,672.29
3025	Hamilton Heights School Corp	\$5,265.32	\$5,319.54	\$5,467.67	\$5,538.16
3005	Hamilton Southeastern Schools	\$4,901.17	\$4,898.00	\$5,175.64	\$5,271.32
$9705 \\ 4580$	Hammond Academy of Science & Tech Hanover Community School Corp	\$5,660.40	\$6,131.06 \$5,153.95	\$5,892.98 \$5,376.26	\$6,007.43 \$5,480.83
9990	Heritage Inst of Arts and Tech	\$5,203.63	ф0,100.90 -	\$5,576.26	\$6,499.00
9650	Herron Charter	\$5,899.12	\$5,767.68	\$5,524.89	\$5,590.54
9865	Hoosier Acad Virtual Charter	\$4,738.97	\$4,875.98	\$5,199.50	\$5,481.65
9805	Hoosier Academy - Indianapolis	\$5,210.79	\$5,344.04	\$5,468.72	\$5,597.26
9655	Hope Academy	\$4,754.50	\$5,088.84	\$5,327.08	\$5,431.28
3625	Huntington Co Com Sch Corp	\$5,610.73	\$5,637.88	\$5,751.33	\$5,868.35
9850	Imagine Life Sciences Acad - West	\$7,325.93	\$6,743.81	\$6,698.59	• •
9625	IN Acad for Sci Math Humanities	\$5,416.13	\$5,324.04	\$5,266.36	\$5,326.17
9435	Indiana Achievement Academy		\$4,707.69		
9490	Indiana College Preparatory School			\$7,011.21	\$7,161.50
9905	Indiana Connections Academy	\$5,244.76	\$5,275.05	\$5,281.14	\$5,339.38
9765	Indiana Cyber Charter Sch Inc	\$4,854.56	\$4,518.20		
9375	Indiana Math and Science Acad South	\$7,211.78	\$6,817.47	\$6,784.07	\$7,243.25
9785	Indiana Math and Science Academy	\$6,912.90	\$6,736.47	\$6,607.18	\$6,757.35
9895	Indiana Math Science Academy North	\$5,911.83	\$6,767.07	\$6,605.09	\$6,733.64
9890	Indiana Virtual School	\$4,112.10	\$5,963.10	\$5,797.86	\$5,856.78
9780	Indianapolis Acad of Excel -Chlng Fnd Aca		\$7,338.17	\$6,982.26	\$7,265.20
9770	Indianapolis Lighthouse East			\$7,309.17	\$7,463.73
9670	Indianapolis Metropolitan High School	\$6,719.49	\$7,594.82	\$7,104.36	\$7,123.63
5385	Indianapolis Public Schools	\$7,265.43	\$7,058.37	\$6,731.74	\$6,971.81
9575	Indpls Lighthouse Charter School	\$7,787.81	\$7,491.47	\$6,999.86	\$7,238.65
9120	Insight School of Indiana	- - -	- #0.550.49	- #6 F90 0F	\$5,620.02
9735	Inspire Academy	\$6,746.59	\$6,570.42	\$6,530.07	\$6,729.03
9860 9330	International School of Columbus Irvington Community School	\$3,689.01 \$6,276.99	\$6,236.92	\$5,970.79	\$6,090.60
6900	Jac-Cen-Del Community School	\$5,617.34	\$5,656.85	\$5,717.14	\$5,823.40
3945	Jay School Corp	\$5,803.09	\$5,858.06	\$5,866.12	\$5,931.34
4015	Jennings County Schools	\$5,909.09	\$6,067.22	\$6,037.08	\$6,116.79
7150	John Glenn School Corporation	\$5,543.11	\$5,653.02	\$5,698.64	\$5,749.79
9495	Joshua Academy	\$7,045.40	\$7,057.56	\$6,817.91	\$6,936.77
3785	Kankakee Valley School Corp	\$5,407.41	\$5,451.19	\$5,585.95	\$5,676.89
9400	KIPP Indpls College Preparatory	\$7,290.30	\$7,109.85	* - 7,	\$7,212.46
9410	KIPP Indy Unite Elementary	. ,	\$7,353.96		\$7,363.22
7525	Knox Community School Corp	\$6,027.42	\$6,012.64	\$6,037.08	\$6,158.90
3500	Kokomo School Corporation	\$6,207.44	\$6,156.67	\$6,244.32	\$6,468.56
7855	Lafayette School Corporation	\$6,232.12	\$6,161.72	\$6,171.05	\$6,315.68
4615	Lake Central School Corp	\$5,024.99	\$5,050.29	\$5,286.94	\$5,379.61
4650	Lake Ridge Schools	\$7,160.02	\$7,053.39	\$6,797.68	\$7,006.14
4680	Lake Station Community Schools	\$6,732.18	\$6,636.97	\$6,450.17	\$6,536.16
4535	Lakeland School Corporation	\$5,826.85	\$5,894.30	\$5,839.60	\$5,849.59
3160	Lanesville Community School Corp	\$5,000.31	\$4,995.24	\$5,254.84	\$5,356.61
4945	LaPorte Community School Corp	\$5,726.33	\$5,810.81	\$5,889.84	\$6,015.57
1620	Lawrenceburg Com School Corp	\$5,833.07	\$5,781.26	\$5,773.66	\$5,947.27
0665	Lebanon Community School Corp	\$5,564.59	\$5,626.41	\$5,704.92	\$5,783.06
1895	Liberty-Perry Com School Corp	\$5,716.91	\$5,749.40	\$5,826.69	\$5,970.63
2950	Linton-Stockton School Corp	\$5,720.39	\$5,779.16	\$5,865.77	\$5,991.51
0875	Logansport Community Sch Corp	\$5,952.49	\$5,926.40	\$5,999.74	\$6,149.70
5525	Loogootee Community Sch Corp	\$5,846.79	\$5,841.59	\$5,643.87	\$5,726.08
$8445 \\ 6460$	M S D Bluffton-Harrison M S D Boone Township	\$5,781.01 \$5,314.84	\$5,758.93 \$5,320.85	\$5,752.72 \$5,491.40	\$5,850.30 \$5,599.39
0400	M S D Boone Township	φυ,υ14.04	φυ,υΔU.00	φυ,431.40	ф <i>ө,өө</i> д.эд

		FY2014 Basic +			
		Complexity per	FY2015 Basic +	FY2016 Basic +	FY2017 Basic +
Corp	Corp Name	ADM	Complexity per ADM	Complexity per ADM	Complexity per ADM
5300	M S D Decatur Township	\$6,022.86	\$6,058.05	\$6,051.38	\$6,152.89
5330	M S D Lawrence Township	\$5,915.48	\$5,987.41	\$6,017.89	\$6,139.44
5925	M S D Martinsville Schools	\$5,718.56	\$5,725.49	\$5,820.76	\$5,941.25
6590	M S D Mount Vernon	\$5,856.26	\$5,799.33	\$5,668.99	\$5,825.88
6600	M S D North Posey Co Schools	\$5,521.28	\$5,463.05	\$5,468.02	\$5,587.35
4860	M S D of New Durham Township	\$5,489.23	\$5,448.02	\$5,603.04	\$5,730.33
5340	M S D Perry Township M S D Pike Township	\$5,961.63 \$6,062.61	\$5,980.99	\$6,024.17 \$6,076.50	\$6,156.78
$5350 \\ 2960$	M S D Shakamak Schools	\$6,062.61 \$6,258.49	\$6,064.47 \$6,189.42	\$5,932.76	\$6,198.54 \$6,044.95
0125	M S D Shakamak Schools M S D Southwest Allen County Schools	\$4,912.59	\$4,931.94	\$5,209.14	\$5,313.08
7615	M S D Steuben County	\$5,680.64	\$5,652.10	\$5,735.63	\$5,825.53
8050	M S D Wabash County Schools	\$5,461.78	\$5,571.37	\$5,672.82	\$5,760.41
8115	M S D Warren County	\$5,521.48	\$5,608.23	\$5,674.22	\$5,742.72
5360	M S D Warren Township	\$6,192.82	\$6,397.95	\$6,342.36	\$6,480.60
5370	M S D Washington Township	\$5,871.62	\$5,950.26	\$5,982.30	\$6,095.91
5375	M S D Wayne Township	\$6,437.72	\$6,500.70	\$6,375.51	\$6,468.92
5615	Maconaquah School Corp	\$6,325.55	\$6,200.45	\$5,928.92	\$6,076.44
3995	Madison Consolidated Schools	\$5,752.37	\$5,836.50	\$5,879.72	\$5,975.58
2825	Madison-Grant United Sch Corp	\$5,661.66	\$5,675.14	\$5,765.98	\$5,874.37
8045	Manchester Community Schools	\$5,825.25	\$5,855.88	\$5,797.38	\$5,868.70
9915	Marion Academy Marion Community Schools	Ф7 00C 24	ФС 7.4C 9.C	\$6,711.50	\$6,857.50
$2865 \\ 9955$	Marion Community Schools Mays Community Academy	\$7,006.34	\$6,746.36	\$6,434.73 \$5,634.45	\$6,691.87 \$5,765.01
3640	Mays Community Academy Medora Community School Corp	\$6,424.09	\$6,315.79	\$6,197.57	\$6,358.15
4600	Merrillville Community School	\$5,917.77	\$6,009.89	\$6,022.42	\$6,130.94
4925	Michigan City Area Schools	\$6,400.26	\$6,339.23	\$6,395.40	\$6,634.19
2275	Middlebury Community Schools	\$5,317.86	\$5,276.43	\$5,404.87	\$5,444.38
6910	Milan Community Schools	\$5,553.16	\$5,570.91	\$5,680.85	\$5,777.04
3335	Mill Creek Community Sch Corp	\$5,290.26	\$5,354.41	\$5,505.70	\$5,588.77
2855	Mississinewa Community School Corp	\$5,967.57	\$6,039.24	\$6,073.71	\$6,213.05
5085	Mitchell Community Schools	\$5,720.39	\$5,869.53	\$5,911.12	\$6,013.80
6820	Monroe Central School Corp	\$5,773.39	\$5,822.28	\$5,864.37	\$5,955.41
5740	Monroe County Com Sch Corp	\$5,415.64	\$5,433.30	\$5,612.47	\$5,744.84
5900	Monroe-Gregg School District	\$5,374.51	\$5,390.64	\$5,542.34	\$5,634.78
$9590 \\ 5930$	Monument Lighthouse Charter School Mooresville Con School Corp	\$7,813.91 \$5,452.64	\$5,506.69	\$5,653.98	\$5,771.73
3135	Mt Vernon Community Sch Corp	\$5,149.72	\$5,159.46	\$5,366.84	\$5,771.73 \$5,457.47
1970	Muncie Community Schools	\$6,400.26	\$6,397.95	\$6,480.53	\$6,761.24
9730	Neighbors New Vista High School	\$5,377.15	\$6,762.14	\$6,250.34	\$6,182.97
8305	Nettle Creek School Corp	\$5,493.77	\$5,624.58	\$5,683.29	\$5,740.59
2400	New Albany-Floyd Co Con Sch	\$5,577.38	\$5,598.89	\$5,731.44	\$5,858.09
3445	New Castle Community Sch Corp	\$5,928.28	\$5,959.89	\$6,078.94	\$6,284.54
9340	New Community School	\$5,777.78	\$5,846.97	\$5,813.08	\$5,906.93
4805	New Prairie United School Corp	\$5,407.87	\$5,462.66	\$5,593.28	\$5,682.55
9930	Nexus Academy of Indianapolis	\$6,178.61	\$5,994.93	\$5,926.83	\$6,061.94
4255	Nineveh-Hensley-Jackson United	\$5,285.42	\$5,358.07	\$5,514.42	\$5,603.63
3070	Noblesville Schools	\$5,128.70	\$5,142.03	\$5,357.77	\$5,452.16
0025	North Adams Community Schools	\$5,698.91	\$5,663.57	\$5,777.84	\$5,902.32
$6375 \\ 1375$	North Central Parke Con Sch Corp North Daviess Com Schools	\$5,975.10 \$5,750.64	\$5,942.29 \$5,725.65	\$5,910.77 \$5,651.89	\$6,039.99 \$5,734.93
$\frac{1375}{2735}$	North Daviess Com Schools North Gibson School Corp	\$5,750.64 \$5,691.15	\$5,725.65 \$5,733.29	\$5,853.21	\$6,001.42
3180	North Harrison Com School Corp	\$5,585.60	\$5,573.21	\$5,709.81	\$5,834.02
7515	North Judson-San Pierre Sch Corp	\$6,307.02	\$6,178.53	\$5,907.60	\$6,048.13
4315	North Knox School Corp	\$6,287.81	\$6,193.02	\$5,875.15	\$5,975.58
5075	North Lawrence Com Schools	\$5,700.28	\$5,721.37	\$5,803.66	\$5,910.11
5620	North Miami Community Schools	\$5,915.18	\$5,861.75	\$5,610.37	\$5,691.75
5835	North Montgomery Com Sch Corp	\$5,421.58	\$5,456.70	\$5,583.16	\$5,666.98
5945	North Newton School Corp	\$5,713.85	\$5,701.60	\$5,722.02	\$5,788.01

		FY2014 Basic +			
		Complexity per	FY2015 Basic +	FY2016 Basic +	FY2017 Basic +
Corp	Corp Name	ADM	Complexity per ADM	Complexity per ADM	Complexity per ADM
6715	North Putnam Community Schools	\$5,564.59	\$5,681.92	\$5,753.07	\$5,837.56
7385	North Spencer County Sch Corp	\$5,406.86	\$5,363.55	\$5,397.54	\$5,463.13
8010	North Vermillion Com Sch Corp	\$6,037.38	\$6,015.56	\$5,783.08	\$5,858.79
3295	North West Hendricks Schools	\$5,062.00	\$5,056.71	\$5,289.03	\$5,378.55
8515	North White School Corp	\$6,471.81	\$6,325.49	\$6,021.03	\$6,008.49
2040	Northeast Dubois Co Sch Corp	\$5,256.90	\$5,321.45	\$5,397.54	\$5,436.59
7645	Northeast School Corp	\$6,099.03	\$6,082.79	\$5,885.65	\$5,983.72
8375	Northeastern Wayne Schools	\$5,422.95	\$5,526.88	\$5,629.91	\$5,707.33
$8435 \\ 0225$	Northern Wells Com Schools	\$5,278.11	\$5,286.06	\$5,446.04	\$5,520.11
7350	Northwest Allen County Schools Northwestern Con School Corp	\$4,960.11 \$5,377.26	\$4,958.09 \$5,418.62	\$5,211.93 \$5,566.41	\$5,298.22 \$5,662.38
3470	Northwestern Con School Corp	\$5,337.26 \$5,337.96	\$5,416.02 \$5,357.22	\$5,456.51	\$5,559.39
5625	Oak Hill United School Corp	\$5,477.34	\$5,499.78	\$5,633.40	\$5,761.47
9640	Options Charter Sch - Noblesville	\$5,618.04	\$5,710.82	\$5,751.68	\$5,812.79
9325	Options Charter School - Carmel	\$5,425.70	\$5,596.14	\$5,659.92	\$5,715.11
7495	Oregon-Davis School Corp	\$6,052.60	\$5,954.06	\$5,895.42	\$6,051.32
6145	Orleans Community Schools	\$5,798.77	\$5,869.06	\$5,846.93	\$5,918.60
9720	Padua Academy	\$7,740.15	\$7,633.61	φο,ο 10.00	ψο,σ10.00
6155	Paoli Community School Corp	\$6,101.29	\$6,076.92	\$5,995.21	\$6,167.04
9680	Paramount School of Excellence Inc	\$7,127.64	\$6,977.74	\$6,872.34	\$7,108.77
7175	Penn-Harris-Madison Sch Corp	\$5,215.06	\$5,215.42	\$5,410.10	\$5,502.06
6325	Perry Central Com Schools Corp	\$5,749.69	\$5,757.54	\$5,594.67	\$5,633.36
5635	Peru Community Schools	\$5,956.61	\$6,118.14	\$6,138.61	\$6,283.47
9925	Phalen Ldrshp Acad - IN Inc	\$7,313.86	\$6,986.82	\$6,693.71	\$6,950.93
6445	Pike County School Corp	\$5,513.87	\$5,620.91	\$5,724.11	\$5,826.24
0775	Pioneer Regional School Corp	\$5,474.58	\$5,549.35	\$5,629.21	\$5,688.92
3330	Plainfield Community Sch Corp	\$5,239.73	\$5,282.39	\$5,456.51	\$5,544.53
5485	Plymouth Community School Corp	\$5,842.38	\$5,894.30	\$5,842.04	\$5,854.55
6550	Portage Township Schools	\$5,844.66	\$5,825.03	\$5,882.51	\$5,990.09
6520	Porter Township School Corp	\$5,084.84	\$5,081.02	\$5,294.97	\$5,372.18
4515	Prairie Heights Com Sch Corp	\$6,015.27	\$5,854.84	\$5,644.21	\$5,710.51
6825	Randolph Central School Corp	\$5,841.91	\$5,903.90	\$5,948.80	\$6,064.41
6835	Randolph Eastern School Corp	\$6,364.63	\$6,360.17	\$6,086.27	\$6,178.72
6805	Randolph Southern School Corp	\$5,969.42	\$5,869.01	\$5,839.60	\$6,014.16
9690	Renaissance Academy Charter Rensselaer Central School Corp	\$5,583.92	\$5,332.75	\$5,405.57	\$5,572.84
$3815 \\ 5705$	Richland-Bean Blossom C S C	\$5,608.90 \$5,394.62	\$5,682.38 \$5,420.92	\$5,775.75 \$5,603.74	\$5,883.57 \$5,736.34
8385	Richmond Community Schools	\$6,441.38	\$6,429.14	\$6,399.23	\$6,572.61
6080	Rising Sun-Ohio Co Com	\$5,613.29	\$5,577.69	\$5,587.00	\$5,682.20
4590	River Forest Community Sch Corp	\$6,760.85	\$6,606.67	\$6,422.61	\$6,602.69
2645	Rochester Community Sch Corp	\$5,748.26	\$5,794.76	\$5,839.60	\$5,926.04
9875	Rock Creek Community Academy	\$5,189.47	\$5,129.75	\$5,325.67	\$5,463.13
1180	Rossville Con School District	\$5,148.81	\$5,164.50	\$5,370.68	\$5,461.01
9465	Rural Community Schools Inc	\$6,007.31	\$5,947.05	\$6,041.62	\$6,219.06
6995	Rush County Schools	\$5,660.99	\$5,670.45	\$5,776.45	\$5,894.18
8205	Salem Community Schools	\$5,743.69	\$5,790.17	\$5,871.00	\$5,993.63
4670	School City of East Chicago	\$7,668.32	\$7,526.70	\$7,089.71	\$7,280.06
4710	School City of Hammond	\$6,789.53	\$6,905.27	\$6,651.84	\$6,717.00
4730	School City of Hobart	\$5,568.70	\$5,632.38	\$5,717.48	\$5,803.59
7200	School City of Mishawaka	\$6,042.96	\$6,036.95	\$6,076.85	\$6,221.19
4720	School Town of Highland	\$5,374.51	\$5,409.45	\$5,558.04	\$5,652.47
4740	School Town of Munster	\$4,988.43	\$5,013.13	\$5,251.00	\$5,335.02
5400	School Town of Speedway	\$6,115.77	\$6,111.59	\$5,984.04	\$6,108.65
7230	Scott County School District 1	\$6,536.65	\$6,602.94	\$6,267.70	\$6,344.70
7255	Scott County School District 2	\$5,723.13	\$5,897.96	\$5,921.24	\$6,012.39
9485	SE Neighborhood Sch of Excellence	\$7,338.73	\$7,202.51	\$6,928.86	\$7,050.02
9985	Seven Oaks Classical School	- e= 000 4=	- ⊕⊭ 0.40.49	ф г о г о 40	\$5,681.49
3675	Seymour Community Schools	\$5,820.45	\$5,848.43	\$5,859.49	\$5,925.33

		FY2014 Basic +			
		Complexity per	FY2015 Basic +	FY2016 Basic +	FY2017 Basic +
Corp	Corp Name	ADM	Complexity per ADM	Complexity per ADM	Complexity per ADM
7285	Shelby Eastern Schools	\$5,754.85	\$5,680.62	\$5,605.49	\$5,751.56
7365	Shelbyville Central Schools	\$5,829.13	\$5,844.76	\$5,896.82	\$6,003.54
3435	Shenandoah School Corporation	\$5,467.27	\$5,487.43	\$5,663.40	\$5,806.06
3055	Sheridan Community Schools	\$5,498.65	\$5,424.22	\$5,566.41	\$5,660.26
5520	Shoals Community School Corp	\$6,452.58	\$6,447.84	\$6,041.20	\$6,119.26
9315	Signature School Inc	\$6,219.53	\$6,175.71	\$6,017.89	\$6,178.72
9760	Smith Academy for Excellence	\$6,769.44	\$6,705.29	\$6,557.98	\$6,681.26
8625	Smith-Green Community Schools	\$5,395.80	\$5,360.30	\$5,411.85	\$5,487.20
$0035 \\ 7205$	South Adams Schools South Bend Community Sch Corp	\$5,738.13	\$5,765.93	\$5,717.14 \$6,343.06	\$5,761.12 \$6,518.46
4940	South Central Com School Corp	\$6,383.81 \$5,184.44	\$6,351.16 \$5,237.90	\$5,435.22	\$5,535.68
1600	South Central Com School Corp	\$5,591.54	\$5,620.45	\$5,791.45	\$5,963.19
2765	South Gibson School Corp	\$5,167.54	\$5,164.96	\$5,384.98	\$5,489.68
3190	South Harrison Com Schools	\$5,665.10	\$5,633.75	\$5,748.54	\$5,865.52
3415	South Henry School Corp	\$5,643.17	\$5,675.50	\$5,770.17	\$5,877.20
4325	South Knox School Corp	\$5,139.21	\$5,288.35	\$5,451.62	\$5,529.67
5255	South Madison Com Sch Corp	\$5,247.04	\$5,370.46	\$5,525.24	\$5,616.02
5845	South Montgomery Com Sch Corp	\$5,469.09	\$5,481.92	\$5,636.54	\$5,755.81
5995	South Newton School Corp	\$6,139.84	\$6,194.61	\$5,990.32	\$6,060.52
6705	South Putnam Community Schools	\$5,612.09	\$5,678.18	\$5,708.41	\$5,757.22
6865	South Ripley Com Sch Corp	\$5,921.96	\$5,891.24	\$5,856.70	\$5,977.00
7445	South Spencer County Sch Corp	\$5,603.88	\$5,643.84	\$5,752.72	\$5,866.58
8020	South Vermillion Com Sch Corp	\$5,713.99	\$5,741.09	\$5,851.81	\$5,992.57
2100	Southeast Dubois Co Sch Corp	\$5,151.04	\$5,195.43	\$5,309.62	\$5,332.54
2455	Southeast Fountain School Corp	\$5,637.23	\$5,701.18	\$5,835.06	\$5,989.74
0815	Southeastern School Corp	\$5,597.77	\$5,512.59	\$5,577.92	\$5,731.74
3115	Southern Hancock Co Com Sch Corp	\$4,980.21	\$5,026.43	\$5,287.29	\$5,398.72
8425	Southern Wells Com Schools	\$5,321.00	\$5,347.65	\$5,530.47	\$5,652.47
2110	Southwest Dubois Co Sch Corp	\$5,593.37	\$5,697.05	\$5,676.31	\$5,670.17
6260	Southwest Parke Com Sch Corp	\$6,322.08	\$6,223.72	\$6,044.75	\$6,211.63
7715	Southwest School Corp	\$6,039.98	\$6,096.02	\$5,866.81	\$5,953.29
7360	Southwestern Con Sch Shelby Co	\$5,625.47	\$5,553.00	\$5,590.83	\$5,692.46
4000	Southwestern-Jefferson Co Con	\$6,276.33	\$6,327.43	\$5,979.16	\$6,070.43
6195	Spencer-Owen Community Schools	\$5,813.41	\$5,821.21	\$5,897.52	\$6,044.95
$6160 \\ 9980$	Springs Valley Com School Corp Steel City Academy/Global Leadership Acad	\$5,830.80	\$5,754.30	\$5,827.74	\$5,969.56
9960	Success Academy Primary School	-	-	\$6,817.91	\$7,113.72 \$6,965.44
1560	Sunman-Dearborn Com Sch Corp	\$5,126.87	\$5,145.70	\$5,347.30	\$5,428.45
7775	Switzerland County School Corp	\$6,178.32	\$6,061.05	\$5,913.57	\$6,037.51
3460	Taylor Community School Corp	\$6,011.69	\$5,995.97	\$5,958.57	\$6,142.98
6350	Tell City-Troy Twp School Corp	\$5,834.70	\$5,797.02	\$5,784.82	\$5,917.90
9460	Thea Bowman Leadership Academy	\$6,988.95	\$7,017.65	\$6,580.75	\$6,776.81
9740	Thurgood Marshall Leadership Academy	\$7,519.66	\$7,348.38	\$7,105.42	\$7,295.97
9350	Timothy L Johnson Academy	\$7,558.04	\$7,493.32	\$7,314.05	\$7,607.41
9940	Tindley Collegiate Academy	\$6,448.23	\$6,196.00	\$6,098.83	\$6,229.33
9425	Tindley Genesis Academy			\$6,960.61	\$7,110.18
9745	Tindley Preparatory Academy	\$6,393.14	\$6,361.26	\$6,116.64	\$6,253.04
9945	Tindley Renaissance Academy	\$6,612.66	\$6,492.33	\$6,295.96	\$6,434.59
9430	Tindley Summit Academy		\$6,335.13	\$6,390.86	\$6,738.24
7865	Tippecanoe School Corp	\$5,409.70	\$5,429.63	\$5,560.13	\$5,641.15
4445	Tippecanoe Valley School Corp	\$5,860.66	\$5,923.65	\$5,874.49	\$5,897.72
7945	Tipton Community School Corp	\$5,380.45	\$5,496.60	\$5,644.91	\$5,761.47
7935	Tri-Central Community Schools	\$5,695.14	\$5,693.00	\$5,629.91	\$5,702.02
8535	Tri-County School Corp	\$6,048.75	\$5,908.52	\$5,631.95	\$5,697.77
4645	Tri-Creek School Corp	\$5,136.93	\$5,152.12	\$5,380.45	\$5,490.74
5495 4015	Triton School Corporation	\$5,548.59 \$5,702.46	\$5,529.17	\$5,634.10 \$5,597.24	\$5,714.40
$4915 \\ 8565$	Tri-Township Cons School Corp Twin Lakes School Corp	\$5,703.46 \$5,694.34	\$5,742.48 \$5,717.70	\$5,587.34 \$5,736.32	\$5,669.81 \$5,776.34
0000	1 will Lakes behoof Corp	ψυ,004.04	φυ, επε. τυ	φυ, 100.02	φυ, 110.34

		FY2014 Basic +			
		Complexity per	FY2015 Basic +	FY2016 Basic +	FY2017 Basic +
Corp	Corp Name	ADM	Complexity per ADM	Complexity per ADM	Complexity per ADM
7950	Union Co-Clg Corner Joint Sch Dist	\$5,607.99	\$5,714.48	\$5,757.61	\$5,821.99
6795	Union School Corporation	\$6,270.68	\$6,134.07	\$5,968.69	\$6,175.53
6530	Union Township School Corp	\$5,039.15	\$5,075.97	\$5,340.67	\$5,469.15
7215	Union-North United School Corp	\$5,639.06	\$5,713.57	\$5,762.14	\$5,831.54
9480	University Heights Preparatory Acd	\$7,294.87	\$7,130.03		
6560	Valparaiso Community Schools	\$5,206.83	\$5,292.94	\$5,483.37	\$5,590.89
9360	Veritas Academy	\$6,274.15	\$6,355.75	\$6,371.67	\$6,572.96
8030	Vigo County School Corp	\$5,822.28	\$5,837.42	\$5,978.81	\$6,175.89
4335	Vincennes Community Sch Corp	\$5,958.43	\$5,991.54	\$6,061.15	\$6,224.02
9935	Vision Academy		\$7,380.55	\$6,939.68	\$7,143.45
8060	Wabash City Schools	\$6,516.18	\$6,375.39	\$5,983.35	\$6,055.92
2285	Wa-Nee Community Schools	\$5,449.90	\$5,399.36	\$5,479.19	\$5,500.29
8130	Warrick County School Corp	\$5,284.96	\$5,301.20	\$5,467.67	\$5,552.67
4415	Warsaw Community Schools	\$5,706.68	\$5,732.37	\$5,736.67	\$5,765.72
1405	Washington Com Schools	\$5,957.52	\$6,123.19	\$6,079.99	\$6,160.67
4345	Wawasee Community School Corp	\$5,656.88	\$5,614.95	\$5,666.89	\$5,714.40
1885	Wes-Del Community Schools	\$5,557.02	\$5,663.57	\$5,767.38	\$5,881.09
6630	West Central School Corp	\$6,153.17	\$6,017.66	\$5,829.13	\$5,904.45
0940	West Clark Community Schools	\$5,381.37	\$5,386.06	\$5,502.91	\$5,558.33
7875	West Lafayette Com School Corp	\$5,309.75	\$5,202.95	\$5,201.11	\$5,318.74
6065	West Noble School Corporation	\$6,229.37	\$6,152.54	\$6,106.51	\$6,100.86
8220	West Washington School Corp	\$6,404.28	\$6,269.00	\$5,954.95	\$6,060.52
0615	Western Boone Co Com Sch Dist	\$5,400.56	\$5,475.96	\$5,554.20	\$5,593.37
3490	Western School Corp	\$5,262.57	\$5,275.05	\$5,495.93	\$5,630.53
8355	Western Wayne Schools	\$5,895.57	\$5,952.50	\$5,877.28	\$5,936.30
3030	Westfield-Washington Schools	\$4,963.76	\$4,961.76	\$5,217.16	\$5,306.36
4525	Westview School Corporation	\$5,566.41	\$5,386.51	\$5,542.69	\$5,580.98
2980	White River Valley Sch Dist	\$6,274.86	\$6,216.01	\$5,916.28	\$6,032.91
4760	Whiting School City	\$6,734.91	\$6,551.75	\$6,140.96	\$6,179.43
4455	Whitko Community School Corp	\$5,576.01	\$5,613.11	\$5,673.17	\$5,728.91
8665	Whitley Co Cons Schools	\$5,429.38	\$5,418.82	\$5,513.03	\$5,607.53
9845	Xavier School of Excellence	\$6,152.62	\$6,542.90	\$6,561.82	\$6,814.32
1910	Yorktown Community Schools	\$5,248.41	\$5,328.72	\$5,543.73	\$5,685.74
0630	Zionsville Community Schools	\$5,044.27	\$4,960.82	\$5,045.85	\$5,152.76